Lecture 4 Conditional Statements Dr. Mohammad Ahmad

Control of Flow

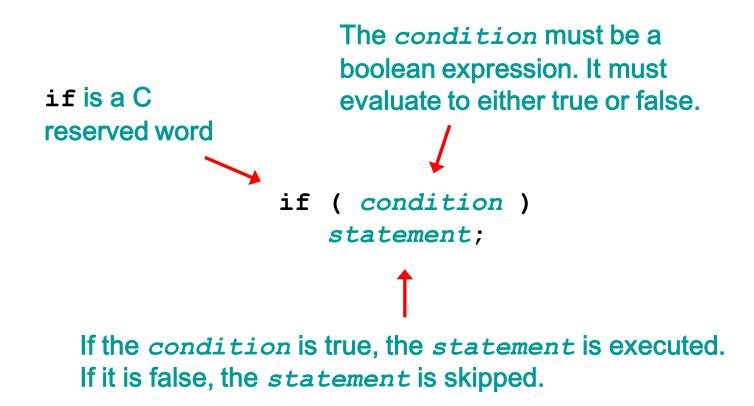
- Unless specified otherwise, the order of statement execution through a function is linear: one statement after another in sequence
- Some programming statements allow us to:
 - decide whether or not to execute a particular statement
 - execute a statement over and over, repetitively
- These decisions are based on boolean expressions (or conditions) that evaluate to true or false
- The order of statement execution is called the flow of control

Conditional Statements

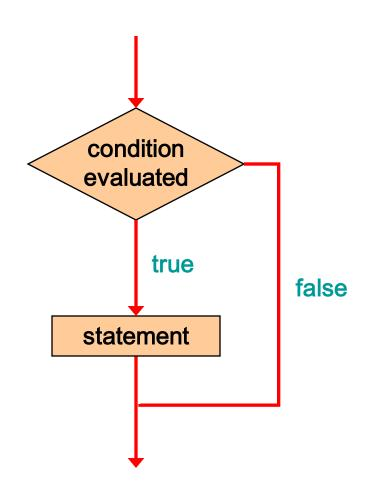
- A conditional statement lets us choose which statement will be executed next
- Therefore they are sometimes called selection statements
- Conditional statements give us the power to make basic decisions
- The C conditional statements are the:
 - if statement
 - if-else statement
 - switch statement

The if Statement

The if statement has the following syntax:



Logic of an if statement



Relational Operators

A condition often uses one of C's equality operators or relational operators

```
equal to
!= not equal to
less than

greater than

less than or equal to

greater than or equal to
```

 Note the difference between the equality operator (==) and the assignment operator (=)

The if Statement

An example of an if statement:

```
if (sum > MAX)
    delta = sum - MAX;
printf ("The sum is %d\n", sum);
```

- First the condition is evaluated -- the value of sum is either greater than the value of MAX, or it is not
- If the condition is true, the assignment statement is executed -- if it isn't, it is skipped.
- Either way, the call to printf is executed next

Example: Age.c

 Write a C program that asks for your age and checks if you are older than 21 years.

Indentation

- The statement controlled by the if statement is indented to indicate that relationship
- The use of a consistent indentation style makes a program easier to read and understand
- Although it makes no difference to the compiler, proper indentation is crucial

"Always code as if the person who ends up maintaining your code will be a violent psychopath who knows where you live."

-- Martin Golding

The if Statement

What do the following statements do?

```
if (top >= MAXIMUM)
top = 0;
```

Sets top to zero if the current value of top is greater than or equal to the value of MAXIMUM

```
if (total != stock + warehouse)
  inventoryError = -1;
```

Sets a flag to true if the value of total is not equal to the sum of stock and warehouse

 The precedence of the arithmetic operators is higher than the precedence of the equality and relational operators

Short-Circuited Operators

- The processing of logical AND and logical OR is "short-circuited"
- If the left operand is sufficient to determine the result, the right operand is not evaluated

```
if (count != 0 && total/count > MAX)
    printf ("Testing...");
```

- This type of processing must be used carefully
- The outcome may be compiler dependent!!!

The if-else Statement

 An else clause can be added to an if statement to make an if-else statement

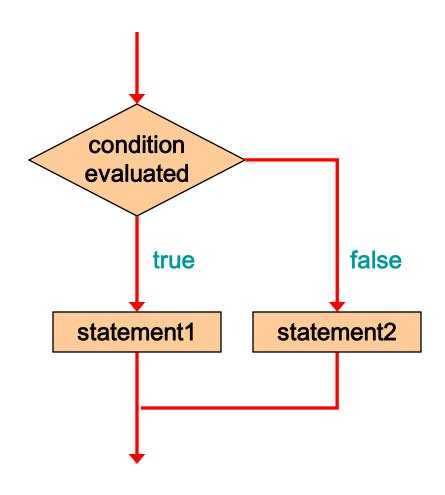
```
if ( condition )
    statement1;
else
    statement2;
```

- If the condition is true, statement1 is executed;
 if the condition is false, statement2 is executed
- One or the other will be executed, but not both

if statement analogy (Y-intersection)



Logic of an if-else statement



Example: Wages.c

- Write a C program that calculates weekly wages for hourly employees.
- Regular hours 0-40 are paid at \$10/hours.
- Overtime (> 40 hours per week) is paid at 150%

Block Statements

- Several statements can be grouped together into a block statement delimited by braces
- A block statement can be used wherever a statement is called for in the C syntax rules

```
if (total > MAX)
{
    printf ("Error!!\n");
    errorCount++;
}
```

Block Statements

 In an if-else statement, the if portion, or the else portion, or both, could be block statements

```
if (total > MAX)
{
    printf("Error!!");
    errorCount++;
}
else
{
    printf ("Total: %d", total);
    current = total*2;
}
```

Warnings

- if (x=10) is always true use if (x==10)
- if (0<=x<=4) is always true use if (0<=x && x<=4)

The Conditional Operator

- C has a conditional operator that uses a boolean condition to determine which of two expressions is evaluated
- Its syntax is:

```
condition ? expression1 : expression2
```

- If the condition is true, expression1 is evaluated; if it is false, expression2 is evaluated
- The value of the entire conditional operator is the value of the selected expression

The Conditional Operator

- The conditional operator is similar to an if-else statement, except that it is an expression that returns a value
- For example:

```
larger = ((num1 > num2) ? num1 : num2);
```

- If num1 is greater than num2, then num1 is assigned to larger; otherwise, num2 is assigned to larger
- The conditional operator is ternary because it requires three operands

Nested if Statements

- The statement executed as a result of an if statement or else clause could be another if statement
- These are called nested if statements
- An else clause is matched to the last unmatched if (no matter what the indentation implies)
- Braces can be used to specify the if statement to which an else clause belongs

switch statement

- The switch statement provides another way to decide which statement to execute next
- The switch statement evaluates an expression, then attempts to match the result to one of several possible cases
- Each case contains a value and a list of statements
- The flow of control transfers to statement associated with the first case value that matches

- Often a break statement is used as the last statement in each case's statement list
- A break statement causes control to transfer to the end of the switch statement
- If a break statement is not used, the flow of control will continue into the next case
- Sometimes this may be appropriate, but often we want to execute only the statements associated with one case

An example of a switch statement:

```
switch (option)
   case 'A':
      aCount++;
      break;
   case 'B':
      bCount++;
      break;
   case 'C':
      cCount++;
      break;
   default:
      otherCount++;
      break;
```

- A switch statement can have an optional default case
- The default case has no associated value and simply uses the reserved word default
- If the default case is present, control will transfer to it if no other case value matches
- If there is no default case, and no other value matches, control falls through to the statement after the switch

- The expression of a switch statement must result in an integral type, meaning an integer (byte, short, int,) or a char
- It cannot be a floating point value (float or double)
- The implicit test condition in a switch statement is equality
- You cannot perform relational checks with a switch statement

The general syntax of a switch statement is:

```
switch
             switch ( expression )
  and
 case
                case value1:
                    statement-list1
  are
reserved
                case value2:
 words
                    statement-list2
                case value3 :
                                        If expression
                    statement-list3
                                        matches value2,
                case
                                        control jumps
                                        to here
```