

# Lecture 1

# Chapter **1**

# **Education and Student Life**

# Connecting to the topic

- 1. These college students live together in a dormitory. What do you see in the photo?
- 2. What is good about living like this? What is the bad?
- 3. How and where do university students you know live?

## Part 1 Conversation: On a College Campus

# Before You Listen

In the fallowing conversation, an international student meets an American teacher on a college campus.

# Culture Note

# Colleges and Universities in the U.S.

In the United States, the words college and university both mean a four-year school after high school that gives academic degrees. However, a college can also be a two-year school where students take basic courses. Many two-year schools are public community colleges: they give associate degrees.



# 1 Prelistening Questions Discuss these questions in small groups.

- 1. Look at the picture. Describe what's happening. What are the women probably talking about?
- 2. What questions do you usually ask a person you are meeting for the first time?
- **3.** When you are talking with people, how do you show that you are interested in what they are saying? For example, what do you say? What body language do you use?
- 4. What are some ways of asking for directions in English? previewing Vocabulary Sentences

2 Previewing Vocabulary Listen to the underlined words and phrases from the conversation. Then use the context to match them with their definitions.

#### Sentences

- 1. \_\_\_\_\_ I'm going to sign up for an exercise class at the a. to succeed gym.
- She's planning to major in art at the University of c. to focus or specialize in a 2. Washington.
- **3.** I don't like classical music, but I am really into jazz. **d.** to register or to join
- **4.** \_\_\_\_\_ You have to get a good education if you want to **e.** a profession or a job get ahead in life.
- **5.** She has a successful career as a fashion designer.

## Definitions

- **b.** to like or to love (slang1)
- particular subject at a university



1

# Listen 3 Comprehension Questions Listen to the conversation. You don't need to understand all the words. Just listen for the answers to these questions. After you listen, discuss your answers with a partner. **1.** Where are the women going? Why? 2. Who is Nancy? What does she do? **3.** Who is Mari? Where is she from? 4. How did Mari learn to speak English? 5. Why does Mari need to take an English course? 6. What does Mari want to major in? stress In spoken English, important words that carry information, such as nouns, verbs, and adjectives, are usually stressed. This means they are higher louder spoken more clearly than other (unstressed) words. Stress is an important part of correct pronunciation. Listen to this example: 1 1 Good **luck** on the **placement** exam. In this example, the words luck and placement are stressed. 4 Listening for Stressed Words Listen to the conversation again. Some of the stressed words are missing. During each pause, repeat the phrase or sentence. Then fill in the missing stressed words. Mari: me. Could you me where Kimbell Hall is? Nancy: Oh, you mean \_\_\_\_\_ Hall? Mari: Oh yeah, Nancy: Do you see that \_\_\_\_\_ building over there? Mari: Uh, b hind the ? Nancy: Yeah, that's it. Come on, \_\_\_\_\_\_ going there too. Are you here for the English test? Mari: Yes, I \_\_\_\_\_\_. How about \_\_\_\_\_ Nancy: Actually, I'm one of the \_\_\_\_\_\_ teachers here. Mari: Oh really? Maybe I'll be in your \_\_\_\_\_\_ Nancy: It's \_\_\_\_\_\_. What's your \_\_\_\_\_? Mari: Manko Honda, but people call me Man. And you? Nancy: Am Nanncy Anderson. So, where are you ? Mari: Japan. Nancy: Ana, Ann, un, how long have you here? Mari: Just \_\_\_\_\_\_. Nancy: Really? But your English sounds \_\_\_\_\_! Mari: Thanks. That's because my \_\_\_\_\_\_ used to come here every summer to visit my

grandmother when I was \_\_\_\_\_\_ I can \_\_\_\_\_ pretty well.
Nancy: Mmm-hmmm.

Mari: But now I want to go to \_\_\_\_\_\_ here, so I need to improve my skills, especially

Yeał	ı, so, uh, that's why I si	gned up for this	program.
Nancy: I see. Uh, what	do you want to	in?	
Mari: International	My fath	ner has an	-export company, and
he does a	of business here	in the States.	
Nancy: Oh, I see.			
Mari: And I	want to	take	classes, because I'm
into	art.		
		teresting combination. But	you
study those things in			
Mari: Well, sure, but	you have to speak go	od thes	e days to get ahead in
It's _	for r	my career if I go to college _	
Nancy: Well, here's Car	npbell Hall. Good	on the	exam. It was
nice	you, Mari.		
Mari: Thanks. You too.			
Nancy: See you later.			
Mari: Bye-bye.			
Check your answers using	the listening script in the	book page 263. Then read the c	onversation with a partner.
Pronounce stressed words	louder, higher, and more c	learly than unstressed words.	
• <u>Reductions</u>			
In spoken English, word	is that are not stressed	d are often shortened, or re	duced. For example, we

write: "Could you tell me where Campbell Hall is?" But we say, "cudja tell me where Campbell Hall is?" Listen to the difference:

Unreduced Pronunciation	<b>Reduced Pronunciation</b>
could vou	cudia

Reduced forms are a natural part of spoken English. They are not slang. However, reduced forms are not acceptable spellings in written English .

**5** Comparing Unreduced and Reduced Pronunciation The following sentences are from the conversation. Listen for the difference between unreduced a reduced pronunciation. Repeat both forms after the speaker.

Unreduced Pronunciation	Reduced Pronunciation
1. Could you tell me where Kimbell Hall is?	Cudja tell me where Kimbell Hall is?
2. Oh, you mean Campbell Hall?	Oh, <u>y'mean C</u> ampbell Hall?
<b>3.</b> How about you?	How <u>boutchu</u> ?
4. What's your name?	<u>Whatcher</u> name?
5. My family used to come here every summer.	My family <u>yoosta</u> come here eve summer.
6. I want to go to college here.	l <u>wanna</u> go <u>ta</u> college here.
7. What do you want to major in?	<u>Whaddaya wanna</u> major in?
8. You have to speak good English these days to	You <u>hafta speak good</u> English these days <u>ta</u>
get ahead in business.	get ahead in business.



6 Listening for Reductions I and a school office assistant unreduced forms of the missir	Listen to the following conversation between an international student . You'll hear the reduced pronunciation of some words. Write the ng words in the blanks .
	be a student at this school .
B: Oh yeah, I remember you. I	How are you?
A: Fine, thanks .	
B: Can I help you with someth	ing ?
A: Yes, I	get an application for the TOEFL <sup>®</sup> test .
В:	the international TOEFL <sup>®</sup> iBT? Let's see. They
	be here on this shelf. It looks like they're all gone. I'm
sorry, you'll	wait until they come in next week.
A:	sending me one when they come in ?
<b>B</b> : No problem	name and address ?

Check your answers in the listening script in the book page 263. Then read the conversation with a partner. Try to use reduced forms.

# ✤ <u>After You Listen</u>

7 **Reviewing vocabulary** Discuss your answers to the following questions with a partner. Use the underlined vocabulary in your answers.

- **1.** If you are a college or university student, what is your major, or what subject do you plan to major in?
- 2. If you are working, what is your <u>career</u>, or what career would you like to have in the future?
- **3.** Is it important for you to know English if you want to <u>get ahead</u> in your career? Why or why not?
- 4. Are you into art, like Mari? What else are you into?
- **5.** Why did you sign up for this English course? Are you going to <u>sign up</u> for another English course after this one?

## Using Language Functions

## SHOWING INTEREST

English speakers show that they are interested and paying attention by

- making eye contact,
- nodding their heads, and
- using specific words and expressions for showing interest. For example:

-	•
Really?	Oh?
Yeah?	Oh yeah?
l see.	Mmmm-hmm.
And?	Oh no!

8 Showing Interest Work in small groups. Take turns telling each other stories about important events in your lives. As each student speaks, show interest in different ways. You can use the sample topics below or choose your own topics.

- my favorite vacation
- a serious accident
- the best meal I have ever eaten
- The day I met my husband/wife/best friend
- my first day of high school/college/work

# Lecture 2

## Part 2 Lecture: Undergraduate Courses in North America

#### Before You Listen

Mari goes to an orientation meeting given by the academic advisor in her English language program. At the meeting, the advisor gives some information about typical undergraduate courses in the United States and Canada.

#### ✤ <u>Culture Note</u>

Degrees in Most North American universities

- B.A. or B.S. (Bachelor of Arts/Science): after four years of study
- M.A. or M.S. (Master of Arts/Science): after two additional years
- Ph.D. (Doctor of Philosophy): after two or more additional years

Students who are studying for a B.A. or B.S. are called undergraduates, or "undergrads." Those studying for an M.A. or a Ph.D. are called graduate, or "grad," students.

**Prellstening Quiz** How much do you know about typical university courses in the United States and Canada? Take this short quiz and find out. Write T if you think a statement is true and F if you think it is false. Then discuss your responses with your classmates. When you listen to the lecture, you will learn the correct answers.

- **1.** \_\_\_\_\_\_ Some undergraduate lecture classes may have 300 students in them.
- **2.** \_\_\_\_\_ Courses at American and Canadian universities are taught only by professors.
- **3.** \_\_\_\_\_ The information in lectures is the same as the information in textbooks, so attending lectures is usually not necessary.
- 4. \_\_\_\_\_ Your homework will always be read and corrected by your professor.
- 5. \_\_\_\_\_ A discussion section is a class where students meet informally to help each other with their coursework.
- 6. \_\_\_\_\_ The ability to write well is not very important for undergraduates.
- 7. \_\_\_\_\_ Only graduate students are required to do research.
- **8.** \_\_\_\_\_ If you cheat and you are caught, you might have to leave the university.

2 Previewing Vocabulary Listen to the following words and phrases from the lecture. Check ( $\mathbf{V}$ ) the ones you think you know. Discuss their meanings with a partner. Check the other words and phrases later as you learn them.

5

#### Nouns

- $\circ \, \text{cheating}$
- $\circ$  discussion section
- $\circ$  experiment
- $\circ$  laboratory ("lab")
- $\circ$  lecture
- $\circ$  midterm exam

- o plagiarism
- o quiz
- o requirement
- teaching assistant
- $\circ$  term paper

#### Verbs

- $\circ$  attend
- o fail a course
- $\circ \quad \text{get kicked out} \\$
- o take notes

onal years An academic advisor nal years dergraduates, or "undergrads." Th students.



# ✤ Listen

3 Note-Taking Pretest Listen to the first half of the lecture and take notes in any way you can. Don't worry about doing it the "right" way this first time. Just do your best. Use your own paper. using your notes, choose the best answers to the questions below:

# 1. Which two topics will the speaker talk about?

- A. types of courses
- **B.** course requirements
- **C.** academic advising
- **D.** student government

# 2. Which of the following is NOT a type of university course?

- A. lecture
- B. advising
- C. lab
- **D.** discussion section

# 3. Which two statements are true?

- A. American students use their lecture notes to study for exams.
- B. In undergraduate courses, the professors meet privately with every student.
- C. Discussion sections can have 300 students.

**D.** The place where science majors do experiments is called a lab.

# Work with one or more classmates and discuss your note-taking experience.

- Were you able to listen to the lecture and take notes at the same time? If not, do you know why not?
- 2. Did you try to organize your notes in any way? For example, did you separate the main ideas from the details?
- 3. Did you write complete sentences? Why or why not?
- 4. Look at a classmate's notes. How are they similar to yours? Different?

# ✤ <u>Strategy</u>

# USING THE INTRODUCTION TO PREDICT LECTURE CONTENT

Like a composition, a lecture usually has three parts: the introduction, the body, and the conclusion. You should listen very carefully to the introduction because it will usually have two important pieces of information:

- **1.** the topic of the lecture
- 2. a brief summary or list of the main ideas the speaker will talk about

**Note:** Lecturers often start their lectures with announcements, a review of the last lecture, or a story. It is usually not necessary to take notes on these things.

4 **Taking Notes on the Introduction** Listen to the lecture introduction again and fill in the blanks. *Topic of the lecture:* 

Main ideas that the speaker will discuss: \_

# ◆ <u>Strategy</u> Three Keys to writing Effective lecture Notes

**Indentation** *Indent means* "move your text to the right." Indent to show the relationship between main ideas and specific details. Write main ideas next to the left margin. Indent about one-half inch (about 1.5 cm) as information becomes more specific. Most of the time your notes will have three or four levels of indentation.

# Example

Main Idea

Detail

More Specific Detail

**Key Words** When you take notes, do not write every word. Taking notes is not like writing a dictation. Write only the most important, or "key," words. Key words are usually nouns, verbs. adjectives, and adverbs.

**Abbreviations and symbols** You can save time if you abbreviate (shorten) words and use symbols as much as possible. For example, write t instead of "increase," or "go up." Look at the list of common abbreviations and symbols in the appendix in the book page 262. You can also create your own abbreviations and symbols as you take notes.

5 Identifying the Three Keys to Taking Effective lecture Notes Following are sample notes for the first part of the lecture. Look at the notes as you listen again. Notice how the writer used indentation, key words, abbreviations, and symbols.

Sept. 20, 2008

*Topic: University System in Us. & Canada 3 Types of Univ. Courses (undergrad)* 

1. Lecture course: Prof talks. Sts. take notes.

- a. Important to take notes because
  - info in lec.  $\neq$  info in books
  - exam q's based on lecs.

b. Sts. listen to lecs. 4-6 hrs/wk. per course

- c. Lecs. in large rooms  $cuz \ class \ size = 200 + students$
- 2. Discussion section
  - a. smaller. 20-30 sts.
  - b. meets 2-3 hrs/wk.
  - c. ask q's go over HW
  - d. taught by TA (not prof)
- **3.** Lab
  - a. for science majors
  - b. do experiments

**6** Indenting Following are notes for the second part of the lecture. However, the information is not indented correctly. Listen and rewrite the notes to show the relationship between main ideas and details. Use your own paper.

# Course Requirements

tests or exams midterm (in the middle of the course) final (a big exam at the end of the course) quizzes (small tests from time to time) term paper = a large writing project steps choose a topic do research in the library or on the Internet use notes to write the paper in your own words 5-25 pgs. long plagiarism plag. = cheating def.: copying punishment fail a course get kicked out of univ.

# ✤ After Listen

7 **Reviewing vocabulary** Work in small groups. Look back at the vocabulary list in Activity 2 on page 5. Quiz each other on the terms and their meanings.

✤ <u>Strategy</u> Graphic Organizer: Venn Diagram

A Venn diagram can help you compare two topics. With a Venn diagram, you can see how the topics are different and how they are similar.

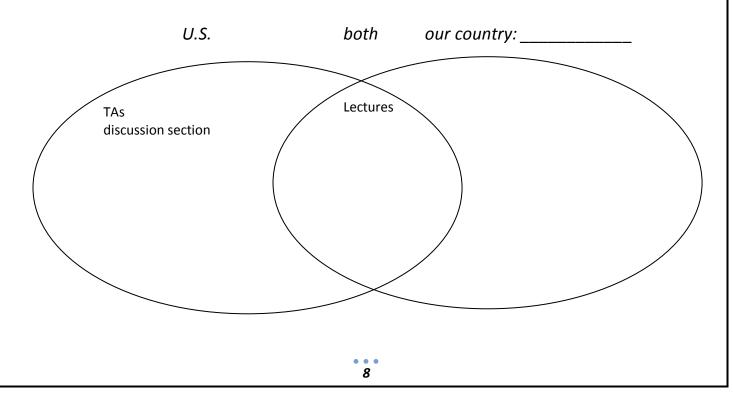
**B** Discussing the Lecture Compare the U.S. university system with systems in other countries that you know about. Take notes in the following Venn diagram.

# Topics to discuss:

- types of university courses
- who teaches university courses
- class sizes
- course requirements for different majors
- types of exams
- punishment for plagiarism

# Example

At universities in Italy, all the classes are lectures. We don't have discussion sections like they do in the u.s. and we don't have TAs ....



# ✤ On the Spot!

9 What Would You Do? Read the situation. Then discuss the questions below in small group Situation

Last year you took a U.S history course. One of the course requirements was a ten-pae term paper. You worked hard on your paper and received an A.

This year a close friend of yours is taking the same class Your friend is a good student, but recently he mother has been sack, and she has been busy taking care of a younger brother and sister.

Your friend comes to you and asks to copy your research paper from last year.

She is sure the professor will not remember you paper because there are always so many students in the class

- 1. Would you allow your friend to copy your paper in this situation? Why or why not?
- 2. Would your decision be different if your friend's mother were not sick?
- 3. Would your decision be different if you thought your friend might get caught?
- 4. Has a friend ever asked to cope from you? What did you do?
- 5. Have you ever asked a friend if you could copy a paper? Why ? How did you feel about it?
- **6.** If a person cheats in school, do you think this person will also cheat on other areas of life? Why or why not?

# Part 3 Strategies for Better Listening and Speaking

# Getting Meaning From Context

# Focus on Testing

When you listen to people talking in English, it is probably hard to understand all the words. However, you can usually get a general idea of what they are saying.

How? By using clues that help you to guess. These clues include:

- words
- synonyms and paraphrases
- transitions
- stressed words
- intonation
- a speaker's tone of voice
- your knowledge of the culture, speakers, or situation

Many tests such as the TOEFL <sup>®</sup> iBT measure your academic listening and speaking abilities. This activity, and others in the book, will develop your social and academic conversation skills, and provide a foundation for success on a variety of standardized tests.

using Context Clues The following conversations take place on a college campus.

- 1. Listen to the beginning of each conversation.
- **2.** Listen to the question for each conversation. Stop the recording and choose the best answer to each question.
- **3.** In the **Clues** column, write the words that helped you choose your answer. Discuss them with your teacher and classmates.
- **4.** Listen to the last part of each conversation to hear the correct answer.

Answers	Clues
a. in a bookstore	term paper, books, checked out
b. in a library	
c. in a laboratory	
d. in an English class	
a. a chemist	
b. a secretary	
c. a roommate	
d. a TA	
a. chemistry	
b. history	
c. German	
d. business	
a. failed an exam	
b. was late to class	
c. plagiarized a term paper	
d. forgot to do a homework	
e. assignment	

# ✤ Focused Listening

## GETTING MEANING FROM INTONATION

Meaning comes not only from words but also from the way English speakers use their voices. For example, listen to the sentence "I got 75 percent on the test" spoken in three different ways. Circle the speaker's feeling in each case:

- 1. a. sad b. happy c. angry d. disappointed
- 2. a. sad b. happy c. angry d. disappointed
- 3. a. sad b. happy c. angry d. disappointed

The tone (feeling) and direction of a speaker's voice (rising or falling intonation) can be important clues to meaning.

**Listening for Intonation Clues** In the items that follow, you will hear two conversations. Each of them is spoken in two ways. Use the differences in intonation and tone to decide what the speakers are feeling.

<ul><li><b>1A.</b></li><li>a. excited</li><li>b. uninterested</li><li>c. angry</li></ul>	<ul><li><b>1B.</b></li><li>a. excited</li><li>b. uninterested</li><li>c. angry</li></ul>
<b>2A.</b> a. excited b. worried c. bored	<b>2B.</b> a. happy b. worried c. bored

2 Using Intonation to Express Feelings Work with a partner. Choose one of the sentences below.

- 1. You left the groceries at the supermarket.
- **2.** You put my car keys in the refrigerator.

Read your sentence to your partner in four different ways. Your partner will say which feeling you are trying to express each time.


- a. angry
- **b.** surprised
- c. amused
- d. bored

Now write your own sentence. say it to your partner in different ways. Your partner will guess which feeling you are trying to express.

Answers	Clues

# ✤ Using Language Functions

MAKING, ACCEPTING, AND REFUSING INVITATIONS Read Ron and Jeff's conversation. How does Ron invite Jeff to watch the football game at Ali's house? What does Jeff say to accept or refuse Ron's invitation?



Jeff: Hello?

Ron: Jeff? Uh, this is Ron, you know, from your history class?

Jeff: Oh, hi .

**Ron:** Listen, I was wondering ... urn, were you planning to go to Ali's house on Sunday to watch football?

Jeff: Hmm. I haven't really thought about it yet.

Ron: Well, would you like to go?

Jeff: You mean, with you?

Ron: Yeah .

Jeff: Well, sure, Ron, I'd love to go .

OR: Well thanks, Ron, but I just remembered that I'm busy that night.

3 Making, Accepting, and Refusing Invitations Work with a partner . Complete this chart with expressions from the conversation. Add other expressions that you know.

Language Tip	Inviting	Accepting	Refusing (with an Excuse)
To refuse the			
invitation, Jeff docs			
not just say, "No,			
thank you." Instead,			
he gives a reason			
for refusing. This			
kind of reason			
(which may 01' may			
not be true) is			
called an excuse,			
and refusing an invi-			
tation this way is			
called making (or			
giving) an excuse.			

4 Role-Play: Making, Accepting, and Refusing Invitations Work with a partner. Write a short (2-3 minutes) conversation about one of the following situations. Practice your conversation several times. Then perform it for the class without reading.

- **1.** Speaker A invites Speaker B to a foreign-language film. Speaker B accepts or refuses.
- 2. speaker A invites Speaker B to Speaker As parents' house. Speaker B accepts or refuses.
- **3.** Speaker A invites Speaker B to dinner at an expensive restaurant to celebrate Speaker B's birthday. Speaker B accepts or refuses.

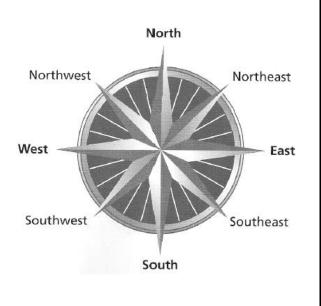
Now make a real invitation and see if your partner accepts or rejects it.

#### Part 4 Real-World Task: Reading a Map

#### Before You Listen

1 Reviewing Compass Points Study the picture of the compass. With your teacher, practice saying the names of the compass points: north, south, east, west, northeast, northwest, southeast southwest.

Stand up and face north. The teacher will select one student to callout directions. As you hear each direction, turn and face that way. Repeat with other students calling out the directions

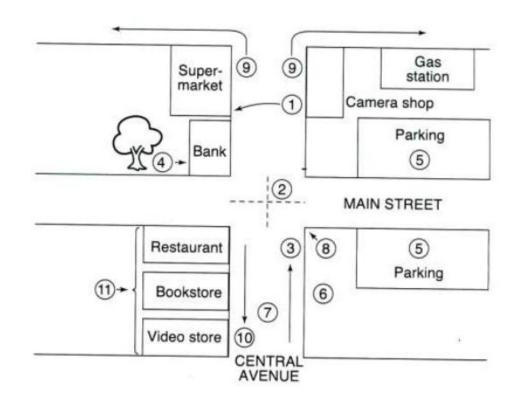


# ✤ Listen

2 **Expressions of location** Following are expressions for describing locations. Listen and repeat each expression after the speaker.

- **a.** \_\_\_\_\_\_ on the (northwest, southeast, etc.) corner (of Central and Main)
- b. \_\_\_\_\_ at the intersection (of Central and Main)
- c. \_\_\_\_\_beside/next to (the bank)
- d. \_\_\_\_\_across the street from/opposite (the camera shop)
- e. \_\_\_\_\_on both sides of the street
- f. \_\_\_\_\_in the middle of the block
- g. \_\_\_\_\_around the corner (from the camera shop, the supermarket, etc.)
- **h.** \_\_\_\_\_down the street (from the restaurant) i. in the middle of the street
- i. \_\_\_\_\_up the street (from the video store)
- j. \_\_\_\_\_between (the restaurant and the video store)

Write the numbers from the map next to the matching expressions on the list above.

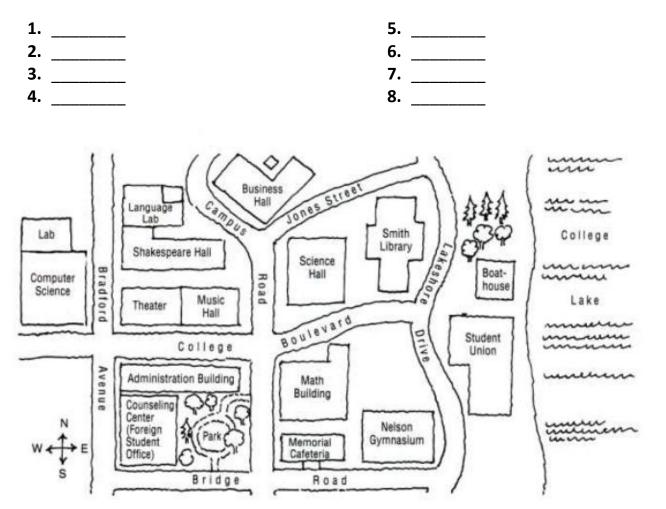


## Language Tip:

The prepositions in, on, and at can be confusing. Look at these examples:

Examples	Hints		
I live <u>on</u> Olympic Street.	on + street		
The school is <u>at</u> 3204 Glendon Avenue.	at + address		
Harvard university is <u>in</u> Cambridge.	in + city, state, country		
It is in Massachusetts.			
It is in the United States.			
13			

**3** Expressions of location in Context Study the following map of a college campus. Read the names of the buildings and streets. Then listen to statements about the map. Write **T** if a statement is true and **F** if it is false, based on the map. You will hear each statement twice.



**4** Using Expressions of Location Write five true or false statements about the map. Use a different expression from Activity 2 on page 13 in each statement. Then read your statements to one or more classmate. Your classmate will say it your statements are true or false.



**5 Describing Map Locations** Work in pairs to ask and answer questions about locations. Student A should look at the map in the book page 244. Student B should look on page 252



# Lecture 3

# Chapter **2**

# **City Life**

# Connecting to the topic

- 1. Describe the neighborhood you see in the foreground of the photo
- 2. How is your neighborhood different from this neighborhood?
- 3. What are some different kinds of places to live? Name seven

#### Part 1 Conversation: Finding a Place to Live

## ✤ Before You Listen

The following telephone conversation is about an advertisement Cad") for a roommate to share a house

# ✤ <u>Culture Note</u>

**Student Housing Offices** In North America, most universities have housing offices. Students looking for places to live and people who are looking for roommates can advertise in these offices. It is quite common for students to move into a dormitory, house, or apartment with people they have not met before.

**Prelistening Questions** Discuss these questions in small groups.

- 1. Look at the picture. "Where is Mari? Why do you think she is there?
- 2. If Mari calls about the ad, what questions will she probably ask? "What questions will the owner of the house probably ask her?
- 3. "Where are you living now? Do you have roommates? How did you find each other?

2 Previewing vocabulary Listen to the underlined words and phrases from the conversation. Then use the context to match them with their definitions.

## Sentences

- 1. \_\_\_\_\_ My roommate Sarah is a real <u>slob</u>.
- 2. \_\_\_\_\_ Sarah never <u>lifts a finger</u> to clean up after herself.
- **3.** \_\_\_\_\_ It really <u>bugs</u> me that I have to do all the housework myself.
- **A:** Are you going to Nadia's party tonight?
   **B:** No, I can't <u>make it</u>. I have to study.
- 5. \_\_\_\_A: Do you want to go out to dinner?
   B: Thanks, but I can't leave the house because my sister is going to come by around six o'clock.
- **A:** "Where is the language lab? **B:** Go upstairs. It's the first door on your right. You <u>can't miss</u> it.

#### Definitions

- **a.** to stop somewhere for a short visit
- **b.** a messy person (slang)
- c. to be able to see (something) easily
- **d.** to irritate, annoy, bother (slang)
- **e.** to help with work
- f. to come or go (to a particular event)





Roommate wanted to share 5-bdr. house

near campus w/3 working people. Furnished

room, private bath, kitchen priv., backyard. \$800/month + util. Call Nancy at 555-5949.



# ✤ Listen

3 **Comprehension Questions** Listen to the conversation. You don't need to understand all the words. Just listen for the answers to these questions. After you listen, discuss your answers with a partner.

- 1. "Who are the speakers?
- 2. "What is the student calling about?
- 3. Where does the student live now? What is the problem there?
- 4. Who lives in the house that the student is asking about?
- **5.** How is the neighborhood?
- 6. At the end of the conversation, what do the speakers agree to do?

# ✤ <u>Stress</u>

4 listening for Stressed Words Listen to the conversation again. Some of the stressed words are missing. During each pause, repeat the phrase or sentence. Then fill in the missing stressed words.

Nancy: Hello?
•
Mari: May I speak to Nancy, please? Nancy:
Mari: Uh hi, uh, my name is Mari, and I'm calling about the for rent. I saw your at
the office.
Nancy: Oh, right. OK, uh, are you a?
Mari: Well, right now I'm just studying, but I'm planning to start
full-time in
Nancy: I see are you living?
Mari: I've been living in a with some other students, but I it there.
Nancy: Why? What's the
Mari: Well, of all, it's really, and it's not very clean. The other people in
the house are realto cleanI mean they never lift ato cleanto
after themselves. It really me! I need a place that's cleaner and more
Nancy: Well, it's really here. We're not very much.
Mari: What do you?
Nancy: I teach at the college.
Mari: a minute! Didn't we meet yesterday at the exam?
Nancy: Ohthe girl from! What was your name again?
Mari: Mari.
Nancy: Right. What a!
Mari: It really is. By the way, who lives in the house? The ad said there are
people.
Nancy: Well, besides me there's my and a part-time Uh, are
you OK with having roommates?
Mari: Sure, as long as they're clean and not too
Nancy: worry. They're both to live with.
Mari: OK. Um, is the safe?
Nancy: Oh sure. We haven't had problems, and you canto school from here.
Mari: Well, it sounds really When can I come by and it?
Nancy: Can you make it this around?
Mari: Yeah, five o'clock is What's the?
16

Nancy: It's 3475 Hayworth Avenue. Do you kno Mari: No, I don't.	ow where is?	
<b>Nancy:</b> OK. From University Village you go sev the intersection of Olympic and Alfred, there's		pic Avenue. At nd go
one and a half blocks. Our house is in the Mari: That sounds		•
	it. Listen, I've got to go. Someone's at	the door. See
Mari: OK, see you Bye. Nancy: Bye-bye.		

Check your answers in the listening script in the book page 267. Then read the conversation with a partner. Pronounce stressed words louder, higher, and more clearly than unstressed words.

#### ✤ Language Tip:

Many students of English have difficulty with the phrase by the way. Speakers use this phrase to introduce a new topic in a discussion or conversation.

For example, in the conversation you heard:

Nancy: Oh ... you're the girl from Japan! What was your name again?

Mari: Mari.

Nancy: Right. What a small world!

**Mari:** It really is. <u>By the way</u>, who else lives in the house? The ad said there are three people. At first, Mari and Nancy are speaking about their meeting at the placement test the day before. Mari says "by the way" because she wants to interrupt this topic I to introduce another topic.

## ✤ <u>Reductions</u>

**5** Comparing Unreduced and Reduced Pronunciation The following sentences are from the conversation. Listen for the difference between unreduced and reduced pronunciation. Repeat both forms after the speaker.

## **Unreduced Pronunciation**

- 1. Where are you living now?
- 2. What do you do?
- **3.** You can walk to school from here.
- 4. When can I come by and see it?
- 5. Can you make it this evening around five?
- 6. Do you know where that is?
- 7. I've got to go.

## **Reduced Pronunciation**

<u>Where're ya</u> living now? <u>Whaddaya</u> do? <u>Ya kin</u> walk <u>ta</u> school from here. When <u>kin</u> I come by <u>'n</u> see it? <u>Kinya</u> make it this evening around five? <u>D'ya</u> know where that is? I've <u>gotta</u> go.

**<u>6</u>** Listening for Reductions Listen to the following conversations. You'll hear the reduce pronunciation of some words. Write the unreduced forms of the missing words in the blanks. Conversation 1

Mari: Hey Yolanda,	going?
Yolanda:	get a present for Nancy. It's her birthday,
know.	
Mari: Yeah, I know	think I should get her?
Yolanda: Well, she likes ice-skating.	some skates?
	17

Conversation 2 Nancy: Mari: It's great! Who's your hairstylist?	like my new haircut, Mari?
Nancy: Her name's Lusie.	
Mari: give me he	
Nancy: Sure, but she's always very busy.	try calling her, but she
might not be able see	until next month.
Conversation 3	
Andrew:	do tonight, Richard?
students' compositions.	stay homecorrect my
•	e 267. Then read the conversation with a partner try a use
✤ After You Listen	
7 Reviewing vocabulary With a partner, read th	e beginning of the following phone conversation.
Then complete the conversation. Try to use all the	
conversation in front of the class.	,
Noun Verbs	Expressions
slob come by	can't miss
bug	make it
	never lifts a finger
Speaker 1: Hello?	
Speaker 2: Hi [name of partner].	This is [your name].
Speaker 1: Oh hi! How are you?	
Speaker 2: Well, I got a new roommate last week.	
Speaker 1: Really? How is [he or she]? Speaker 2: Terrible!	
Using Language Functions	
OPENING A PHONE CONVERSATION : Reread the	beginning of the phone conversation between
Mari and Nancy in Activity 4 on pages 16-17. Phor	
similarly. Typically, they contain these functions a	nd expressions:
Function	Expressions
<ul> <li>A caller asks to speak to a person</li> </ul>	Can/Could/May I please speak to?
	Is there?
	I'd like to speak to
<ul> <li>The person that the caller asked for identifies</li> </ul>	Speaking.
himself or herself.	This is he/she.
	This is     My name is     [used by strangers]
<ul> <li>The caller identifies himself or herself.</li> </ul>	
	talking for the first time]
	This is [used when people know
The coller gives a reason for colling	each other]
<ul> <li>The caller gives a reason for calling.</li> </ul>	I'm calling about
	I'm calling because
	Let me tell you why I called.
•	• •

<u>CLOSING A PHONE CONVERSATION</u> : Reread the end of the phone conversation between Mari and Nancy. It has these typical elements:

Function	Expressions	
<ul> <li>One speaker signals that the conversation is finished.</li> </ul>	l've got to go	
<ul> <li>The other speaker uses a closing expression</li> </ul>	See you later. Bye.	
<ul> <li>The first speaker uses a closing expression.</li> </ul>	Bye.	
<ul> <li>Here are some other expressions that signal</li> </ul>	well, thanks for the information.	
that you want to end the conversation:	It was nice talking to you.	
	Thanks for calling.	
	I'll be in touch (with you).	

**8** Role-Play Work with a partner. Role-play phone conversations. Be sure to use the expressions for opening and closing a phone conversation. Student A should look at the book page 245. Student B should look at the book page 253.

**9** Telephone Game For this activity your teacher will divide you into groups of five or six. Each person in the group will receive a number from 1 to 5 (or 6).

- **1.** Exchange phone numbers with the people in your group.
- 2. Your teacher will give a "secret" message to each person who got number 1.
- **3.** This evening, person 1 will call person 2 in your group and give him or her the message. Person 2 will call person 3, and so on until everyone is called.
- **4.** The next day, person 5 (or 6) from each group will repeat the message in class. See if the message changed as it passed from person to person.

Remember: When you call your classmate,

- ask for your classmate by name,
- identify yourself,
- say why you are calling,
- give the message,
- use correct expressions for ending the conversation.



## Part 2 Lecture: Neighborhood Watch Meeting

# ✤ Before You Listen

Last week there was a burglary in Nancy's neighborhood. The people on her street decided to form a Neighborhood Watch. This is their first meeting. A police officer is speaking about ways to prevent crime.

#### **Culture Note**

In many American cities, neighbors join together to form a **Neighborhood Watch**. They agree to work together to stop crimes in their area. They watch out for unusual activity in their neighborhood. If they see anything suspicious, they call the police.

At the first Neighborhood Watch meeting, a police officer usually comes to speak to the neighbors about. crime prevention.





Neighborhood Watch signs

1 Prelistening Discussion Discuss these questions in small groups .

- **1.** Look up the meaning of the following word pairs: neighbor/neighborhood; burglar/burglary; robber/robbery; crime (uncountable)/crimes (countable); thief/theft .
- 2. Is there much crime in the area where you live? What kind? Do you feel safe in your area?
- **3.** Does your area have something like a Neighborhood Watch? Do you think it would be a good idea? Why or why not?
- 4. What are some things you can do to protect yourself and your home against crime?

**Previewing vocabulary** Listen to these words and phrases from the lecture. Check ( $\mathbf{V}$ ) the ones you think you know. Discuss their meanings with a partner. Check the other words and phrases later as you learn them.

No	ouns	Ve	erbs		Adjective	Ex	pression
0	Alarm	0	break into	(	o violent	0	get into the habit
0	break-in	0	prevent				
0	deadbolt						
0	decal						$\odot$
0	device						
0	front/back (of)						
0	license						
0	right						
0	(car) theft						
0	timer						1 E
0	valuables						T
							A deadbolt lock

# Strategy Taking Notes on Statistics

Statistics are numbers that give facts about a situation. Often, statistics are expressed as a percentage or fraction; for example, "Thirty percent of the students in our class are men" or "people spend about one-fourth of their salaries on rent." Statistics are very common in lectures. When people talk about statistics, the following terms appear frequently:

Nouns	Verbs
percent Number half third	increase, go up, rise decrease, decline, go down double
quarter other phrases	
less than more than equal to or the same as	About 66 percent of the people in this
	photo are' women.

3 Abbreviating Statistics Write abbreviations or symbols next to the items in the chart above. If you don't know the abbreviation or symbol for an item, create one.

**4 Taking Notes on Statistics** Listen to sentences from the lecture. Use abbreviations and symbols from the chart to take notes. You will hear each sentence twice.

1.	
2.	

3. \_

Exchange notes with a partner. Try to repeat the sentences you heard by using your partner's notes.

# ✤ <u>Strategy</u> Transitions (Connecting Words)

Transitions are words and phrases that connect the parts of a speech or . composition. There are usually transitions between the major sections of a talk. In addition, we also use transitions to connect details within each main section. If you listen for transitions, you can tell when a new idea or topic is starting.

## Example

"Tonight I'd like to give you some simple suggestions to make your homes and cars safer. OK? So first of all, let's talk about lights."

"<u>Next</u>, let's talk about lights inside the house."

**5** Listening for Transitions Following is a list of transitions from the lecture. Listen to the lecture. When you hear each transition, write the topic or suggestion that follows it.

Part 1
First of all,
Next,
All right then .The next topic I want to discuss is

First of all, \_\_\_\_\_\_Also,

# Part 1

Ok now let's move on and talk abo	put
<i>First,</i>	
	·
Now my last point is	
The main thing is	
Also	

#### Answer these questions with your classmates.

- 1. How many main ideas did the speaker discuss? Which transitions introduced them?
- 2. Why are some of the transitions indented in the chart above?
- 3. When you take notes, should you write transitions in your notes? Why or why not?

**6** Taking Notes Following are sample notes on the police officer's suggestions. Notice that they do not contain transitions; instead, the relationship among main ideas and details is shown by underlining, indenting, and listing.

Use your notes from Activities 4 and 5 to fill in the missing information. Remember to use abbreviations and symbols. If necessary, listen to the lecture again.

ate:
Ways to Prevent Crime
NRT 1
tro:
ry little violent crime in neigh'hood. But:
irglaries A:
-Last yr:
-This: yr:
ar theft <b>†</b> :
ow to keep home & auto safe:
House lights
-need lights in front and
<i>-turn on at</i>
• • • 27

2.		
	-bright lights in garage, hallway. apt. door -fix broken lights	
	-house or apt: use automatic	
3		
		no safe
	-every door needs	
	-get special locks for	
	-50%	
	RT 2	
	-use	
	-put	
	-alarms don't	
	- better to have	
5		A COMPANY
_	-Go on vacation,	
	-See some unusual,	
	-Put	

# ✤ After You listen

Discussing the lecture Discuss the following questions about the lecture and your own experience. Refer to your notes as necessary.

## PART 1

- 1. Has anyone ever broken into your home or your car? If yes, what did the burglars steal?
- 2. What advice did the police officer give about lights? Do you do these things in your house or apartment?
- 3. How does an automatic timer work? Do you use timers in your home?
- 4. What types of locks did the officer recommend? Do you use locks like that?

#### 5.

# PART 2

- 6. According to the officer, how can you prevent car theft? Do you follow these suggestions?
- 7. What is the officer's opinion about car alarms? What do you think?
- 8. What is a decal? Where do people often put them? Do you have any?
- 9. How do people in a Neighborhood Watch help each other?Do you help your neighbors this way?

**8** Reviewing Vocabulary Work in small groups. Look back at the vocabulary list in Activity 2 on page 20. Quiz each other on the terms and their meanings.

# ✤ On the Spot!

What Would You Do? Read the situation and discuss the following questions.

**Situation** You have come to the United States to study at a university. You have rented a room in the home of a very nice American family. The neighborhood is quiet and pretty, and the house is near your school. You are comfortable and happy in your new home.

One day, while preparing food in the kitchen, you discover a gun inside a cabinet.

# Discuss the following questions in small groups.

- 1. Imagine that you have just discovered the gun. How do you feel?
- 2. What will you do next? Will you speak to the homeowners about the gun? What will you say?
- 3. Will you look for another place to live?
- **4.** Imagine that the family with the gun lives next door to you. You have a young child, and this family also has a young child. The two children want to play together. Would you allow your child to play at this house?
- 5. Do you believe that people have the right to own guns, or should guns be illegal?
- 6. If a person illegally owns a gun, what should the punishment be?

# Part 3 Strategies for Better Listening and Speaking

# Getting Meaning From Context

**Focus on Testing** Many tests such as the TOEFL <sup>®</sup> iBT measure your academic listening and speaking abilities. This activity, and others in the book, will develop your social and academic conversation skills, and provide a foundation for success on a variety of standardized tests. The following conversations take place in an apartment building.

- **1.** Listen to the beginning of each conversation.
- 2. Listen to the question for each conversation. Stop the recording and choose the best answer.
- **3.** In the **Clues** column, write the words that helped you choose your answer. Discuss them with your teacher and classmates.
- 4. Listen to the last part of each conversation to hear the correct answer..

Answers	Clues
Questions 1 through 3 are based on a conv	versation between a man and a woman
a. a neighbor	
b. the apartment manager	
c. Donna's father	
d. a repairman	
a. a repairperson	
b. a painter	
c. an exterminator'	
d. a plumber?	
a. It's on the third floor.	
b. It's in bad condition.	
c. It's in a good neighborhood.	
d. It's cheap.	
Questions 4 and 5 are based on a conversa	ation between two neighbors
a. He thinks it's very funny.	
b. He's surprised to see Donna.	
c. He's a little angry.	
d. He is happy to help Donna.	
	• • •



According to a Police Foundation report over 35% of American households contain at least one firearm (gun)

- a. He is happy to help Donna.
- b. He's surprised to see Donna ..
- c. He's annoyed with Donna.
- d. He's very worried.

# Focused Listening

# GUESSING RELATIONSHIPS BETWEEN PEOPLE

The way people address each other in North America can give clues about their relationships.

# For example:

- In very formal situations it is polite to use the titles "Sir" or "Ma'am" when you are talking to an older person or someone important. With adults you do not know well, it is correct to use a title with the person's last name. For example, "Ms. Adams" or "Dr. Snow."
- On the other hand, two people who are equal in age or position, or who are meeting in a casual situation, usually use each other's first names.
- People in close personal relationships often use "pet" names to address each other.
   For example:
  - Married people or relatives speaking to children: honey, dear, sweetheart, darling
  - Children to parents: Mom, Mommy, Mama, Dad, Daddy, Papa
  - Children to grandparents: Grandma, Granny, Grammy, Grandpa
  - Friends: pal, buddy, brother, sister, girl

# **1** Listening for Clues to Relationships Between people

1. Work in groups of four, divided into two pairs. Pair A, turn to the book page 245. Pair B, turn to page 253. Look only at your box and follow the instructions. Study the information in your box for a few minutes before you begin.

# ✤ Using Language Functions

# EXPRESSING FRUSTRATION

Frustration is what people feel when they cannot get what they want, even after many tries. For example, imagine that your neighbor's dog wakes you up every night. You complain to your neighbor many times, but the situation does not improve.

In this situation you would feel frustrated.

The underlined idioms in the following sentences mean that a speaker is frustrated. Notice the grammar in each sentence.

- My roommate is a total slob! She never cleans up after herself! <u>I am fed up with her mess</u>!
- Mother (to fighting children): <u>I've had it with your fighting</u>! Go outside right now.
   I want some quiet in here!
- Student: I've been working on this physics problem for three hours. <u>I'm sick of it</u>!

2 **Role-Play** Work in pairs to role-play situations in an apartment building. Student A should look at the book page 246. Student B should look at the book page 254.

**3** Follow-up Discussion Discuss the following questions with your classmates.

- **1.** Do you live in an apartment? If yes, does your building have a manager? What responsibilities does he or she have?
- 2. In Activity 1, you learned that a person who kills insects is called an exterminator. Below is a list of other professionals who work in houses and apartments. Use a dictionary to find out what each person does. Then tell your group if you have ever called this person to fix a problem in your home. Describe the problem.

architect	electrician	phone technician
cable installer	gardener	plumber
carpenter	painter	roofer
carpet cleaner		

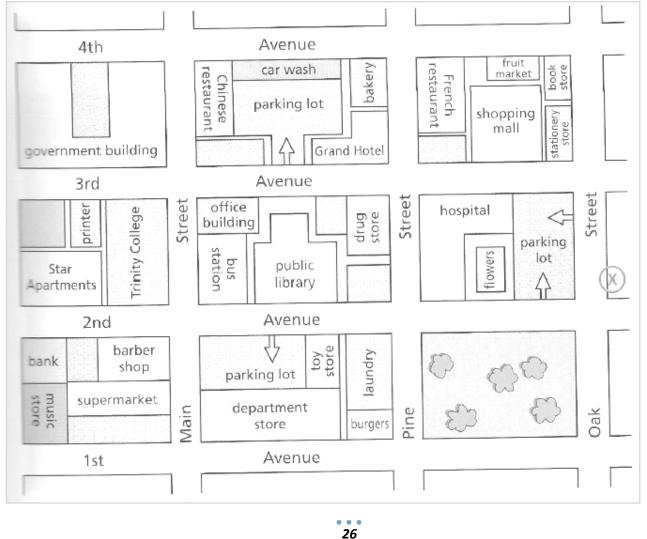
**3.** Tell your classmates about any other problems you have had in your home or with your neighbors. Also, explain what you did to solve the problem(s).

#### Part 4 Real-World Task: Following Directions

## ✤ Before You Listen

**Prelistening Questions** Look at the map. Imagine that two people are standing at the spot marked with a red X. Speaker A wants to go to the Chinese restaurant.

- 1. What expressions can Speaker A use to ask for directions?
- 2. Imagine that you are Speaker B. How would you answer Speaker A?



# \* <u>Listen</u> REQUESTEING AND GIVING DIRECTIONS

Function	Expressions
Use these expressions to request directions.	Excuse me, where is?
	Can/could you tell me where is?
	How do I get to?
	Do you know where is?
Use these expressions to give directions.	Verbs: go, walk, drive, turn
	Directions: up/down the street,
	north, south, east, west,
	right, left, straight.
	Distance: half a block, one mile, two kilometers.
	Prepositions: on the left/right, on street.

**2** Following Directions You will hear directions beside on the map on page 26. Follow the directions on the map. At the end of each item you will hear a question. Write the answer to the question in the space. You will hear each item twice.

1	
2	
3.	
4.	

# ✤ <u>After You Listen</u>

SAYING YOU DON'T UNDERSTAND

If you don't understand directions that someone gives you, use one of these expressions

- I don't understand
- I'm confused
- I don't get it
- I'm lost
- I'm in the dark
- I didn't catch that
- I'm not following you

**3 Requesting and Giving Directions** Work in pairs to request and give directions using map. Student A should look at the book page 246. Student B should look at the book page 254.

# Lecture 5

# Chapter **3**

# **Business and Money**

## Connecting to the topic

- 1. Why are the business people in the photo happy?
- 2. What would you do with the money?
- 3. Imagine you were to start a business with this money. What kind of business would you start? Describe it.



#### Part 1 Conversation: Borrowing Money

## Before You Listen

In the next conversation, Jeff talks with his father about borrowing money.





Jeff

Jeff's father

1 Prelistening Questions Discuss these questions in small groups.

- 1. Look at the photos. Jeff is asking his father for money. Do you think his father will give it to him? Why or why not?
- 2. In your community, who usually pays for a person's education after high school?
- **3.** Is it easy or difficult for you to manage your money?
- 4. What do you do when you need more money?
- 5. Do you know anyone who works and goes to school at the same time?

2 Previewing vocabulary Listen to the underlined words and phrases from the conversation. Then use the context to match them with their definitions.

## Sentences

**1.** It's hard to live alone in the United States because everything **A.** a lot of money costs an arm and a leg.

\_ 2. Serena can't make ends meet because she doesn't earn enough money.

**3.** We didn't go away on vacation last summer because we were **D.** to pay all one's bills broke

**4.** I can't buy everything I want, because I am living on a budget.

5. With his two jobs, Tom has an income of \$3,200 a month.

6. You don't earn much money as a server at a fast-food restaurant.

## Definitions

- **B.** a plan for how to spend one's money each month
- **C.** without any money
- E. to receive money for work
- **F.** all the money you receive for work or any other reason



# ✤ Listen

**3** Comprehension Questions Listen to the conversation. You don't need to understand all the words. Just listen for the answers to these questions. After you listen, discuss your answers with a partner.

- 1. What is Jeff's problem?
- 2. What solutions does his father suggest?
- 3. Why can't Jeff work more hours?
- 4. How does Jeff feel at the end of the conversation?

# ◆ <u>Stress</u>

Lastening for Stressed Words Listen to the conversation again. Some of the stressed words are
missing. During each pause, repeat the phrase or sentence. Then fill in the missing stressed words.
Dad: Hello?
Jeff: Hi, Dad.
Dad: Jeff! How you?
Jeff: I'm fine Dad. How's Mom? Did she get over her?
Dad: Yes, she's now. She went back toyesterday.
Jeff: That's good. Urn, Dad, I need to you something.
Dad: Sure, son, what it?
Jeff: Well, uh, the truth is, I'm again. Could you me \$200 just till the end of the month?
Dad: Broke again? Jeff, when you moved with Andrew, you said you could
ends But this is the time you've asked me for help!
Jeff: OK, OK, you're right. But what do you think I ought to? Everything costs an
and aaround here.
Dad: Well, first of all, I think you'd better go on a Make a list of all your
and all your expenses. And then it's simple. Don't more than you
Jeff: But that's the problem! My expenses are larger than my income.
That's why I need to borrow money from
Dad: Then maybe you should work more hours at the store.
Jeff: Dad! I work 15 hours a week!
Dad: Come, Jeff, when was your age
Jeff: I know, I know. When were my age you were alreadyand working
and going to school.
Dad: That's right. And if I could do it, why can't?
Jeff: Because not, Dad, that's why!
Dad: All right, Jeff, calm down. I don't you to be like me. But I
you any more money. Your mother and I are on a budget , you know.
Jeff: Maybe I should just drop of school, full-time. I can go back to
school
Dad: I wouldn't do that if I were you.
Jeff: Yeah, but you're me, remember? It's my life!
Dad: All right, Jeff. Let's not Why don't you about this very
carefully and call me in a few days.
Jeff: Yes, Dad.
Dad: All right. Good-bye, son.
Jeff: Bye.
Check your answers in the listening script in the book pages 270-271. Then read the conversation with a partner.
Remember that stressed words are louder, higher, and pronounced more clearly than unstressed words.

#### Language Tip

#### The words *borrow* and *lend* can be confusing. Look at this example:

Jeff wants to *borrow* money from his father, but his father doesn't want to *lend* money to him.

An easy way to remember the difference is like this:

borrow = take

lend = give

#### Also notice the grammar:

to borrow (something) from (someone) to lend (something) to (someone)

#### ✤ <u>Reductions</u>

**5** Comparing Unreduced and Reduced Pronunciation The following sentences are from the conversation. Listen for the difference between unreduced and reduced pronunciation. Repeat both forms after the speaker.

Unreduced Pronunciation	Reduced Pronunciation
1. I need to ask you something.	I need <u>ta</u> ask you something.
<b>2.</b> This is the third time you've asked me for help.	This is the third time you've <u>ast</u> me for help.
3. What do you think I ought to do?	<u>Whaddaya</u> think I <u>oughta</u> do?
<ol><li>If I could do it, why can't you?</li></ol>	If I could do it, why <u>cantchu</u> ?
5. Why don't you think about this very carefully	Why d <u>ontchu</u> think about this very carefully
and call me back in a few days?	<u>'n</u> call me back in a few days?

**6** Listening for Reductions Listen to the following conversation between a bank teller and a customer. You'll hear reduced forms from Chapters 1, 2, and 3. Write the unreduced forms of the missing words in the blanks.

Customer: Hi, my name is Chang Lee	
Teller: How I help you?	
Customer:   (	heck my balance.
Teller: OK I have your account r	iumber, please?
Customer: 381335.	
Teller: Your balance is \$201.	
Customer: OK I	my father wire me some money.
I'd likeknow if it's arrived.	
Teller: I'm sorry. Your account doesn't show any	y deposits.
Customer: Oh, no. I need pay m	y rent tomorrow
think I	do?
Teller: Well, we're having some computer prob	ems today. So, why
call us later to check again? Or	come back. We're open till 5:00.
Customer: OK, thanks.	
Teller: You're welcome.	
Check your answers in the listening script in the book use reduced forms.	page 271. Then read the conversation with a partner. Try to

# After You Listen

7 Using vocabulary Write a question using each of these words. Then use your questions to interview a classmate.

- 1. Borrow \_\_\_\_\_
- 2. Lend
- 3. Earn \_\_\_\_\_
- **4.** Income \_\_\_\_\_\_
- 5. Budget \_\_\_\_\_

In pairs, practice the words and idioms from this section. Student A should look at the book page 247. Student B should look at the book page 255.

# Pronunciation

# CAN VERSUS CAN'T

To hear the difference between can and can't, you must listen to the differences in vowel quality and stress.

## **Examples**

- **1.** You can **buy** a cheap house these days. (**Pronounce:** kin buy)
- 2. You can't buy a cheap house these days. (Pronounce: kant buy)

**Remember:** Can't is always stressed.

Can is normally reduced and the main verb is stressed.

8 Pronouncing Can and Can't Listen and repeat the following pairs of sentences. Place an accent mark over the stressed words can't and the main verb. The first one is done for you.

## Affirmative

## Negative

- 1. Jeff can work more hours at the computer store. 1. Jeff can't work more hours at the computer store.
- 2. I can lend you more money.
- **3.** Jeff can **go** back to school later.

- 2. I can't lend you more money.
- 3. Jeff can't go back to school later .

9 Distinguishing Between Can and Can't Listen to the sentences. Decide if they are a affirmative or negative. Circle can or can't.

1.	Can	Can't	6.	Can	Can't
2.	Can	Can't	7.	Can	Can't
3.	Can	Can't	8.	Can	Can't
4.	Can	Can't	9.	Can	Can't
5.	Can	Can't			

**10** Talking About Abilities Look at the following list of activities. Which ones can you do? With a partner, take turns making true sentences with can and can't. As you listen to your partner, put a check in the Can or Can't column.

## Example

Student A says, "I can sew a button on a shirt."

	My Partner Can	My Partner Can't	
ę.,			a. sew a button on a shirt
			<b>b.</b> bake a cake
- AL			c. stand on his or her head
217			<b>d.</b> do a handstand
N/			e. water-ski
			f. snowboard
			<b>g.</b> sing
			h. ice-skate
			i. drive a stick-shift car
1000			j. pilot a plane
12031			<b>k.</b> understand our teacher
			I. understand TV news in English
1 Dar			<b>m.</b> run a mile (1.6 kilometers)
			<b>n.</b> run a marathon
He can do a handstand			o. speak Latin

Check with your partner to make sure you understood his or her sentences correctly. Ask your partner about additional skills or abilities that are not on the list. Tell the class three things your partner can and can't do.

# Using Language Functions

**11 Recognizing expressions of Advice** Read the conversations from Activity 5 in the listening script in the book pages 270-271. Find one place where Jeff asks his father for advice. Find four places where his father gives him advice. Fill in the chart with the language they use.

Asking for Advice	Giving Advice
Jeff:	Jeff's father 1
	2
	3.
	4
	••
	32

**12 Role-Play with a partner**, role-play one of the following situations. Use expressions from the hart. Your teacher may ask you to perform your role-play in front of the class.

USEFUL EXPRESSIONS OF ADVICE			
Asking	Giving	Accepting	Rejecting
<ul> <li>Can you give me any/some advice?</li> <li>What should I do?</li> <li>What do you suggest/recommend/ advise?</li> <li>What do you think I should/ought to do?</li> </ul>	<ul> <li>You should + verb</li> <li>I advise you to + verb</li> <li>I suggest that you + verb</li> <li>You can/could + verb</li> <li>Why don't you + verb</li> <li>Verb/Don't + verb</li> </ul>	<ul> <li>Thanks for the advice.</li> <li>That sounds like a good idea.</li> <li>Thanks I'll do that.</li> </ul>	<ul> <li>Thanks, but I don't think that's a good idea.</li> <li>Thanks I'll think about it.</li> <li>Thanks, but I'm not so sure.</li> </ul>

## Situation 1

Person A is spending more money each month than he or she earning. Person B gives suggestions for managing money.

#### Situation 2

Person A bought a radio and paid cash for it. Unfortunately, he or she didn't keep the receipt. Two days later the radio broke.

Person A asks Person B for advice on how to get his or her money back.

#### Situation 3

Person A doesn't trust banks and keeps all his or her money in a box under the bed.

Person B explains why this is a bad idea and gives Person A advice about safer places to keep money.

#### Situation 4

Person A, a foreign student, is planning a vacation to Person B's home city.

Person A asks Person B for advice on ways to have a good time without spending a lot of money. (Example: Person A asks about inexpensive places to stay and eat.)



# Lecture 6

#### Part 2 Lecture: Entrepreneurs

## ✤ Before You Listen

The following lecture is about people who start new businesses or industries-they are called entrepreneurs-and about the process they follow in creating their businesses.



Jeff sezos, founder of Amazon.com

- 1 Prelistening Discussion Discuss these questions in small groups.
- **1.** Have you ever seen or heard the word entrepreneur? Tell what you know about this word.
- What makes a business leader successful? Knowledge? Skill? Personal characteristics? Make a list on the board. Write both the noun and adjective forms of the words.
   Example creativity/creative
- **3.** Give examples of people you know about who have started their own businesses. Which of these characteristics did they have?
- **4.** Which of these characteristics do you have? Do you think you would be a good entrepreneur? Why or why not?

**Previewing Vocabulary** Listen to these words and phrases from the lecture. Check ( $\mathbf{v}$ ) the ones you think you know. Discuss their meanings with a partner. Check the other words and phrases later as you learn them.

#### Nouns

o brilliant idea


## o quality

- o solution
- o **team**
- o vision

- Verbs
  - $\circ$  found
  - o have (something) in common
  - o hire
  - o identify
  - o raise capital
  - o solve
  - o surf the Internet
  - o take risks

**3** Taking Notes Listen to the first part of the lecture and take notes in the best way you can. Use your own paper. Listen specifically for the following information:

- What are entrepreneurs?
- What characteristics do they have?
- Strategy Outlining In Chpters1 and 2 you learned how to indent to show the relationship between main ideas and specific details. You can also show this relationship by using an outline. An Outline look like this:
  - i. 1 First main topic
    - 1. First subtopic
      - 1. First detail about subtopic A
      - 2. Second detail
    - 2. Second subtopic
  - ii. Second main topic (Etc.)





You can see that outlines use indentation together with letters and numbers to organize information. Outlining is a very common way of taking notes in English



Jerry Yang, founder of Yahoo!

4 Outlining the Lecture Here is a sample outline of the first part of the lecture. Use your notes from Activity 3 to fill in as much information as you can.

Remember to use abbreviations and symbols and write key words only. Listen again t : necessary. Date: \_\_\_\_\_

Topic: Entrepreneurs
I. Intro
A. Example:
<b>B.</b> Def.of entrep :
II. Characteristics (similar)
A
1.Ex
B
1.Ex
III. Background (diff)
A
B. Some rich some poor
C. Many ent are
1.Ex
D
E
1.Ex

**5** Taking Notes on a Process Listen to the second part of the lecture. Continue taking notes on your own paper. After listening, use your notes to fill in the missing information below.

IV. entrepreneurial process

A. I.	lentify a problem
С	
D	
<i>E</i>	
<i>F</i>	

#### After You Listen

**<u>6</u> Discussing the Lecture** Discuss the following questions about the lecture and your own experience. Refer to your notes as necessary.

- **1.** Match each person with the company he or she founded. Have you ever used any of these companies' products?
  - 1. \_\_\_\_\_ Jeff Bezos
  - 2. \_\_\_\_ Bill Gates
  - 3. \_\_\_\_ Jerry Yang
  - 4. \_\_\_\_ Anita Roddick
  - 5. \_\_\_\_\_ Frederick Smith

- A. Microsoft Corporation
- B. FedEx
- C. The Body Shop
- D. Yahoo!
- E. Amazon

- 2. What qualities do all entrepreneurs have in common? Do you have these qualities?
- 3. In what ways can entrepreneurs be different from each other?
- 4. What are the six steps in the entrepreneurial process?
- 5. Why are entrepreneurs cultural heroes in the United States?
- 6. Would you like to be an entrepreneur? Why or why not?

7 **Reviewing vocabulary** Work in small groups. Look back at the vocabulary list in Activity 2 on page 34. Quiz each other on the terms and their meanings.

**Become an Entrepreneur!** Work in small groups. Pretend that you are an entrepreneurial team. Design a product or service together. Don't worry if your idea seems impossible. Use your imagination. Use the following questions to guide you. When you are finished, make a presentation to your classmates. Use pictures, posters, or PowerPoint to make your presentation more interesting.

- **1.** Think of a problem, need, or opportunity on which you would like to focus.
- 2. Invent a solution to the problem. It can be a product or a service.
- **3.** Design a business plan. Make decisions about the following items:
  - a. Will you need any special equipment?
  - **b.** Where will your business be located?
  - **c.** What special people will you need to hire in order to produce your product or provide your service?
  - d. Where or how will you get the money to create and market your product or service?
  - e. Where, when, and how will you test-market it?
  - f. How will you raise capital to make and sell your product?

# Part 3 Strategies for Better Listening and Speaking

# Getting Meaning from Context

- **Prelistening Questions** Discuss these questions with your classmates.
- Most American banks offer many different services. Look at the lettered list of banking services in the Focus on Testing box on pages 36-37. Define the unfamiliar items with the help of your teacher.
- 2. Which of these services are offered by your bank? Which ones have you used?
- 3. Have you ever tried banking by phone, by mail, or online?

# Focus on Testing

**Using Context Clues** Many tests such as the TOEFL <sup>®</sup> iBT measure your academic listening and speaking abilities. This activity, and others in the book, will develop your social and academic conversation skills, and provide a foundation for success on a variety of standardized tests. You are going to hear some advertisements about banking services.

- 1. Listen to the beginning of each advertisement.
- 2. Listen to the question for each ad. Stop the recording and write the letter of the best answer on the line next to each question.
- 3. In the Clues column, write the words that helped you choose your answer.
- 4. Listen to the last part of each advertisement to hear the correct answer.



#### **Banking Services**

- a. a safe deposit box
- b. a savings account
- c. a home improvement loan

- d. an automated teller machine (ATM)
- e. a credit card
- f. a car loan

#### Questions

#### Clues

- \_\_\_\_\_1. What is the speaker talking about? 2. What is the speaker talking about? 3. What is the speaker talking about? \_\_\_\_\_ 4. What is the speaker talking about? Pronunciation **TEENS AND TENS** In American English it is hard to hear the difference between the "teens," 13 to 19 and the "tens," every tenth number from 30 to 90. To hear the difference, pay attention to the following: 1. In the teen numbers, the t sounds like "t." Example seventeen 2. In the ten numbers, the t sounds similar to "d." **Example** seventy 3. Speakers usually stress the ten numbers on the first syllable and the teen numbers on the last. Example thirty thirt**ee**n 2 Pronouncing Teens and Tens Listen and then repeat the pairs of numbers after the speaker. **1.** thirteen thirty **2.** fourteen forty **3.** fifteen fifty 4. sixteen sixty **5.** seventeen seventy 6. eighteen eighty 7. nineteen ninety 3 Distinguishing Between Teens and Tens Listen and then circle the numbers you hear. **1.** \$40.10 14.10 **2.** \$16.99 \$60.99 **3.** 18% 80% 4. 90 19 **5.** 230 213 **6.** 216 260
  - 7. 40.514.58. \$2.250\$2.2169. 7064176410.80901890

37

**Pair Practice with Teens and Tens** Work in pairs to practice teens and tens. Student A should look at the book page 247. Student B should look at the book page 255.



They're eighteen.

They're eighty

# ✤ On the Spot!

**5** What Would You Do? Read the following situations. Decide what to do in each case. Choose the best answer to each question, or write your own answer in the space provided.

- 1. While walking down the street, you find a wallet. It contains \$1 00 (or the equivalent) and an identification card with the owner's name, address, and phone number. What would you do?
  - **A.** Call the owner and return the wallet with the money.
  - **B.** Keep the money and mail the empty wallet to the owner.
  - C. Keep the money and throwaway the wallet.
  - **D.** Take the wallet with the money to a police station.
  - E. Other: \_\_\_\_\_
- 2. It's the same situation as No.1, but the wallet contains only \$5. What would you do?
  - A. Call the owner and return the wallet with the money.
  - **B.** Keep the money and mail the empty wallet to the owner.
  - C. Keep the money and throwaway the wallet.
  - **D.** Take the wallet with the money to a police station.
  - E. Other: \_\_\_\_\_
- **3.** You went to the bank to take money out of your account. By mistake, the bank teller gave you more money than you requested. What would you do?
  - **A.** Return the extra money immediately. The amount doesn't matter.
  - **B.** Keep the extra money.
  - **C.** It depends on the amount.
  - D. Other: \_\_\_\_\_

**4.** You went to your favorite department store and bought four items. When you got home, you noticed that the clerk only charged you for three items. What would you do?

- A. Keep the extra item and use it.
- **B.** Keep the extra item but give it to a friend or to charity.
- **C.** Return the extra item to the store.
- D. Other: \_\_\_\_\_

**biscussing the Situations** Discuss the following questions in small groups.

- 1. What answers did you select for the situations? Explain your choices.
- 2. Have any of these situations ever happened to you? What did you do with the money or items?
- 3. Do you think you are an honest person?

#### Part 4 Real-World Task: Balancing a Checkbook

Most adults in the United States have a checking account. Once a month they receive a statement from the bank, which lists all their deposits and withdrawals for the month. At that time they must balance their checkbook. This means they check to make sure that they, or the bank, did not make a mistake in adding or subtracting. Some people do online banking and balance their checking account on line.

# A checkbook

#### ✤ Before You Listen

1 Prelistening Questions Answer these questions with a small group.

- 1. Do you have a checking account at a bank?
- 2. How often do you write checks?
- 3. How often do you balance your checkbook?
- **4.** In Activity 3 on page 39 you can see a sample page from a couple's checkbook record. It has six columns. What kind of information is in each column?

Previewing vocabulary Listen to these words and expressions from the conversation. Match them with their definitions.

#### Vocabulary

- 1. \_\_\_\_ balance (noun)
- **2.** \_\_\_\_\_ balance a checkbook (verb)
- **3.** \_\_\_\_\_ payoff (a credit card) (verb)
- 4. \_\_\_\_\_ interest (noun)
- 5. \_\_\_\_\_ enter (an amount) (verb)

#### Definitions

- A. a monthly percentage that is paid on borrowed money
- **B.** to write an amount on a check or in a checkbook record
- **C.** the amount of money in an account
- **D.** to pay all of a bill with one payment
- E. to check all payments and deposits in a checking account

#### Listen

3 Balancing a Checkbook George and Martha Spendthrift have a joint checking account; that is, they share one checking account and both of them can write checks from it. Here is one page from their checkbook record. Listen as they try to balance their checkbook. Fill in the missing information.

CC	OUNT:	132-98804			
NO.	DATE	DESCRIPTION	PAYMENT	DEPOSIT	BALANCE
200	10/25		30.21		490.31
201	10/27	Electric Company	57.82		
202	10/27	Time magazine			
203	10/30		70.00		327.49
204	11/1	Compu-Tech	125.00		202.49
205		Dr. Painless	40.00		162.49
	11/1	Deposit		1234.69	
206	11/2				985.18
207	11/4	Visa Payment	155.00		830.18
08	11/8		305.00		525.18
09	11/10	Traffic ticket			

39

#### ✤ After You Listen

- 4 **Discussion Discuss** the following questions in small groups.
- 1. Look at the checkbook record. What could the couple do to spend less money?
- 2. Do you think a joint checking account is a good idea? Why or why not?
- 3. Who manages the money in your family?

**5** Find Someone Who... Walk around the room and find one person who fits each of the following descriptions. Write that person's name in the blank space. Then move on and talk to a different person. Collect as many names as possible.

#### Example:

You read : " Find someone who...has used an ATM this week " You ask a classmate : " Excuse me, can I ask you something? Have you used an ATM this week? "

#### ✤ Language Tip

#### **Question Openers**

Before asking someone a question, especially a personal question, it is polite to use one of the following conversation openers:

- Excuse me, can/could/may I ask you a question?
- Can/could/may I ask you something?
- Do you mind if I ask a (Personal) Question?

Find Someone Who	Name
is not carrying any money today	
works or has worked in a bank	
has a checking account	
pays bills online	
has her or her own business	
has borrowed money to buy a car	
has a credit card	
has used an ATM this week	
knows how to read the stock market numbers in the newspaper	
owns a house or an apartment	
bought something and returned it to the store the next day	
has shopped at a second hand store	
wants to start a new business in the future	

#### ✤ Talk It Over

6 Interview Attitudes about money vary from culture to culture, family to family, and person to person. Interview someone outside your class about his or her attitude about money. Use the following questions. Take notes in the spaces provided. When you return to class, share what you've learned in small groups.

# Name of the person you interviewed: \_\_\_\_\_ Question Answer **1.** Would you normally ask a friend how much money he or she makes? 2. Would you feel comfortable borrowing money from your relatives? In what situation? How much? 3. If you borrowed a dollar from a classmate, how soon would you returned the money? **4.** Ask a man: How would you feel if your wife earned more money than you? Ask a woman: How would you feel if you earned more money than your husband? 5. When you want to buy an expensive item like a car, do you pay the listed price or do you bargain for a lower price? 6. When you buy something expensive, do you pay for the whole thing at one time or do you prefer to make payments pay a little each month? 7. Do you think children should receive money (an allowance) from their parents to spend as they like? At what age should they begin receiving it?

# Lecture 7

# Chapter **4**

# **Jobs and Professions**

#### Connecting to the topic

- 1. Describe this man's job. What does he do every day?
- **2.** What is your ideal job? Why?
- 3. What do you need to do to get your ideal job?

#### Part 1 Conversation: Finding a Job

#### ✤ Before You Listen

In the next conversation, Jeff, Andrew and Lee talk about jobs.

Jeff looks for a job in the classified ads.

The classified ads jobs openings.

- 1 Prelistening Questions Discuss these questions with your classmates.
- **1.** Andrew is a teacher; Jeff plays in a football team; Lee is an international student. What job-related problems might each of them have?
- 2. Look at the picture. What are classified ads? Why do you think Jeff is reading them?
- 3. How do people in your home country find jobs?
- 4. Have you ever had a job? What was your first job?

2 Previewing Vocabulary Listen to the underlined words and phrases from the conversation. Then use the context to match them with their definitions.

#### Sentences

- tonight.
- 2. He has two jobs because he is **B.** terrible (slang) supporting his mother.
- **3.** He spends a lot of time playing football.
- 4. \_\_\_\_\_ A: How was your day today? B: It was the worst
- 5. The students complained about the bad food in the cafeteria.

#### Definitions

- **1.** \_\_\_\_ I'm not <u>in the mood</u> to go to a movie **A.** to say that you are unhappy or angry with someone or something

  - **C.** to pay for (someone's) expenses
  - **D.** (not) to want (to do or to have something)
  - **E.** to use time (doing something)







#### ✤ Listen

3 **Comprehension Questions** Listen to the conversation. You don't need to understand all the words. Just listen for the answers to these questions. After you listen, discuss your answers with a partner.

- 1. Why is Jeff reading the classified ads?
- 2. What kind of job would Jeff prefer?
- **3.** What was Jeff's first job?
- 4. What was the problem with Jeff's first job?
- 5. Why is Andrew unhappy with his job?
- 6. Why can't Lee work in the United States?
- 7. What does Jeff suggest at the end of the conversation?

#### ✤ <u>stress</u>

4 Listening for stressed words Listen to the conversation again. Some of the stressed words are missing. During each pause, repeat the phrase or sentence. Then fill in the missing stressed words.

Lee: Hey, Jeff, what's going \_\_\_\_\_? Jeff: Oh, I'm looking at the \_\_\_\_\_\_ ads. It looks like I have to get a \_\_\_\_\_\_. Lee: I thought you \_\_\_\_\_\_ a job, at a computer store or something. Jeff: Yeah, but that's \_\_\_\_\_\_ time. I need something \_\_\_\_\_\_-time. Lee: Really? But what about \_\_\_\_\_\_? What about your \_\_\_\_\_? How can you work full-time? Jeff: Well, to tell you the \_\_\_\_\_\_. I'm probably going to drop \_\_\_\_\_\_ of school for a while. I'm just not in the \_\_\_\_\_\_ for \_\_\_\_\_ these days. I'd rather spend my time \_\_\_\_\_with my football team. But my father won't \_\_\_\_\_\_ me if I'm not in school.
Lee: I see ... Well, what kind of job do you want to \_\_\_\_\_\_? Jeff: Well ideally, something involving \_\_\_\_\_\_, like in a sports center. But if \_\_\_\_\_ not possible ... I don't know. But whatever I do, it'll be better than my job. Lee: Oh yeah? What was ? Jeff: Believe it or not, the summer after I finished \_\_\_\_\_\_ school I worked at Burger Ranch. Lee: You? In a \_\_\_\_\_\_\_\_\_ -food place? What did you there? Jeff: I was a flipper. You know, I made hamburgers all day long. Lee: That sounds like a pretty \_\_\_\_\_\_ job! \_\_\_\_\_. Jeff: It was the \_\_\_\_\_\_ And I haven't gone inside a Burger Ranch since I \_\_\_\_\_\_ that job. Andrew: Hi, what's so \_\_\_\_\_? Jeff: Do you remember my \_\_\_\_\_ at the Burger Ranch? Andrew: yeah. That was pretty \_\_\_\_\_\_. But actually, it doesn't sound so bad to me right now. Lee: Why, Andrew? What's \_\_\_\_\_\_? Andrew: Oh, I'm just really, really \_\_\_\_\_\_. I'm teaching four different \_\_\_\_\_\_ this term, and \_\_\_\_\_\_ of them are really \_\_\_\_\_\_. Sometimes I think I've been \_\_\_\_\_\_ too long. Lee: How long have you been ? Andrew: Twelve years. Maybe it's time to try something . Lee: Like ? Andrew: Well, I've always wanted to be a \_\_\_\_\_. I could work at home ... Jeff: Oh, \_\_\_\_\_\_ listen to him, Lee. He \_\_\_\_\_\_ talks this way when he's had a bad day at school. At least you \_\_\_\_\_\_ a good \_\_\_\_\_\_, Andrew. Look at me: I'm \_\_\_\_\_\_, and Dad won't \_\_\_\_\_\_ me any more money ... Andrew: Oh, stop If you're so poor, why don't you go to the Burger Ranch? 43

Lee: Listen you two, stop Look	at me! I work at because
I'm an international student.	······································
Jeff: OK, OK. I'm, Andrew. Tell	you what let's go out to n
	you what Let's go out to p
<b>Andrew:</b> But you're! <b>Jeff:</b> All right, pay!	
Check your answers in the listening script in the boo	k pages 274-275. Then read the conversation with two
classmates. Remember that stressed words are louder, hi	gher, and pronounced more clearly than unstressed words
A _ A A	
* <u>Reductions</u>	
<b>5</b> Comparing Unreduced and Reduced Pron	unciation The following sentences are from the
conversation. Listen for the difference between	n unreduced and reduced pronunciation. Repeat
both forms after the speaker.	
Unreduced Pronunciation	Reduced Pronunciation
1. What's going on?	<ol> <li>What's gain' on?</li> </ol>
<ol> <li>I'm probably going to drop out of school for a while.</li> </ol>	<ol> <li>I'm probably <u>gonna</u> drop <u>outa</u> school for a while.</li> </ol>
<b>3.</b> What did you do there?	<b>3.</b> What didja do there?
<b>4.</b> What kind of job do you want to get?	<b>4.</b> What <u>kinda</u> job <u>dya wanna</u> get? Oh, I <u>dunno</u> .
5. Oh, I don't know.	5. If you're so poor, why <u>doncha</u> go back <u>ta</u> the
<b>6.</b> If you're so poor, why don't you go back to	Burger Ranch?
the Burger Ranch?	
5	
6 listening for Reductions Listen to the followi	ing conversation. It contains reduced forms. Write
the unreduced forms of the missing words in the	

Manager: I'm	ask you some questions, OK? What ask you some questions, OK? What	
jobs have you had?		
Applicant: Mostly factory j	obs. The last five years I worked in a plastics factory.	
Manager:	do there?	
Applicant:	cut sheets of plastic.	
Manager:	do here?	
Applicant:	I'll do anything. I'm good with my hands and I'm a hard worker.	
Manager: Why	fill out an application in the office. It looks like we're	

Applicant: Thanks.

Check your answers in the listening script in the book page 275. Then read the conversation with a partner. Try to use reduced forms.

\_\_\_\_\_ have an opening next week. I'll call you.

### ✤ After You Listen

7 **Reviewing Vocabulary** Work in pairs to practice the new vocabulary. Student A should look at the book page 248. Student B should look at the book page 256.

#### Using Language Functions

#### APOLOGIZING AND RECONCILING

At the end of the conversation, Jeff and Andrew have a short argument It ends like this:

**Lee:** Listen you two, stop arguing. Look at me! I can't work at all because I'm an international student **Jeff:** OK, OK. I'm sorry, Andrew. Tell you what. Let's go out to dinner. I'll pay.

Notice that Jeff does two things. First he apologizes to Andrew. He says, "I'm sorry." Then he reconciles with him. This means that he offers to do something nice for him to take him out to dinner-so that he will not be angry anymore. Here are some expressions you can use to apologize:

- I'm sorry.
- I apologize.
- (Please) Forgive me.

8 Role-Play Prepare short conversations with a partner for the following situations. Take turns apologizing and reconciling. Then role-play one of the situations for the class.

- **1.** You forgot your best friend's birthday.
- **2.** You carne to work late. As you carne in, your boss was standing by the door waiting for you. Your boss is angry.
- **3.** You had a loud Party in your apartment, and your neighbor is very upset with you.
- **4.** While arguing with your roommate, you called him or her "stupid" and slammed the door on your way out of the room.

9 Discussion Work in groups of three or four and discuss the following questions.

- In the conversation, Lee complains that he can't work because he is an international student This is the law in the United States.
  - Do you think this law is fair? What might be the reasons for this law?
  - If you were a student in the United States and needed money, what would you do?
- **2.** After twelve years of teaching, Andrew is thinking about changing careers. This is not unusual in the United States and Canada.
  - Is it easy for people to change careers in other countries?
  - Why do you think it is more common in the United States than in other places?
  - If, after working for several years, you discovered that you hated your career, what would you do?
- **3.** In North America, it is very common for people to go to college and have jobs at the same time.
  - Do you think this is common in other countries?
  - Do you or any of your friends have jobs right now? What kind?



# Lecture 8

#### Part 2 Lecture: Changes in the U.S, Job Market

#### Before You Listen

In the following lecture, a job counselor is speaking to a group of students J about changes in the U.S. job market and future job possibilities

1 Prelistening Discussion Study the table and answer the questions that follow.

#### Fastest Growing Occupations, 2002-2012

Job	Percent Change	Salary Rank <sup>1</sup>	Training needed Post-High School <sup>2</sup>
1. Medical assistants	59%	3	On the job
2. Network systems and data communications analysts	57%	1	B.A.
<b>3.</b> Physician's assistants	49%	1	B.A.
4. Home health aides	48%	4	On the job
5. Computer software engineers, applications	46%	1	B.A.
6. Computer software engineers, systems software	45%	1	B.A.
7. Fitness trainers and aerobics instructors	44%	3	Vocational
8. Database administrators	44%	1	B.A.
9. Veterinary technologists and technicians	44%	3	Associate degree
10. Hazardous materials removal workers	43%	2	On the job
11. Dental hygienists	43%	1	Associate degree
12. personal and home care aides	40%	4	On the job
13. Computer systems analysts	39%	1	BA
14. Environmental engineers	38%	1	BA
15. Postsecondary teachers	38%	1	M.A. or Ph.D.
16. Network and computer systems administrators	37%	1	BA
17. Preschool teachers, except special education	36%	4	Vocational
<b>18.</b> Computer and information systems managers	36%	1	BA or higher
19. Physical therapists	35%	1	MA
20. Occupational therapists	35%	1	BA

Jobs are divided into four groups according to salary, Number 1 means a salary in the top 25 percent, and so on.
 Associate degree means a diploma from a two-year community college. On the job means no previous training or education is needed. Vocational refers to schools that offer training in nonacademic fields.
 Source: "Fastest Growing Occupations, 2002-2012," U.S. Department of Labor

- 1. What information is given in this table?
- 2. What years are covered?
- 3. The table has four columns. What information is given in each one?
- 4. What job do you hope to have in the future? Is it on this list?
- 5. Which jobs require a college education?
- 6. Which jobs have the highest salaries?



**Previewing vocabulary** Listen to these words and phrases from the lecture. Check ( $\mathbf{V}$ ) the ones you think you know. Discuss their meanings with a partner. Check the other words and phrases later as you learn them

#### Nouns

- $\circ$  automation
- $\circ$  bottom line
- category
- $\circ$  competition
- o economy
- o health care
- o illness

- o job market
- o labor costs
- o manufacturing
- $\circ$  rank
- o salary
- o service
- o trend

#### Listen

#### ✤ <u>Strategy</u>

#### **Taking Notes on Causes and Effects**

To understand the main points in the lecture, you need to recognize the relationship between causes (reasons) and effects (results). Study the examples below. Notice that sometimes the cause is mentioned first, and other times the effect is first. In some sentences the order can be switched. Many people use arrows in notes to indicate cause and effect. <u>For example,</u>

 $X \rightarrow Y$  means that X causes Y. In other words, X is the cause and Y is the effect.

#### **Examples with Cause First**

Because of/due to robots, the number of factory jobs has decreased.

Because/since robots are cheaper than human workers, factories are using more robots.

Human workers cannot work 24 hours a day ; as a result, /therefore, more and more factories are using robots.

Labor costs are cheaper in Asia, so many American factories are moving there.

#### **Examples with Effect First**

The number of factory jobs decreased **because of/due to** robots.

Factories are using more robots **because/since** they are cheaper than human workers.

The (first, second, main, etc.) cause of/reason for unemployment is automation

**3** Taking Notes on cause-and-Effect statements Take notes on each sentence from the Strategy Box above. Remember to abbreviate, use symbols, and write key words only. compare notes with a classmate.

1	
2	
3	
4	
5	
6	
7	

- Verb
  - o grow by X%

**Creating Abbreviations** Following are key words from the lecture. Create abbreviations or symbols for them before you listen

Words	Abbreviations
economy	
manufacturing	
service	
technology	
number	
million	
medical	
computer	
percent	
Bachelor of Arts	
the lecture and tak <b>Example</b> You hear: "In many You write: <i>automat</i> <b>1.</b>	Taking Notes on Causes and Effects Listen to cause-and-effect statements from         e notes. You will hear each statement twice. $r$ cases, automation causes unemployment." $ion \rightarrow unemp$ .
6 Taking Notes of from the lecture ar 1.	on Statistics Review "Taking Notes on Statistics" on page 21 . Listen to sentences nd take notes. You will hear each sentence twice.
3.	
	th a partner. Try to repeat the sentences by using your partner's notes .
Listen specifically f <b>part 1</b>	isten to the lecture and take notes in the best way you can. Use your own paper. or the following information:
<ul><li>How has the</li><li>Why?</li></ul>	e U.S. job market changed?

<ul> <li>Part 2</li> <li>What are three categories of fast-growing occupations between 2002 and 2012?</li> </ul>
<ul> <li>What should people do in order to get high-paying jobs?</li> </ul>
8 <b>Outlining the Lecture</b> complete the outline with the information from Activities 3 through 7. Listen again if necessary.
The Changing Us. Job Market Part 1
I. 2 questions this lec. will answer.
A B
<ul> <li>II. History Last 100 yrs. change in US. labor market: from to economy</li> <li>A. Definitions</li> </ul>
1
2
<i>eg</i>
5 <u> </u>
III. Reasons for 🖌 in manuf. jobs
A
<i>B</i>
1.stat
2
<i>IV</i>
• · · · ·
A. stat
Part 2
V. Fastest growing service jobs
A
2. Reasons
—
<i>B</i>
1. eg
2. Stat
С
1. eg
2. Reason
VI. Educ requirement for good jobs
49

#### ✤ After You Listen

- 9 Discussing the lecture Use your notes and experience to discuss the following questions
- **1.** What is the difference between a service economy and a manufacturing economy? Give examples of jobs in each category.
- 2. How has the American job market changed? What are two reasons for this change?
- 3. Why will there be more health care jobs in the future?
- **4.** How much will the computer industry grow in the next ten years? What kind of jobs will there be?
- 5. What are examples of jobs in the category of personal care service? Why is the number of these jobs increasing?
- 6. Look at the list of Fastest Growing Occupations, 2002-2012 on page 46. Which of these jobs would you like to have? What do you need to do to prepare yourself for this job?

**10 Reviewing vocabulary** use vocabulary from the box to complete the summary of the lecture.

(			
automation	economy	salary	
bottom line	health care	service	
categories	labor costs	trend	
competition	manufacturing		
	6		)

One hundred years ago, the United States had a \_\_\_\_\_\_ economy. This meant that most people made things by hand or machine. In contrast, today the United States has a \_\_\_\_\_\_ economy, in which workers provide services instead of making products. The United States has lost a lot of manufacturing jobs, and it is certain that this \_\_\_\_\_\_ will continue in the future.

There are several reasons for this important change in the U.S. \_\_\_\_\_\_. The first is \_\_\_\_\_\_\_. It is cheaper to use machines than human workers in factories. Another reason is \_\_\_\_\_\_

\_\_\_\_\_\_ from foreign countries where \_\_\_\_\_\_ are lower than in the United States. Therefore, many products that used to be manufactured in the United States are now made overseas.

What will the good jobs of the future be? Over the next ten years, the fastest growing occupations will be in three \_\_\_\_\_\_, computers, and personal care and services. Many of these jobs will not pay very well, however. If you want to get a good job with a high\_\_\_\_\_\_, the \_\_\_\_\_\_ is this: Get a good education.

### On the Spot!

**11** What Would You Do? Read the situation and follow the instructions.

#### Situation

A new supermarket is opening in your neighborhood, The company needs to hire four people for job openings immediately, The jobs are: manager, checker<sup>1</sup>, stock clerk<sup>2</sup>, and butcher<sup>3</sup>. You are going to role-play job interviews for these people.

- **1.** Choose four people to be interviewers. Each interviewer will interview the applicants for one of the jobs available.
- **2.** All other students will play the role of job applicants. The teacher will tell you which position you are applying for.
- **3.** Go to page 260 in the book to find the information you need for your role. Learn it well so that you don't have to read it during your interview. You can add information during your interview if you want to.
- **4.** Your teacher will divide the class into four groups. Each group will consist of an interviewer and all the interviewees for that job, The interviewers will interview each interviewee for five minutes. The four groups should have their interviews at the same time. (You can listen to other groups while you wait to be interviewed. Don't listen to your own group's interviews.)
- **5.** After all the interviews are finished, the interviewers will report to the class. They will tell which applicant they picked for the job and why they chose that person .



A checker and shoppers at a supermarket

-----

**1 A checker** is the same thing as a cashier or a checkout clerk.

**2** Stock clerks put new merchandise on the shelves of a supermarket. They often work at night.

**3 A butcher** cuts and prepares meat.

#### Part 3 Strategies for Better Listening and speaking

#### \* Getting Meaning From Context









**Prelistening Questions** Look at the pictures on page 51 and the list of occupations in the Focus on Testing box below. For each job, answer these questions:

- **1.** What does this person do?
- 2. What education or training is needed for this job?
- 3. Would you enjoy doing this job? Why or why not?

#### \* Focus on Testing

**Using Context Clues** Many tests such as the TOEFL <sup>®</sup> iBT measure your academic listening and speaking abilities. This activity, and others in the book, will develop your social and academic conversation skills, and provide a foundation for success on a variety of standardized tests.lhe following conversations take place at work.

- **1.** Listen to the first part of each conversation.
- **2.** After each conversation, stop the recording. Write the letter of each speaker's job in the blank.
- 3. In the Clues column, write the words that helped you choose your answer.
- **4.** Listen to the next part of the conversation to hear the correct answer.

#### Occupation

a. architect

**c.** accountant

d. restaurant host

e. dentist

- g. receptionist
- h. tailor
- i. electrician

# Questions

Clues

**f.** police officer

1. 1. What's the speaker's job?

**b.** computer programmer

- What's the speaker's job?
   What's the speaker's job?
- **3.** 1. What's the speaker's job?
- **4.** 1. What's the speaker's job?
- 5. 1. What's the speaker's job?

**Game: Twenty Questions** In this game, one person thinks of a job but does not tell the class what it is. The class tries to guess by asking a maximum of 20 Yes or No questions.

#### Examples

"Can you do this job outdoors?"

"Is a college education necessary for this job?" "Is this job normally well-paid?"

The student who correctly guesses the occupation wins. If no one guesses after 20 questions, the same person leads another round.

#### ✤ Focused Listening

# UNDERSTANDING THE INTONATION OF TAG QUESTIONS

When people need information or don't know something, they normally ask a question. For example, "Are you from China?" However, when English speakers think they know the answer to a question, but they aren't sure, they often form tag questions with *rising intonation*:

You're from China, aren't you? You speak Chinese, don't you? The rising intonation means that the person is asking for information.

In contrast, it is also possible to form tag questions with falling intonation, like this:

It's nice weather, today, isn't it? That test was hard, wasn't it? Tag questions with falling intonation are not real questions. When people ask these kinds of questions, they expect agreement. The tag is a way of making conversation or small talk.

**3** Recognizing the Intonation of Tag Questions Listen to these ten tag questions. Decide if they are real questions (if the speaker is really asking for information) or if the speaker is just looking tor agreement. Put a check ( $\mathbf{V}$ ) in the correct column.

Question	<b>Real Question</b>	Expecting Agreement
1.		
2.		
3.		
4.		
5.		
6.		
7.		
8.		
9.		
10.		

#### Using Language Functions

ANSWERING NEGATIVE TAG QUESTIONS

In Activity 3, the main verb in each sentence was affirmative, and the verb in the tag question was negative. Here is the proper way to answer such questions:

Tag with rising intonation:	Meaning of answer:
<b>A:</b> You're from China, aren't you? <b>B:</b> Yes, I am.	Speaker A is correct Speaker B is from China.
<ul><li>A: We have homework tonight, don't we?</li><li>B: No, we don't.</li></ul>	Speaker A is mistaken, so Speaker B is correct.
Tag with falling intonation:	Meaning of answer:
<b>A:</b> It's really cold today, isn't it? <b>B:</b> Yes, and I don't have a jacket.	Speaker B agrees with Speaker A

4 Asking And Answering Negative Tag questions Work in pairs. Student A should look at the book page 248. Student B should look at the book page 256. Complete the statements in your box and add negative tag questions and listen for your partner's answers. **Example:** 

A: This is your cell phone, isn't it? { rising intonation}B: No, it's Kathy's

#### Part 4 Real-World Task: A Homemaker's Typical Day

#### Before You Listen

Prelistening Discussion Answer the questions with a small group.

- 1. Do you think managing a house and children is a job? Why or why not?
- 2. It is estimated that homemakers work as many as 60 hours a week. Is (or was) your mother or father a full-time homemaker? How many hours does/did she or he work each week?
- **3.** Make a list of skills that a homemaker needs to have, such as cooking and financial planning.


**Previewing Vocabulary** Listen to these idioms related to work in the home. Discuss their meanings. Write the meaning of each item. (The words make and do are often used in these kinds of idioms.)

Idiom	Meaning	
to make (breakfast, lunch, dinner)		
to do the dishes		
to make the beds		
to balance the family budget		
to do the laundry		
to water the lawn (garden)		
to shop for groceries		

**3 Predicting** The pictures in Activity 4 on page 54 show a typical day in the life of an American family. The pictures are not in the correct order. With a partner, look at each picture and use the vocabulary from Activity 2 to describe what is happening. Then try to predict the order of the pictures.

# ✤ Listen

4 Sequencing Events Listen to the man describe his day. Write numbers under the pictures to show the order in which each activity occurred. If two things happened at the same time, give them the same number. Pay attention to time words (before, after, during etc.) and verb tenses. (Note: Only some of the activities are shown in the pictures.) Then compare answers with a partner.



54

#### ✤ After You Listen

- 5 **Discussion** Discuss the following questions in small groups.
  - 1. Which tasks does the man do? Who does or did these things in your family?
  - 2. Which tasks does the man's wife do? How does this compare to your family?
  - 3. Would you like to have this man's life? Why or why not?

#### ✤ <u>Strategy</u>

#### Graphic Organizer: Matrix Diagram

A matrix diagram organizes information about two or more characteristics of two or more topics. You can use a matrix diagram to compare these characteristics or to show them clearly so that you can study or discuss them easily. You will use a matrix diagram in Activity 6.

# 6 Talking About "Men's" and "Women's" Jobs

 Following is a list of jobs. Put a check (√) in the column that describes the traditional thinking of people from your culture. Put an (X) in the column that describes your thinking.

dol	Men	Women	Both
computer programmer			
nurse			
architect			
college professor			
bus driver			
film director			
police officer			
computer software salesperson			
mail carrier			
lawyer			
pilot			
administrative assistant			
manager of a company			
telephone repairperson			
firefighter			
diplomat			
farmer			

- 2. Work in small groups and compare your chart. Discuss the differences between attitudes in different countries. Also, explain difference between your opinion and the traditional opinion of people from your culture.
- 3. While traveling or living in new countries, have you been surprised to see women doing what were traditionally men's jobs or vice versa? Where? What kinds of jobs?



7 Interview someone outside of class about his or her work experience. Work in small groups. Add to the list of the following interview questions.

- **1.** What do you do?
- 2. How long have you been working at you present job?
- 3. How many jobs have you had in your life?

)
)

5.	
6.	
7.	
8.	
9.	

Prepare a short oral report about your interview. Tell about the person you interviewed and the most interesting things you learned about him or her.

#### You may begin your report like this:

"I interviewed Mr. Richard Baldwin. He works as the student advisor at the English Language Center. He has worked in this job for eight years. Mr. Baldwin had many other jobs before this one. The worst job was in college, when he worked as a dishwasher in the cafeteria...."



# Lecture 9

Chapter **5** 

# Lifestyle Around the World

#### Connecting to the topic

- 1. Describe the relationship of the man and the boy.
- 2. Where are they? what is the man doing? What is the boy doing? Imagine a typical day for this man. How is it different from a typical day for your parents when you were a child?

#### Part 1 Conversation: A Single Parent

#### ✤ Before You Listen

In the following conversation, a neighbor comes over to ask Alicia for a favor.

1 Prelistening Questions Discuss these questions with your classmates.

- 1. What does it mean to "ask someone for a favor"? Give an example.
- 2. What is a single parent?
- 3. What kinds of challenges do you think single parents face?

**Previewing Vocabulary** Listen to the underlined expressions from the conversation. Then use the context to match them with their definitions.

#### Sentences

- 1. \_\_\_\_\_ I will look into your problem as soon as I have time.
- 2. \_\_\_\_ If I don't take off right this minute, I'm going to miss my bus.
- **3.** \_\_\_\_ My mother is very old-fashioned. She doesn't like new ideas.
- **4.** \_\_\_\_\_ Time is running out for me to finish this paper. It's due tomorrow!
- **5.** \_\_\_\_ My mother is sick. I want to check up on her on my way home from work.

#### Definitions

- A. to see if someone is OK
- **B.** not modern
- **C.** to find information about something
- D. to end
- E. to leave

#### ✤ Listen

3 Comprehension Questions Close your book as you listen to the conversation.

- Listen for the answers to these questions. After you listen, discuss your answers with a partner.
- 1. What does Sharon want from Alicia? Why?
- 2. What surprised Mari about Sharon?
- 3. How does Mari feel about bringing up a child alone, without help from relatives?





#### ✤ <u>Stress</u>

TWO- AND THREE-WORD VERBS

Many verbs in English consist of two or three words. The first word is a verb and the second and third words are usually prepositions. In most of these verbs, the second word receives the stress. Listen to these examples:

The plane **took off** at seven o'clock.

John **checked up on** his mother.

Please **drop** me **off** at the corner.

4 Listening for Stressed Words (part I) Listen to the following sentences from the conversation. They contain two- and three-word verbs. During each pause, repeat the sentence; then fill in the missing stressed words

- 1. Come on \_
- 2. They want me to look \_\_\_\_\_\_ a computer problem right away.
- 3. If he wakes \_\_\_\_\_\_, just give him a bottle.
- 4. Listen, I've got to take \_\_\_\_\_
- 5. Thanks so much for helping me \_\_\_\_
- 6. I take \_\_\_\_\_\_ of him from time to time when Sharon's busy.
- 7. She and her husband were worried that time was running \_\_\_\_\_\_
- 8. I could never bring \_\_\_\_\_\_ a baby by myself.
- 9. I'd better check \_\_\_\_\_\_ on Joey.

Compare answers and discuss the meaning of the two- and three-word verbs with a partner. Then take turns reading the sentences using the correct stress.

<b>5</b> Listening for Stres	sed Words (part II) Now listen to part of the conversation again. Some of the
stressed words are m	issing. During each pause, repeat the phrase or sentence. Then fill in the
missing stressed words	•
Mari: Hey, I didn't know	w that you liked looking after
Alicia: Well Joey is	I take care of him from time to time when Sharon's
And then	_ does favors for in return. Like last week she lent me her
Mari: And her	? Is he
Alicia: She's	actually.
Mari: Really?	
Alicia:,	I think she's being a mother.
Nancy: Hi!	
Mari/Alicia: Hi.	
Nancy: Uh,	were you talking about?
Alicia: That my	, Sharon, is very happy to have a
Nancy: Oh yeah. She a	nd her husband were that was running out. You know, like,
what if they was running	ng out. You know, like, what if they had a baby?
Mari: Maybe I'm	, but I couldbring up a baby by
I think it	would be so difficult
	58

Nancy: Yeah, raising a \_\_\_\_\_\_ is tough. I'm really \_\_\_\_\_\_ I met Andrew.

Mari: And, if you have a baby, you'll have \_\_\_\_\_\_ to help you with \_\_\_\_\_\_ Alicia: We'll see. Speaking of babysitting, I'd \_\_\_\_\_\_ check up on Joey.

Check your answers using the listening script in the book pages 278-279. Then read the conversation with two classmates. Pronounce stressed words louder, higher, and more clearly than unstressed words.

#### \* <u>Reductions</u>

• Sometimes the letter h is not pronounced at the beginning of English words.

Example

give him  $\rightarrow$  give im

Where has he been?  $\rightarrow$  Where <u>as e</u> been?

The letter *h* is often <u>not</u> pronounced when

- a word unstressed (such as him, her, has) and
- it doesn't come at the beginning of a phrase or sentence.

### Compare:

- Unreduced: is he asleep? Reduced: Is <u>e</u> asleep?
- 2. Unreduced: The children have gone. Reduced: The children <u>uv</u> gone.
- **3.** Unreduced: Here's the newspaper.

The h is not dropped because it is at the beginning of the sentence.

In a few words, like honest and hour, the h is never pronounced had a baby?

**6** Listening for Reductions Listen to the following sentences from the conversation. Repeat them after the speaker. Draw a slash (/) through any h sounds that are dropped.

# Example:

Is he asleep?

- 1. If he wakes up, just give him a bottle.
- 2. Thanks so much for helping me out.
- 3. I take care of him from time to time when Sharon's busy.
- 4. And, her husband?
- 5. Hi!
- 6. You'll have Alicia to help you with babysitting.

# ★ After You Listen

**Using Vocabulary** Work in pairs to practice the new vocabulary. Student A should look at the book page 248. Student B should look at the book page 256.

Discuss your answers to the following questions with a partner.

- Do you sometimes argue with your parents because you think their ideas are <u>old-fashioned</u>? Give examples.
- 2. Do you often <u>run out</u> of time in exams?
- 3. Would you look into working as a day care provider? Why or why not?

#### Using language Functions

ASKING FOR HELP OR A FAVOR

In the conversation, Sharon asks Alicia for a favor, and Alicia agrees.

**Sharon:** Can you do me a big favor? Would you mind watching Joey until I get back? **Alicia:** Sure, no problem.

Sometimes it is necessary to say no when someone asks for help or a favor. In that case, we usually apologize and give a reason why we cannot help.

For example, Alicia might have said, "I'm really sorry, Sharon, but I have to go to work now."

The following expressions are used for talking about favors.

Asking for a Favor Responding		sponding
	Yes	No
Can/could you do me	Sure./Yes./OK.	I'm sorry, but
a (small/big) favor?	Yeah./Of course.	I'd like to, but
		I wish I could, but
Can/could I ask you	Sure, what do you need?	
for a favor?		Let me think about it.
	I'd be glad to.	I really can't.
Will/can/could you + verb?		
Could you give me a hand		
(with something)?		
Can/could you help me		
with (something)?		
with (Something):		
would you mind verb + -ing?	No, not at all. *	
* The answer "No, not at all" m	eans that the speaker doesn't m	ind doing something.
In other words, the speaker agr	ees to do it.	

8 Asking for a Favor Work in pairs to practice asking for help and responding. Student A should look at the book page 249. Student B should look at the book page 257.

9 Role-Play Work in pairs to practice asking for help and responding. Take turns, using the situations below. Then role-play one of the situations for the class.

- **1.** Ask a classmate if you can copy his or her lecture notes because you were absent.
- 2. Ask your neighbor if she can feed your cat for three days while you are out of town.
- **3.** Ask a co-worker if you can borrow five dollars until you have a chance to get some cash.
- **4.** Ask your brother if you can live with him and his wife for the next three months so that you can save some money to go on vacation with your friends.
- 5. Ask a friend if you can borrow his or her favorite sweater to wear on a very special evening.
- 6. In a crowded movie theater, ask the person sitting next to you if he or she will change seats with you because the person sitting in front of you is very tall.

In groups, discuss whether you would feel comfortable asking for favors in these situations.



#### Lecture 10

#### Part 2 Lecture: Changes in the American Family

#### ✤ Before You Listen

This lecture is about changes in the American family and how some businesses are responding to those changes .



1 Prelistening Discussion Discuss these questions in small groups.

- **1.** LOOK at the photos of the two families. Describe the family member and their lifestyles. When do you think each photo was taken?
- **2.** Based on the photos, how do you think the "typical" American family has changed since the 1950s?
- 3. How are families changing in your community? Why?

**Previewing Vocabulary** Listen to these words and phrases from the lecture. Check ( $\mathbf{V}$ ) the ones you think you know. Discuss their meanings with a partner. Check the other words and phrases later as you learn them.

61

Adjective

o flexible

#### Nouns

- $\circ$  cost of living
- o day care center
- o flexibility
- o homemaker
- o maternity leave
- $\circ$  opportunity
- $\circ$  policy
- ✤ Listen
- ✤ <u>Strategy</u>

#### **Taking Notes on Examples**

In English there are many expressions to signal examples. Here are a few:

Foe example, .....

For instance, .....

As an example, .....

..... such as .....

To give (one) example, .....

In notes, people often use the abbreviation e.g. to indicate an example.,

- .
- o benefit
- can/can't afford
- transfer
   volunteer

Verbs

**3** Taking Notes on Examples You will hear statements supported by examples. Notes for the statements are below. Listen and take notes on the missing examples. Be sure to indent the examples and use abbreviations, symbols, and key words. You will hear each item twice.

1. Today women are working. in profs. not open 30-40 yrs. Ago

- 2. Now most Am. homes no full-time homemaker > new probs **3.** Some co's, give new parents pd. vacation. Exchange notes with a classmate. Use your partner's notes to try to restate the information you heard. 4 Taking Notes (part I) Listen to the first part of the lecture and take notes in the best way you can. use your own paper. Listen specifically for this information: 1. How has the American family changed? What is the biggest change? 2. What's the main reason for this change? 5 Outlining the Lecture Here is a sample outline of the first part of the lecture. use your notes from Activities 3 and 4 to fill in the missing information. Remember to use abbreviations and symbols. Listen again if necessary. Children having lunch at a day care center Topic: Changes in the American Family I. 'Typical' Am. fam **A.** 1950s: **B.** Changes today: 1. \_\_\_\_\_ 2. \_\_\_\_\_ 3. \_\_\_\_ *Stats:*\_\_\_\_\_ Reasons: New problems: \_\_\_\_\_ 6 Taking Notes (Part II) Listen to the second part of the lecture. Continue taking notes on your own paper. After listening, use your notes to fill in the missing information below. **II.** Company policies/programs: *A*. **B.** If co. transfers worker. Co finds job for husb/wife С. \_\_\_\_\_ D. \_\_\_\_\_
  - 62

Cancl:

*E*.

#### ✤ After You Listen

7 **Discussing the Lecture** Discuss the following questions about the lecture and your own experiences. Refer to your notes as necessary.

- 1. In the U.S., why are more and more mothers in two-parent families working these days? (Give two reasons.) How does this compare with what is happening in your home country?
- 2. With both mothers and fathers working, what new problems do families in the U.S. have?
- **3.** Review the five programs and policies that some U.S. businesses have introduced to help working parents. For each program or policy, talk about the advantages and disadvantages (a) to workers, (b) to employers.
- 4. Why don't all U.s. companies offer these programs to their employees?
- 5. Of the five programs and policies, which one would be the most useful for you and your family?

8 **Reviewing Vocabulary** Work in small groups. Look back at the vocabulary list in Activity 2 on page 61. Quiz each other on the terms and their meanings

#### On the Spot!

9 What would You DO? Read the following story from the Los Angeles Times newspaper. In small groups. Discuss the questions that follow.

#### Husband sues Wife over Housework

Tokyo-A 33-year-old Japanese woman divorced her husband after he demanded that every day she cook him breakfast, iron his pants, and clean the house. The woman worked full time, but the husband said it was the wife's job to do all the housework.

The husband, a 35-year-old public servant, filed a lawsuit demanding that the wife pay him about \$38,000 because she did not live up to her end of the marriage arrangement.<sup>1</sup>

1. If you were the judge in this case, what would you decide? Do you agree with the wife or the husband? Why? (To find out what really happened, turn to page 261 in the book.)

The newspaper article continues:

Increasingly, young [Japanese] women delay marriage or even refuse t get married because of the long-established expectations that women alone should raise the children and take care of the housework. Surveys show the average age at which Japanese women marry has risen to 27, with a increasing number now deciding not to tie the knot<sup>2</sup> at all.

Source: Los Angeles Times

1 She did not do the things that her husband expected her to do. 2 to get married

- 2. Compare the situation of Japanese women and women in other countries. Are women in other countries getting married later? Why?
- **3.** In your opinion, whose job is it to take care of children and do housework? Why?





#### Part 3 Strategies for Better Listening and Speaking

#### Focused Listening

#### LINKING

In writing, words are separated by spaces. In speech, words are usually separated by pauses. However, sometimes words don't have pauses between them. The words are *linked*, or connected. *Example Please put it in a box.* > *Please pudidinabox.* 

#### Words are linked according to the following rules:

**1.** In a phrase, when a word ends in a consonant sound and the next word starts with a vowel sound, the two words are linked. For example:

an\_eye where\_are run\_out\_of put\_in\_a\_box

- If a word ends in the vowel sounds /iy/ as in me, /ey/ as in say, /ay/ as in eye, or /oy/ as in boy, and the next word starts with a vowel, the words are linked with the sound /y/.
   For example: the-end of say-it my-aunt enjoy-it
- If a word ends in the vowel sounds /uw/ as in you, /ow/ as in show, or /aw/ as in how, and the next word starts with a vowel, the words are linked with the sound /W/.
   For example: you-are late show-us how-are you

**Note:** Don't try to memorize these rules. If you practice listening to English a lot, you will learn the rules naturally

1 Pronouncing linked Phrases Listen and repeat the linked phrases.

#### Rule 1: Consonant sound + vowel

- 1. fifty dollars\_a month
- 2. the check\_is late
- 3. care\_about
- 4. in\_an\_apartment
- 5. get\_a job

#### Rule 2: Vowel + vowel

- 6. the\_end of (the month)
- 7. people my\_own age
- 8. come see\_us
- 9. no way\_out
- **10.** the toy\_is broken

#### Rule 3: vowel /uw/, /ow/, or /aw/ + vowel

11.grow\_up
12.go\_on
13.who\_ is it
14.now\_it's ready
15.new\_art



# 2 **Pronouncing Sentences** Listen and repeat these sentences. Notice the stress, intonation, linking, reductions, and pauses.

- 1. I usually get up at 7 A.M., but today my alarm clock didn't go off.
- 2. At 8 A.M., I woke up in a panic. My first class was at 8:30! I couldn't be absent because we were having a test.
- **3.** I jumped out of bed and got dressed in two minutes.
- **4.** Then I ran out of the house, jumped in my car, and drove off.
- 5. Luckily, I found a parking spot and made it to class by 8:40.
- 6. I was out of breath and sweating.
- **7.** A few people looked at me curiously.
- 8. Luckily, no one noticed that I wasn't wearing any shoes.

With a partner, take turns reading the sentences again. Pay attention to stress, intonation, linking, reductions, and pauses.

#### Getting Meaning from Context

#### **Focus on Testing**

**Using Context Clues** Many tests such as the TOEFL<sup>®</sup> iBT measure your academic listening and speaking abilities. This activity, and others in the book, will develop your social and academic conversation skills, and provide a foundation for success on a variety of standardized tests. You're going to hear several people

talking about their lifestyles.

- **1.** Listen to the beginning of each passage.
- **2.** Listen to an incomplete statement. stop the recording and choose the best way to complete the statement.
- **3.** In the **Clues** column, write the words that helped you choose your answer.
- **4.** Listen to the last part of each passage to hear the correct answer.

Answers	Clues
A. a factory worker	
B. a retired person	
C. a landlord	
<b>D.</b> a fashion model	
<b>A.</b> the police	
B. her teachers	
<b>C.</b> her friends	
<b>D.</b> her parents	
A. with his parents	
<b>B.</b> in a college dormitory	
C. alone	
<b>D.</b> with roommates	
A. a retirement home	
<b>B.</b> a house with friends	
C. an apartment	
<b>D.</b> her son's house	

3 **Discussing Lifestyles** DO you know any people like those in the recording? If yes, tell about their lifestyles and their problems or difficulties. Tell about the following and answer the questions below.

- a retired man living on Social security (money that retired people receive each month from the U.S. government)
- a teenage girl who feels that her parents treat her like a baby
- a young man who lost his job and moved back into his parents' house
- an elderly person living in a retirement home
- As a teenager, how is/was your relationship with your parents? Do/Did you ever feel that your parents treat/treated you like a baby?
- 2. In your opinion, is it the government's responsibility to take care of people when they retire? If not, whose responsibility is it?



Senior citizens in a retirement home

#### Part 4 Real-World Task: using Numbers, percentages! Graphs

In this section you are going to compare lifestyles in different countries.

In Chapter 2, page 21, you practiced taking notes on statistics. Review the vocabulary from that page. In this section you will continue learning how to talk about numbers and percentages.

#### ✤ Before You Listen

#### NUMBERS AND PERCENTAGES

Read the following sentences with numbers and percentages. Pay close attention to prepositions.

- 1. seventy-five percent of U.S. women are married by age 30.
- 2. By age 30, 75 percent of women in the United States have been married.
- **3.** By 2020, the percentage **of** elderly people in Japan will grow **from** 19 percent **to** 25 percent.
- 4. The number of unmarried Korean women in their 30s rose from 0.5 percent to 10.7 percent.
- 5. China's divorce rate went up by 21.2 percent in 2004.
- 6. The number of children declined to 1.6 (pronounced "one point six") per family.

1 Prelistening Discussion Discuss the following questions about your community.

- 1. In the last 50 years, has the number of working women increased, decreased, or stayed the same?
- 2. Is the divorce rate increasing or decreasing?
- 3. With whom do older people usually live?

#### \* Listen

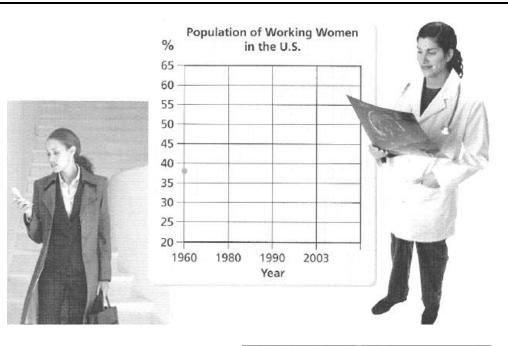
#### ✤ <u>Strategy</u>

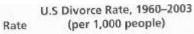
#### Graphic Organizer: line Graph

A line graph can help you understand change or growth. For example, it can show changes in things like divorce rates or salaries over a period of time.

# 2 Completing Line Graphs


- **1.** Here are three incomplete line graphs. Listen to the information and complete the graphs. The first item is done for you.
- 2. Work with a partner and compare graphs.











#### ✤ <u>After You Listen</u>

**3** Talking About statistics Write five true or false statements based on the information in the graphs. Then take turns saying your statements to one or more partners. If a statement is false, your classmates) should correct it.

#### Example

A. In 2000,20 percent of elderly women lived alone.

**B.** That's false. In 2000,40 percent of elderly women lived alone.

Discuss your answers to the following questions with a partner.

- **1.** Are you surprised by the information you learned from the graphs? Why or why not?
- **2.** What are some possible reasons for the decrease in divorce rates since the 1990s?
- 3. Why do you think more elderly women than men live alone?

#### ✤ Talk It Over

**4 Comparing Lifestyles in Different Countries** The charts on page 68 and 69 are from The World Factbook. They contain information about lifestyles in different countries. However, the charts are not complete. work in groups of three. Each student should look at one chart. Take turns asking and answering questions about the information in your chart. Fill in the missing information as your group members answer your questions.

#### Examples

Q: What was the average life expectancy in France?

A: The life expectancy in France was 79.44 years. (or "almost 80 years.")

**Q:** What was the GDP in Russia?

A: The GDP in Russia was \$8,900.

Q: How many children did the average woman have in Mexico?

A: The average woman had 2.49 children (or "between 2 and 3 children").

Chart A					
Country	# Children per Woman	Life Expectancy	TV Sets per Person	Per Capita GOP <sup>1</sup>	
Korea	1.5	75.5	.4	\$17,800	
United States	2.07	77.43		37,800	
Argentina	2.24	75.7	.3	11,200	
France	1.84	79.44	.6	27,600	
Senegal		56.56	.08	1,600	
Thailand	1.89	71.41	.5	7,400	
Mexico	2.49	74.94	.3	9,000	
Italy	1.27	79.54	.5	26,700	
Saudi Arabia	4.11	75.23	.3	11,800	
China (PRC)	1.69	71.96	.3	5,000	
Egypt	2.95	62.39	.2	4,000	
Iran	2.45	69.76	.1	7,000	
Russia		66.39	.5	8,900	
Japan	1.38		.8	28,200	
Turkey	1.98	72.08	.4		

Chart B					
Country	# Children Life per Expectancy		TV Sets	Per Capita GOP <sup>1</sup>	
country			per		
Korea	1.5	75.5	.4		
United	2.07		1.00	\$37,800	
Argentina	2.24	75.7	.3	11,200	
France	1.84	79.44	.6	27,600	
Senegal	4.84		.08	1,600	
Thailand	1.89	71.41	.5	7,400	
Mexico	2.49	74.94	.3	9,000	
Italy	1.27	79.54	.5	26,700	
Saudi	4.11	75.23	.3	11,800	
China		71.96	.3	5,000	
Egypt	2.95	62.39	.2	4,000	
Iran	2.45	69.76		7,000	
Russia	1.26	65.12	.5	8,900	
Japan	1.38	81.04	.8	28,200	
Turkey	1.98	72.08	.4	6,700	

1 GDP means "gross domestic product." This number refers to the total value of goods and services produced by a country over a certain period of time. Per capita GDP is this number divided by the number of people living in the country.

Chart C				
Country	# Children per Woman	Life Expectancy	TV Sets per Person	Per Capita GOP
Korea	1.5	75.5	.4	\$17,800
United States	2.07	77.43	1.00	37,800
Argentina	2.24	75.7	.3	
France	1.84	79.44	.6	27,600
Senegal	4.84	56.56	.08	1,600
Thailand	1.89		.5	7,400
Mexico	2.49	74.94	.3	9,000
Italy	1.27	79.54	.5	
Saudi Arabia	4.11	75.23	.3	11,800
China (PRC)	1.69	71.96	.3	5,000
Egypt		62.39	.2	4,000
Iran	2.45	69.76	.1	7,000
Russia	1.26	65.12		8,900
Japan	1.38	81.04	.8	28,200
Turkey	1.98	72.08	.4	6,700

Source: The World Factbook

5 **Discussion** Discuss the questions below with your group.

- 1. Based on the information in the charts, which five countries have the highest GDP?
- 2. Which five countries have the lowest GDP?
- **3.** Compare the number of the children per woman, the life expectancy, and the TV sets per person for the countries you named in questions 1 and 2. What general statements can you make, based on this information? Make complete sentences.

#### Example

The countries with the lowest GDPs usually have the largest number of children per woman, and the countries with the highest GDPs have the smallest number. For example, in Japan, the average woman has 1.38 children, but in Senegal, the average woman has more than 4 children.

### Lecture 11

# **Global connections**

#### Connecting to the topic

Chapter 6

- 1. Where is the person in the photo? What is the person doing?
- 2. Why do you think this person needs a computer?
- **3.** List the types of technology that you use. How do you use each type?

#### Part 1 Conversation: Using Technology to stay in Touch

#### ✤ Before You Listen

In the following conversation, Sakamoto and Jeff talk about using technology to stay in touch with family and friends.

1 Prelistening Questions Discuss these questions with your classmates.

- 1. In the photo, Jeff is using special software to make a telephone call over the Internet. What do you know about this technology? Have you used it?
- 2. How often do you use a computer and for what purposes?
- 3. What technology do you use to stay in touch with your family and friends in other countries?

# 2 Previewing vocabulary

**1.** Listen to these computer terms from the conversation. Define them with your classmates. Check the terms you know. If you are not sure about a term, look it up in a dictionary.

#### Nouns

#### Verbs

- blog
   headset
- install (software)

o download

- sound card
- install (software)
   nest (a massage or
- post (a message or comment)
- **2.** Listen to the underlined words and expressions from the conversation. Then use the context to match them with their definitions.

#### Sentences

- 1. \_\_\_\_\_ I need to <u>catch up on</u> the reading for my economics course. I was sick for two weeks, and I'm really behind.
- **2.** \_\_\_\_ My teacher wrote several <u>comments</u> and questions on my paper and asked me to rewrite it.
- **3.** \_\_\_\_\_ Fatima <u>stays in touch</u> with her family by phone and email.
- 4. \_\_\_\_ A: Could you give me a ride to school tomorrow?B: <u>No sweat.</u>
- **5.** \_\_\_\_\_ There's a \$3.00 <u>charge</u> for ordering concert tickets over the phone.

#### Definitions

- **A.** an opinion or statement about something or someone
- B. to do something necessary that you didn't have time to do in the past
- C. "No problem" or "That's easy."
- D. a cost or fee
- E. to communicate with someone regularly



A Jeff, making a telephone call over the Internet



#### ✤ Listen

3 **Comprehension Questions** Listen to the conversation. YOU don't need to understand all the words. Just listen for the answers to these questions. After you listen, discuss your answers with a partner.

- 1. Where does this conversation probably take place?
- 2. What is Jeff doing?
- 3. Who is Hasan?
- 4. How much was Sakamoto's cell phone bill?
- 5. What does Sakamoto want to know about?
- 6. What equipment will Sakamoto need to buy?
- 7. How much does VoIP software cost?

#### ✤ <u>Stress</u>

4 Listening for Stressed Words Listen to the conversation again. Some of the stressed words are missing. During each pause, repeat the phrase or sentence. Then fill in the missing stressed words.

Jeff:	Come in!		
Sakamoto	: Am I ?		
Jeff:	It's OK, I was just catching u	ip on my	
	: Oh yeah? What's it		
Jeff:	Mostly it's about	Like, here's a	from Hasan talking
•	s see football in Istanbul.		
	In Turkey?		
		one from my friend Hiroshi, a	
Sakamoto	Hmm. Maybe	should start a blog about learning	
Jeff:	Well, it's a great way to me	et people, that's for su	ure. And all you need
is an	connection.		
Sakamoto	Well, of the Ir	nternet, I wanted to ask your	_ about something.
	OK What's up?		
Sakamoto	Well, I just got my	phone bill for last month, and i	t was \$160!
Jeff:			
		_ it. Cell phone calls are so	_ here.
	Are they in		
		and we use our cell phones for	,too. A lot of
	ו't even a co		
Jeff: It	's what you ca	n do with cell phones these days. Talk, ta	ake,
send email			
		Jeff, I need to find a cheaper way to sta	
with my pa	arents and my friends in Japa	an. And I there's a way y	ou can call overseas
		ter. Do you know anything about that?	
		called Voice over Internet. I use it all	the
Sakamoto	How does it	_?	
Jeff:	Well, you need a computer	with a card, if you've go	ot that.
	: Yeah, I do		
		phone and a	
	: Hmm. I don't have those.		
Jeff:	No sweat, you can buy ther	n at any store.	
		71	

Sakamoto: OK. What else?			
Jeff: Well, then you'll need to	b the s	oftware, which is	. and then if
the person you're calling installs the			
Sakamoto: But what if they			
Jeff: Yes. There's a			
believe me.			
Sakamoto: Could you show me how	it works on	computer?	
Jeff: Right now?			
Sakamoto: No, it's	in Japan now. Can w	ve do it in about	three ?
Jeff: No problem. I'll be here.			
Sakamoto: Great. See you later.			
Check your answers using the listening se Remember that stressed words are louder			•
✤ Intonation INTONATION IN OUESTIONS AND PI			
INTONATION IN QUESTIONS AND RI Information questions have a rising-	-	ttorn:	
		ilem.	
a M/hana da yay liya2			
• Where do you live? • What's	your name?		
Yes/No questions and requests have	a rising intonation p	pattern:	
		1	
•Are you ready to go? • Could y	ou please repeat that	at?	
<ul> <li>5 Practicing Intonation of Quest repeat them after the speaker.</li> <li>Yes/No questions <ol> <li>Am I interrupting?</li> <li>Are they cheaper in Japan?</li> </ol> </li> <li>Request for help or permission <ol> <li>Could you show me how it word</li> <li>Can we do it in about three how</li> </ol> </li> <li>Information questions <ol> <li>What's it about?</li> <li>How does it work?</li> </ol> </li> </ul>	rks on your comput		conversation and
6 Identifying Interaction Data	licton to the fallow	ling contances Depart	h contonce after
<b>6</b> Identifying Intonation Patterns the speaker; then circle the up arr			
intonation.	ow for fising inton		
1. 4. 1			
2 5			
3 6			
	72		

#### ✤ Listen

- 7 **Reviewing vocabulary** Discuss the following with a partner. Use the underlined vocabulary in your answers.
- **1.** Do you read email every day, or do you wait until the weekend to <u>catch up on</u> all your messages?
- 2. How do you stay in touch with your family and friends when you're traveling?
- **3.** Before you buy an expensive product, such as a camera or computer, do you read the <u>comments</u> posted on the Internet by other people who have used it? Why or why not?
- **4.** (Complete the following conversation with a request for help or permission.) A:

#### B: <u>No sweat.</u>

5. How much is the monthly <u>charge</u> on your cell phone? Would you like to find a cheaper monthly fee?

## Using Language Functions

#### INTERRUPTING POLITELY

At the beginning of the conversation, Sakamoto enters Jeff's room and asks, "Am I interrupting?" In many cultures it is impolite to interrupt a person who is speaking or working. However, most Americans are accustomed to interruptions and don't mind them. Here are some expressions that English speakers use to interrupt politely.

#### **Expressions for Interrupting politely**

Am I interrupting? can/May I interrupt? Excuse me (for interrupting), but... I'd like to say something.

I'm sorry to interrupt, but ... Pardon me, but ... Sorry, but ... wait (a minute). (I have a question.)

8 Role-Play Work in groups of three. In each of the situations, two people are talking and a third person interrupts. Take turns playing the role of speakers and interrupter.

- Two colleagues are talking about a computer problem in their department. An assistant enters, interrupts, and tells one of them that their boss is on the phone and wants to talk to him or her right away.
- 2. It is time for class to start, and several students are talking on their cell phones. The teacher interrupts and asks them to put away their phones and take out their homework.
- **3.** Two friends are having coffee together. They are talking about travel plans. A third friend interrupts and asks if he or she can join them .

**The Interrupting Game** Work in groups of four to five students. Your teacher will give each student in the group a topic to discuss.

- 1. When it is your turn, start speaking about your topic.
- 2. Your classmates will interrupt you often, using the expressions in the explanation box.
- **3.** When you are interrupted, answer the person who interrupted you, but then return to your topic. Follow the example. **Example**

Speaker: Last night I went to a baseball game ...

Student 1: Excuse me for interrupting, but which one?

Speaker: The Red Sox and the Yankees. Anyway, I went to the game and got to my seat ...

Student 2: Sorry, but where was your seat?

And so on.

4. The game ends when the speaker finishes the story.

73

**10** Survey: Find someone Who ... Ask your classmates about the ways that they stay in touch with family and friends. Find one person who fits each description below. Write the person's name in the space.

Example : Have you ever used Voice over Internet Protocol?

Find someone Who	Name	
has used voice over Internet protocol		
uses Instant Messenger regularly		
receives more than 10 emails a day		
enjoys writing letters		
has a PDA (personal digital assistant)		
does not have a cell phone		
has a cell phone, but no landline		
sends text messages regularly		



#### Part 2 Lecture: Customs Around the World

#### Before You Listen

The lecture In this chapter is about misunderstandings that can occur ii people from different countries do not know about each other's customs









1 Pr listening Discussion Discuss these questions in small groups.

1. What are the people in each photo doing? Can you guess what countries they are from?

2. Have you ever invited guests from another country to your home? If so, did their behavior surprise you? How did you react?

3. When visiting another country, have you ever insulted someone or embarrassed yourself because you didn't know the local customs? What happened?

2 Previewing Vocabulary Listen to these words and phrases from the lecture.

Check ( $\mathbf{V}$ ) the ones you think you know. Discuss their meanings with a partner. Check the other items later as you learn them.

#### Nouns

- o chopsticks
- o hug

## • bow

o illustrate

Ο

- misunderstanding
- title (of a person)
- o **utensils**
- o variation

#### Listen - Strategy

#### **Taking Notes on Similarities and Differences**

#### Taking Notes on Differences

The following sentence is from the lecture:

"In the United States, greetings often Involve some sort of touching...

<u>On the other hand</u>, people from most Asian countries don't usually feel as comfortable touching in public."

Here are sample notes for this sentence. Notice the use of indenting, key words.

and abbreviations:

Greetings

U.S.: involve touching Asia: not conf. touching

#### Adjectives

- o appropriate
- o embarrassing
- o insulted

#### **Taking Notes on Similarities**

"The Japanese, like many other people In Asia, give gifts often," Jap. + other Asians give gifts often

#### **Expressions Signaling Similarity and Difference**

The following expressions are used In the lecture.

Differences	Similarities
on the other hand	(be) similar to
In contrast	also
however	like
while	

3 Taking Notes on Similarities and Differences Listen to sentences with similarities and differences. Complete the notes. You will hear each sentence twice.

*1. Ams* = *comf. using 1st names* 

Other culture

2. Egypt: leave food on plate

*3.* \_\_\_\_\_: *eat everyth. On plate* 

\_\_\_\_\_

*4. Many Jap. bow when they greet* 

5. U.S. + West. countries:

Now, exchange notes with a classmate. Use your partners notes to try to restate the information you heard.

4 Taking Notes (Part I) Listen to the first part of the lecture and take notes in the best way you can. use your own paper, Listen for similarities and differences in two areas of cultural behavior.

<b>5</b> Outlining the Lecture Here is a sample outline of the first part of the lecture. use notes from Activities 3 and 4 to flu m the missing information. Remember to use abbreviations and symbols Listen again if necessary.
Port 1
Topic:
Intro:
I. Greetings
A. US. + West countries:
<b>B.</b> France:
<i>C. Asia</i> :
1
2
П
A. Americans:
<i>B</i>
<i>Eg</i>
<i>C. Korea:</i>
own paper. After listening, use your notes to fill in the missing information below         III.         A. Utensils
1
<i>L</i>
2 3
3
3 B
3 B 1. Egypt:
3 B 1. Egypt: 2
3 B 1. Egypt:
3.
3 B 1. Egypt: 2 3 IV
3.
3.
3.
3.
3
3.

7 **Discussing the Lecture** Discuss the following Questions about the lecture and your own experiences Refer to your notes as necessary.

- **1.** Explain the "rules" for greeting people in the U.S., Japan. Thailand, and France. How do the customs of these countries compare with the customs of your home country or culture?
- **2.** Compare the use of names and titles in the United States and other countries. What advice would you give an American visiting your culture about the proper way to address people?
- 3. Name one or more countries where people do the following:
  - eat with a knife and fork
  - eat with chopsticks
  - eat with their hands
  - leave food on their plate to be polite
  - finish all the food on their plate to be polite.
- 4. Restate the examples of gift-giving customs from the lecture. Does your culture have any "rules" for types of gifts to give and to avoid?

8 Reviewing Vocabulary Work in small groups. Look back at the vocabulary list in Activity 2 on page 75. Quiz each other on the terms and their meanings.

#### On the Spot!

#### ✤ <u>Strategy</u>

#### **Graphic Organizer T-chart**

T-charts can help you organize and compare two different sides of a topic.

#### For example.

- you can compare the advantages and disadvantages of an idea to help you make a decision;
- you can compare facts and opinions
- or you can list the strengths and weaknesses of an idea or of something you read or listen to.

# 9 What Would You Do? Read the situation and discuss the questions. Situation

At a party, a friend introduces you to a new friend, You begin talking and discover that the two of you have many opinions and ideas in common. You have such a good time talking that you agree to meet for coffee the following day.

In the following weeks you meet many more times. You get to know each other better. However, there is a problem. Your parents expect you to have friends from the same background (race, religion, education, or social class) as you. Your new friend comes from a very different background. You know that your parents will be angry if you become close friends. You must make a decision. Will you become his or her good friend, knowing that your parents will disapprove, or will you stop being his or her friend?

- What would you do in the situation described on page 78? Why?
- 2. Could you ever be very good friend with a person from a different background than you? What would your parents say to this?
- **3.** What are the advantages and disadvantages of two people from different backgrounds becoming friends? Use the following T-chart.



Friends from different backgrounds

Advantages	Disadvantage
Part 3 Strategies for Better Lis	tening and Speaking
* Focused Listening	
	en one word ends in a consonant sound and the next word begin
	nd. the two sounds are <i>blended</i> . or pronounced as one sound. There i
no pause between the two wo	· ·
Example	
black + cat = <b>blakat</b>	
big + girl = <b>bigirl</b>	
famous + singer = <b>famo</b>	usinger

**Pronouncing Names with Blended** Consonants fete are some typical English names listen and repeat them after the speaker. Blend the consonants so that each name sounds like one word.

- 1. Alan Norton 7. Tor
  - 7. Tom Madison
- 2. Pat Thompson
- Peter Ramsey
   Val Lewis
- **3.** Philip Pearson **9**
- **4.** Dick Cantor**10.** Trish Sherman
- **5.** Brad Davis**11.** Cass Saxon
- 6. Meg Gray 12. Seth Thayer

2 Listening for Blended Consonants Listen to the sentences and circle the blended sounds. Example Harris saw a fat tiger at the zoo.

- **1.** Yesterday Yolanda had a really had day.
- 2. June ninth is the date of Valerie's last test.
- **3.** Lets save money to buy a car radio.
- 4. Ron needs a tall ladder to reach that high window.
- 5. Please bring me some hot tea.
- 6. Camille lives in a dangerous city.
- 7. Malik called his mother eight times.

Listen again. Stop the recording after each sentence and repeat.

3 **Pronouncing Sentences** Circle the blended Consonants and mark the linked sounds in the sentences below. Then practice saying these sentences with correct blending, linking, stress, reductions, and intonation. Finally, listen to the tape to check your pronunciation

**Example** The\_air was full\_of falleaves

- **1.** We need to cancel our dinner reservations
- **2.** I live with three roommates.
- **3.** Have a good day.
- 4. 1 don't know her phone number.
- 5. This song is so sad.

- 6. We're ready to take a walk.
- 7. Did he put his black coat away?
- **8.** She bought an expensive vase.

#### Getting Meaning from Context - Focus on Testing

**Using Context Clues** Many tests such as the TOEFL<sup>®</sup> IHT measure your academic listening and speaking abilities. This activity, and others in the book, will develop your social and academic conversation skills, and provide a foundation for success on a variety of standardized tests. You are going to hear short passages about customs in different countries.

- **1.** Listen to each passage.
- 2. Listen to the question for each passage. Stop the recording and choose the best answer to each question.
- 3. In the Clues column, write the words that helped you choose your answer.

An	swers	Clues
Α.	They wanted to help the professor get ready for the party.	
В.	They forgot to check their watches.	
C.	Koreans and Americans have different ideas about arriving	
	on time.	
D.	Parties in the U.S. always start early.	
Α.	Take off your shoes when you enter the house.	
В.	Keep your feet on floor	
С.	Stand up when you host enters the room.	
D.	Don't give shoes as a gift in the Middle East	
Α.	Japanese people are friendlier than Americans.	
В.	Americans smile more than people from other cultures.	
С.	A smile can have different meanings in different cultures.	
D.	A smile has the sane meaning in the United States and	
	Puerto Rico.	
Α.	an old tradition	
В.	a way to make trees healthier	
С.	how to use old shoes	
D.	couples who have many children	
Α.	The officer will disapprove of you.	
В.	You will get special treatment	
	It could he your business.	
D.	You Could be arrested.	

### ✤ Using Language Functions

#### GENERALIZING

To speak about your daily routine or typical activities, use the present tense with any of these expressions.

generally	typically	most of the time	as a rule
in general	normally	usually	ordinarily

#### Examples

I wear sandals most of the time, even in winter.

I usually drink French or Colombian coffee for breakfast.

Typically I leave for work at 7:30 A.M

**4 Discussing a Reading** In the following passage, a resident of Brooklyn describes a typical Sunday in her neighborhood. Read the passage and discuss the questions that follow.

Brooklyn, New York is a very large, vibrant village. Its streets are full of world music, its buildings built by the hands of every culture. On a typical Saturday afternoon, as I walk through my neighborhood in search of lunch, I'm aware of the beautiful small world I inhabit.. A group of Puerto Rican children play baseball in the street, making way for cars as they pass—first, a German car with sounds of Dominican bachata music flowing from its windows, followed by a Japanese truck whose driver enjoys Afro-Caribbean calypso. I stop inside the corner store toy hello to the Korean owner who sells me fresh flowers. My quest for food continues as I wander past many different. types of restaurants. Should I eat a gyro from the Greek diner? Maybe a sugar bun from the Jamaican bakery or sonic minestrone soup from the Italian cafe will cure my hunger. Finally, I'm lured by the smell of curried chicken and decide to have my meal at an Indian restaurant. My stomach full, I continue my walk through the neighborhood, this time listening to the variety of different languages I hear on the street and I realize that language is music. Between Farsi and French, Swahili and Polish, each language has a unique rhythm and melody. Surrounded by so many international feasts and sounds, I am proud to call the global village of Brooklyn my home.

- 1. How many types of music does the writer hear, and where do they come from?
- 2. What does the writer see around her on the street?
- 3. What languages does the writer hear on the street?
- 4. Which foods does the writer mention, and where do they come from?

Prepare a short presentation about your typical day as an international citizen. Follow these instructions:

- **1.** Use the questions above to guide you. For example: Which imported products do you use every day?
- 2. Make a list of other activities and products that are part of your daily routine.
- **3.** Organize your presentation in chronological order, from the time you get up in the morning until you go to bed at night. Do not include every detail of your day; include only those activities and products that have an international aspect.
- 4. Remember to use expressions for generalizing from the instruction box on page 80.
- 5. Speak for two to three minutes. If possible, use one or more visual aids in your presentation.

81

#### Part 4 Real-World Task: A Trivia Quiz

**FYI :** trivia (noun, plural) things that are very unimportant: unimportant or useless details; little-known facts

A popular party game in the United States is called Trivial Pursuit. This game tests people's knowledge of detailed facts (trivia) in many subjects such as world geography, movies, computers. and many more. Many Americans enjoy playing trivia games or taking trivia quizzes in magazines and newspapers.



A family playing TRIVIAL PURSUIT

#### Before You Listen

- 1 Prelistening Discussion Answer the questions with a small group.
- **1.** Have you ever played a trivia game? With whom did you play? Did you enjoy the game? Why or why not? Did you win?
- 2. Do you know anyone who is a trivia expert? Describe this person.
- 3. Are you an expert in any topic? How did you get your knowledge or skill?

### ✤ Listen

2 Taking a Trivia QUIZ In the following conversation. Joyce reads a trivia quiz to her brother Kevin. As she asks the questions, circle your answers in the chart. Then listen to the next part of the conversation, and you will hear the correct answer.

5. (A) 5 hours

6. (A) Mexico

(B) Russia

(C) England

(D) Greece

**7.** (A) German

(B) Spanish

(C) Japanese

(D) Chinese

(B) 8 hours

(C) 11 hours (D) 15 hours

- **1.** (A) the United States
  - (B) Canada
  - (C) Russia
  - (D) China
- 2. (A) France
  - (B) the United States
  - (C) Italy
  - (D) China
- 3. (A) North America
  - (B) Europe
  - (C) Latin America
  - (D) Middle East
- **4.** (A) China
  - (B) United States
  - (C) Russia

- 8. (A) Moscow (B) New York
  - (C) Tokyo
- (D) Canada (D) London

What score did you get on the quiz? Compare with your classmates.

#### \* After You Listen

3 **Designing a Trivia Game** Write five trivia questions about your community


and give them to your teacher. He or she will select questions to use in a class trivia game. You can write questions about:

- geography
- history
- customs
- products
- cities
- people
- natural resources
- tourist attractions



#### ✤ Talk It Over

4 Choosing Your Dream Vacation Work in small groups. Look at the photos and answer the questions that follow on page 83.



- 1. Can you guess where each photo was taken? What do you know about each place? For example,
  - the weather
  - the attractions
  - places to stay
  - dangers
- 2. Have you ever visited any of these places or similar ones? If so, tell your group about your trip.
- **3.** If you could choose one of these places to take an all-expenses-paid vacation, which one would you choose? Why?

Done by Bisan - 2014 I wish you all the success