



(

Yoko Matsuka and Glenn McDougall



Ministry of Education 2022 - 1444







We Can! Student's Book 3

We Can! Copyright © 2009 by McGraw-Hill Education

Adaptation Copyright © 2023 by McGraw-Hill Education (UK) Limited

Published by arrangement with McGraw Hill LLC

ALL RIGHTS RESERVED. NO PART OF THIS BOOK MAY BE REPRODUCED OR TRANSMITTED IN ANY FORM OR BY ANY MEANS, ELECTRONIC OR MECHANICAL, INCLUDING PHOTOCOPYING, RECORDING OR BY INFORMATION STORAGE AND RETRIEVAL SYSTEMS, WITHOUT PERMISSION IN WRITING FROM MCGRAW HILL.

ISBN: 9781398928206

Series consultant: Mayumi Tabuchi

Project manager: Judy MacDonald, Development editor: Steve Longworth, Editor: Anne Tseng

Production manager: Alfonso Reyes, Designers: Peter Shaw and Kate Vandestadt


© 2023. Exclusive rights by McGraw-Hill Education (UK) Limited for manufacture and export. This book cannot be re-exported from the country to which it is sold by McGraw-Hill Education (UK) Limited.

Photo Credits

SB: iii (t) Tatweer Co. for Educational Services; 6 (tr) Ken Karp/McGraw-Hill Education, (br) Tetra Images/Alamy Stock Photo; 8 (15) Tatweer Co. for Educational Services; 10 (tl)@Eric Isselee/Shutterstock, (tr)@U.S. Fish & Wildlife Service/Joel Garlich-Miller, (bl)@Pixtal/age fotostock, (bc)@Andrea Izzotti/ Shutterstock, (br)©Corbis/Alamy Stock Photo, (bkgd)©jamesteohart/Shutterstock; 11 (c)©leungchopan/Shutterstock; 13 (1)©lan Cartwright/Getty Images, (2)© Rafael Ben-Ari/Alamy Stock Photo, (3)©Kevin Schafer/Alamy Stock Photo, (4)©Rich Carey/Shutterstock, (5)©Comstock/Getty Images, (6)©Richard Carey/Alamy Stock Photo; 15 (t1)©fivespots/Shutterstock, (tc)©FloridaStock/Shutterstock, (r)©Digital Vision Ltd./SuperStock, (b1)©Kuttelvaserova Stuchelova/Shutterstock, (b7)©McGraw-Hill Education; 18 (1)©Mikael Damkier/Shutterstock, (2)©FStop Images GmbH/Shutterstock, (3)©Comstock/SuperStock, (4)©Pirita/ Shutterstock, (5)©Ververidis Vasilis/Shutterstock, (4)@Pirla/Shutterstock, (5)©Ververidis Vasilis/Shutterstock, (6)©Ververidis Vasilis/Shutterstock, (6)©Dergemi/Shutterstock, (7)©Joggie Botma/Alamy Stock Photo, (8)©svetlanasf/123RF, (9)©Salienko Evgenii/Shutterstock, (10)@Dergemi/Shutterstock, (10)@Dergemi/Shutterstock, (10)@Dergemi/Shutterstock, (10)@Lew Robertson/Flame/Corbis/Getty Images, (cr)@fotandy/Shutterstock, (b)@Ingram Publishing/SuperStock; 20 (1)@NotarYES/Shutterstock, (2)@Galina Barskaya/123RF, (3)@Sam Edwards/Glow Images, (4)@magestockdesign/Shutterstock, (5)@Lichtmeister/Shutterstock, (6)@Lukas Gojda/Shutterstock, (7)@Purestock/SuperStock, (8)@Images Gource, all rights reserved, (9)@Solis Images/Shutterstock, (10)@Thirteen/Shutterstock, (11)@Comstock Images/Alamy, (12)@VGStockstudio/Shutterstock, (13)@Allrightimages/age fotostock; 22 (t)@Roberto Caucino/Shutterstock, (t)@Depulsach/Shutterstock, (2)@Juniors Bildarchiv/Alamy Stock Photo, (3)© McGraw-Hill Education/Mark Dierker, (4)©(c)©Ingram Publishing/AGE Fotostock; 27 (tr)©timquo/Shutterstock, (br)©Sergey Novikov/Shutterstock; 29 (tr)@Pixel-Shot/Shutterstock, (bl)@riekephoto/123RF, (br)@Cultura Motion/Shutterstock; 34 (tr)@Dimedrol68/Shutterstock; 41 (t)@Craig Lambert Photography/ (tr)@Pixel-Shot/Shutterstock, (b)@riekephoto/123RF, (br)@Cultura Motion/Shutterstock; 34 (tr)@Dimedrol68/Shutterstock; 41 (t)@Craig Lambert Photography/ Shutterstock, (2)@PhotoAlto sas/Alamy Stock Photo, (3)@NaN/Alamy Stock Photo, (4)@LAMB/Alamy Stock Photo, (5)@Science Photo Library/Alamy Stock Photo, (6)@Naluphoto/YAY Media AS/Alamy Stock Photo; 45 (tl)@Image Source/Jon Feingersh Photo, (tc)@Kaiskynet Studio/Shutterstock, (tr)@Carlos Santa Maria/carlosphotos/123RF, (bl)@acceptphoto/123RF, (bc)@Fancy Collection/SuperStock, (br)@Spiroview Inc/Shutterstock; 52 (t-b)@Tatweer Co. for Educational Services, (2)@krsmanovic/Shutterstock, (3)@kuznetsov Alexey/Shutterstock, (4)@Masterl305/Shutterstock, (5)@PR Image Factory/Shutterstock, (6)@Hi Brow Arabia/Alamy Stock Photo, (7)@Stenko Vlad/Shutterstock, (8)@Tatweer Co. for Educational Services; 54 (tl)@Hans Geel/Shutterstock, (6)@Hi Brow Arabia/Alamy Stock Photo, (7)@Stenko Vlad/Shutterstock, (2)@Crystal Eye Studio/Shutterstock, (3)@psykhodov/123RF, (4)@Sergey Novikov/Shutterstock, (5)@wandee007/123RF, (6)@William Berry/Shutterstock, (7)@prochasson frederic/Shutterstock, (6)@PongMoji/Shutterstock, (2)@Alizada Studios/Shutterstock, (3)@Benjamin B/Shutterstock, (4)@Rob Hainer/Shutterstock, (6)@RongMoji/Shutterstock, (7)@GenOMart/Shutterstock, (8)@Sergio33/Shutterstock, (4)@Taky/Shutterstock, (4)@Taky/Shutterstock, (3)@Benjamin B/Shutterstock, (4)@Taky/Shutterstock, (3)@Deny/Shutterstock, (3)@Deny/Shutterstoc Snutterstock, (8)©Sergio33/Snutterstock, (9)©riostik/Snutterstock, (10)© Hi Brow Arabia/Alamy Stock Photo; 62 (t-b)©LoxAV Dmitry/Snutterstock, (2)©JOSAV Shutterstock, (3)©Zhax/Shutterstock, (3)©Nax/Shutterstock, (3)©Nax/Shutterstock, (3)©Nax/Shutterstock, (3)©Nax/Shutterstock, (3)©Nax/Shutterstock, (3)©Nax/Shutterstock, (4)©Zurijeta/Shutterstock, (5)©Hi Brow Arabia/Alamy Stock Photo; 65 (cr)©alsanqer abdullah H/Shutterstock, (71)©Tatweer Co. for Educational Services, (c)©Volodymyr Dvornyk/Shutterstock; 71 (tr)©Tatweer Co. for Educational Services, (c)©Volodymyr Dvornyk/Shutterstock; 71 (tr)©Tatweer Co. for Educational Services, (c)©Nax/Shutterstock, (2)©Kc Lens and Footage/Shutterstock, (3)©Boumen Japet/Shutterstock, (4)©Kc Lens and Footage/Shutterstock, (5)©Boumen Japet/Shutterstock, (4)©Kc Lens and Footage/Shutterstock, (5)©Boumen Japet/Shutterstock, (5)©Chalintra.B/Shutterstock, (7)©Mega Pixel/Shutterstock, (8)©Alex Kh/Shutterstock, (9)©Willyam Bradberry/Shutterstock, (10)©Maffi/Shutterstock, (11)©Jukov studio/Shutterstock, (12)©A_stockphoto/Shutterstock, (13)©Daria Chichkareva/Shutterstock, (14)©Sky Antonio/Shutterstock, (15)©Dudarev Mikhaii/Shutterstock; 72 (tr)©Almed Hamdy Hassan/Shutterstock, (cr)©Tatweer Co. for Educational Services; 79 (t-b)@Africa Studio/Shutterstock, (2)@BestPhotoPlus/Shutterstock, (3)@VaLiza/Shutterstock, (4)@maxim ibragimov/Shutterstock; 80 (I-r, t-b)@Aleksandr Kurganov/Shutterstock, (2)@Iuliia Syrotina/Shutterstock, (3)@Anna Azimi/Shutterstock, (4)@blue-sea. cz/Shutterstock, (5)©bestfotostudio/123RF; 84 (I-r, t-b)©levgenii Meyer/Shutterstock, (2)©sommai damrongpanich/Shutterstock, (3)©Madlen/Shutterstock cz/Snutterstock, (5)@Destrotostudio/i/23RF; 84 (i-r, t-b)@levgenii Meyer/Snutterstock, (z)@Sommai damrongpanicn/Snutterstock, (3)@Madlen/Snutterstock, (4)@ZNutlerstock, (5)@Lestrotography/Shutterstock, (6)@Calin Stan/Shutterstock, (7)@MiGUEL G. SAAVEDRA/Shutterstock, (8)@LightField Studios/Shutterstock, (9)@Studiovin/Shutterstock, (10)@George Rudy/Shutterstock, (11)@Ivonne Wierink/Shutterstock, (12)@Bildagentur Zoonar GmbH/Shutterstock; 88 (i-r, t-b)@Laborant/Shutterstock, (2)@Amith Nag/Shutterstock, (3)@Stuar/Shutterstock, (4)@Aha-Soft/Shutterstock, (5)@kv naushad/Shutterstock, (6)@FamVeld/Shutterstock, (7)@Volodymyr Burdiak/Shutterstock, (8)@Dino Osmic/Shutterstock, (9)@Daniel_Santos/Shutterstock, (8) (1)@Volonchick_84/Shutterstock, (6)@Paul Brennan/Shutterstock, (7)@Designer things/Shutterstock, (3)@AeNa/Shutterstock, (9)@Walther S/Shutterstock, (10)@astudio/Shutterstock, (9)@Nesrudheen Matathoor/Shutterstock, (2)@Tunde Gaspar/Shutterstock, (3)@alsanqer abdullah H/Shutterstock, (4)@Zhukov Oleg/Shutterstock, (5)@geogif/Shutterstock, (2)@Malagenterstock, (3)@alsanqer abdullah H/Shutterstock, (4)@Zhukov Oleg/Shutterstock, (5)@geogif/Shutterstock, (3)@alsanqer abdullah H/Shutterstock, (4)@Zhukov Oleg/Shutterstock, (6)@Farest (6)@alsalagenterstock, (6)@alsalagenters (6)@MikeDotta/Shutterstock; 94 (tr)@Digital Archive Japan/Alamy Stock Photo, (cr)@ZouZou//Shutterstock, (f)@Tatweer Co. for Educational Services, (2)@Ai825/ Shutterstock, (3)©LJSphotography/Alamy, (4)©NASA; 95 (t-b)©nontthepcool/Shutterstock, (2)©margouillat photo/Shutterstock, (3)©AlenKadr/Shutterstock, (4)@allamimages/Shutterstock, (5)@ANTHONY PAZ/Shutterstock; 96 (cr)@Surrphoto/Shutterstock, (br)@Olga Popova/Shutterstock; 99 (tl)@Tatweer Co. for Educational Services; 102 (3)@McGraw-Hill Education; 111 (cr)@Sergio Sergo/Shutterstock; 112 (I-r, t-b)@CHOKCHAI POOMICHAIYA/Shutterstock, (2)@Madrolly/ Shutterstock, (3)©Tatweer Co. for Educational Services, (6)©Alexander Demyanenko/Shutterstock, (8)©Glow Images/PunchStock; 113 (3)©LoopAll/Shutterstock, (10)©McGraw-Hill Education, (16)©Eric Isselee/Shutterstock; 115 (1)©Dmitry Naumov/Shutterstock; 116 (c)©Daxiao Productions/Shutterstock; 119 (c)©Tatweer Co. for Educational Services; 123 (4)©McGraw-Hill Education; 128 (3)©veronchick_84/Shutterstock, (4)©Top Vector Studio/Shutterstock.



Contents





2

10

18

26

90

98

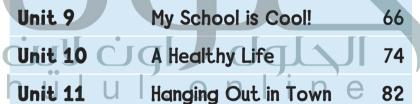
133















Unit 12

Phonics Practice

Audio Track Lists




My Dream Vacation





مرارة التعطيم Ministry of Education 2022 - 1444



Workbook 136



الكلول الون البن

Syllabus

Unit and Topic	Finding Out Time	Grammar in Action
	Term 1	
1 It's Nice To Meet You!	Hi. I'm (Jack). What's your name? My name's (Hashim). How old are you? I'm (eleven) years old. Where do you live? I live in (Jeddah). Nice to meet you. Nice to meet you, too.	my, your, his, her, our, their My name is Kim. Your/His/Her name is Our/Your/Their names are Whose is it/are they? Whose is this/that/ are these/those? mine, yours, his, hers, ours, theirs, Steve's
2 Sea Animals	What's that? It's a (whale). What do you think about it? I think it's (big). What are those? They're (seals). What do you think about them? I don't think they're (scary). I think a (seahorse) is (cute). I think (sharks) are (scary). I don't think (whales) are (fast).	cute, cuter, the cutest, scary, scarier, the scariest, fast, faster, the fastest, big, bigger, the biggest Chant: Sea Animals
3 Sports and Activi-	What sport or activity do you like? I like (football).	Chant: Verb Helpers
ties	What sport or activity do you want to try? I want to try (rock climbing). What sport does your brother like? He likes (horse riding). What sport does he want to try? He wants to try (hang gliding).	Do you? Does he? Does she? Do they? Yes, I do. Yes, he/she does. Yes, they do. No, I don't. No, he/she doesn't. No, they don't. tennis, volleyball, basketball, football, golf, ski, snow-boarding, horse riding, jogging, pottery, word games, computer games, painting
4 Chores	What chores do you do? I (feed the fish). Do you (take out the trash), too? Yes, I do sometimes. What chores does (your sister) do? She (sets the table). Does she (vacuum the floor)? Yes, she does sometimes.	walk/walks, set/sets, wash/washes, vacuum/vacuums, clean/cleans, go/goes, take/takes, fold/folds Chant: Chores
	Term 2	
5 Yesterday and Today	What time do you get up in the morning? I usually get up at What time did you get up yesterday? Yesterday, I got up at What time do you go to bed? I usually go to bed at What time did you go to bed yesterday? Yesterday, I went to bed at	get up/got up, eat lunch/ate lunch, come home/came home, do my homework/did my homework, take a bath/took a bath, go to bed/went to bed usually, yesterday
6 Johs	What does your dad do? He's a (pilot). What does your mom do? She's a (teacher).	Who's he/she? What does he/she do? Where does he/she work? Who are they? What do they do? Where do they work? a train station, a space station, a hospital, a restaurant, a fast food restaurant Chant: Space Station Crew

مرارة التعليم Minist**iy**of Education 2022 - 1444





Rhythms and Reading	Phonics	Phonics Practice
	Term 1	
Chant: I have a you have a I have a b, You have an i, He has a c She has a y, If you have a c, an I, an e, Then we have all the letters to write I see you. If I see you, then you see me. If you see me, then I see you.	Sounds/Vowels: ea, ee, i_e, ie, ai, ay meat, read, meet, cheese, seal, sleep, sheep, peach, rice, pine, pie, tie, rain, train, play, day	Phonics: Words with ee, ea, ie Rhyme: Piece of Cake! Words with ai, ay, and a_e Rhyme: A Rainy Day
Chant: Just Like Something as slippery as an eel, as fat as a walrus, as big as a whale, as fast as a dolphin, as scary as a shark, as cute as a baby seal, as slow as a seahorse, as noisy as a seagull	Sounds/Vowels: oa, ow/ou, ow goat, snow, boat, window, yellow, coat, house, mouse, cow, brown, clown Chant: <i>This Is Jack's House</i>	Phonics: Words with ow, oa, oe Rhyme: On, no! She can't go! Words with ie, ue, ui
Chant: More and Most Horse riding is more exciting than cycling. Is it? Rock climbing is more dangerous than jogging. Really?	Sounds/Vowels: oy, oi; ere, air, ear toy, coin, boy, point, where, hair, bear, peach, pair, chair, wear Chant: I'd like to but	Phonics Words with ow, ou, oi, oy Words with cl, cr
Chant: Clever Robot the smartest ever seen, keeps the house clean, bakes my bread, makes me a drink, sits by the fire, gives me a smile Rhyme: What Are They Doing Now?	Sounds: ar, or, er car, fork, teacher, farm, doctor, brother, sister, park, dark	Phonics: Words with ar, or, er Words with ar, or, ur, ir
	Term 2	
Chant: What Time Do You Do It? jump out of bed, brush my teeth, eat my lunch, meet my friends, finish school, ride my bike home, jump into bed, dream a lot	Sounds: nk, ng, ck think, ring, rock, clock, drink, spring, ink, thick, back, swing, wing	Phonics: Words with ng, ck, and g Rhyme: He's going camping Words with ng, ck Rhyme: To the Market
Chant: Jobs When I grow up, I want to be (a baker). designer, TV star, scientist, writer, doctor, presenter, teacher	Sounds: kn, gh/ final s: /z/, /s/, /ız/ right, knob, knee, knock, light, knife, night reads, walks, teaches, sleeps, eats, brushes, comes, washes, cleans, folds, goes, plays, watches, runs, catches	Phonics: Words with silent g, gh, k, h Words with silent letters

<mark>Pul حتاا قرانج</mark> Ministry of Education 2022 - 1444









Unit and Topic	Finding Out Time
7 Fun on the Weekend	What did you do over the weekend? I cleaned my room. You practiced on the trampoline. He watched a DVD about sharks. He kicked a ball for three hours. They played computer games. Fahad studied for six hours. Ali cooked a big breakfast. Noura stayed home. That's boring / great / scary / okay / fantastic.
8 Life's Ups and Downs	What good / bad things happened to you (last year)? I won (a table tennis game) / got (first place) / was (team captain) / made (a rocket) / saw (a rainbow) / caught (a cold) / broke (my leg). We lost a (football match) / were (stuck in an elevator). My dad had (an operation). Congratulations! So did I. How nice! Sorry about that. How scary!
	Term 3
9 My School is Cool!	What's the name of your school? (Littlerock Elementary School.) How many students are there in your school? I don't know. / About (a thousand). Do you have school lunch at your school? Yes, we do. Every day. / No, we don't. Does your school have a school bus? Yes, it does. / No, it doesn't. Do you have a school uniform? What time does your school start? It starts at (8:00).
10 A Healthy Life	What should you do to live a healthy life? I should get up early / drink a lot of water / eat three meals a day / brush my teeth well / do some exercise / go to bed early. I shouldn't eat too much junk food / drink too much soda / watch too much TV / stay up late / play too many computer games / skip breakfast.
11 Hanging Out in Town	Excuse me. Where's the post office / train station / convenience store / supermarket / elementary school / bus stop? It's far from here / near here / about a 5-minute walk / only a few minutes / right over there / just around the corner. Is it far? How long does it take? Go (straight) and you'll find it on your (left). It's on your right/ on your left / in front of you / behind you / opposite the bus stop / next to the school.
12 My Dream Vacation	Where are you going? I'm going to (Sydney). How long does it take to get there? It takes about (two) hours. What are you going to do there? I'm going sightseeing / skiing / to stay at an English camp. What would you like to drink? I'd like some (juice), please. (Apple or orange juice)? (Apple juice), please. Here you go.



Minist**Mi**of Education 2022 – 1444





Grammar in Action	Reading and Writing	Phonics	Phonics Practice
Chant: Past Tense Regular Verb Chunks I / you / he / she / we / you / they practice / practiced, watch / watched, cook / cooked, kick / kicked, clean / cleaned, stay / stayed, play / played, study / studied	How much flour / How many tomatoes? We have some / We don't have any Ordering in a Res- taurant	Sounds: nd, nt sand, hand, stand, land, around, tent, paint, plant Chant: Golden Sand in the Sun Dialogue: In the Shopping Mall	Long Vowels a_e, e_e, i_e, o_e, u_e
Chant: Past Tense Irregular Verb Chunks win / won, lose / lost, get / got, am, is / was, make / made, see / saw, catch / caught, have, has / had, break / broke, are / were	My Brother Khaled What did they cook?	Sounds: f, ph, gh frog, friends, fun, funny, phone, photo, elephant, laugh, enough, tough Chant: Enough! Story: <i>A Fun Day</i>	Polite Vowels ai, -ay, ea, ee, -ey, -ie, oa, -oe, -ow, ui, -ue
	Term 3		
Chant: Which + Present and Past Tense Which subject do you like most this year? This year I like (math). Which subject did you like most last year? Last year I liked (PE). Which grade are you in this year? This year I am in the (6th) grade. Which grade were you in last year? Last year I was in the (5th) grade. Which city do you live in? We live in Najran. Which city did you and your parents go to last year? Last year we went to (Riyadh).	Chant: Rana Had a Little Lamb Our English Class Rules	Sounds: sc, sk, sq scarf, scary, scan, scuba diving, sky, skate, skirt, sky diving, square, squeeze, squid Story: <i>My School</i>	Vowel Digraphs and Murmuring Sounds ou, ow, -oo, au, aw, oi, -oy, ar, or, ur, ir, -or, wor, -er
Chant: Past Tense Questions and Answers Did you get up early / drink milk / eat breakfast / brush your teeth this morning? Yes, I got up early / drank milk / ate breakfast / brushed my teeth this morning. No, I didn't get up early / drink milk / eat breakfast / brush my teeth this morning. play / played, talk / talked, brush / brushed, watch / watched, get up / got up, eat / ate, do / did, go to bed / went to bed, drink / drank	Chant: Early to Bed / Late to Bed What's the matter?	Sounds: ur, ir, (or, ar) park, farm, horse, corn, purple, turtle, burger, bird, shirt, girl Story: Story of a Horse from a Farm Dialogue: Clothing store	Consonant Digraphs sh, ch, ph, wh, th (unvoiced), th (voiced), -ng, -ck
Chant: Going To I/You/We/They want, He/She wants (a new DVD). I'm / You're / He's / She's / We're / They're going (to the stationery store).	Chant: There Was a Little Green House A Big White House	Sounds: u_e, ue cube, cute, huge, June, barbecue, tissue, blue, Tuesday, glue Signs: Keep off the grass, Please do not litter, etc.	Consonant Blends bl, br, cl, cr, pl, pr, fl, fr, gr, sn, spr, st
Chant: Going To + Verb I'm / You're / He's / She's / We're / They're going to (shop) in (Dubai). visit, watch camel races, shop, go rock climbing, eat	Chant: Vision 2030 Kingdom of Saudi Arabia My Little Brother	Sounds and Letters: beautiful – squid Days: Sunday – Saturday Months: January – December Pronouns: I , you,, mine, yours,, me, you them Chant: A new shirt/ too big/ not big enough	More Rules Silent letters: kn, igh, wr Endings: -le, -tion, -ture, -tch




<mark>كيل حتال قازاج</mark> Ministry of Education 2022 - 1444



Unit 1 It's Nice to Meet You

Finding Out Time

1 Listen and practice.



2 Small Talk: Ask your partner and get the real answers.



1. What's your name? My name's



2. How old are you? I'm ____ years old.



3: Where do you live? I live in







3

Where do you live?

Listen, match, and circle the correct age. Ask and answer with a partner. to be

He/She is ... / Is he/she ... They are ... / Are they ...



Faisal

10 12

(



Abha

Abdullah

0 40

10

SAUDI ARABIA

Jeddah Makkah Taif



Saeed and Badr

11 14



Amal and Nawal

13 12



Noura

9 10

I Can ...

- act out the talks about meeting someone with a partner.
- ask and answer questions about name, age,
 and where someone lives.



3

مرارث التعليم Ministry of Education 2022 - 1444



Grammar in Action



Listen, point, and repeat. Then number.



Hello. My name is Kim. I'm eleven years old and I live in New York.

1. This is my mother. Her name is Jasmine.

2. These are my sisters. Their names are Judy and Rose.

3. This is our little brother. His name is Pete.

3





My name is Kim



Write your name!



His name is Pete





Our names are **Kim and Jasmin**.

your name and your friend's name!

Write

Your names are الطالب اسمه واسم زميله
Their names are <u>Judy and Rose</u>

_

Talk: about your family with a partner.
Hello. My name is mona. I'm eleven years old. I live in Dammam.

Ministry of Educated This is my mother. Her name is Nadia. This is my brother. His name is Ahmed. This is my sister. Her name is Hind.





Whose ... are these?



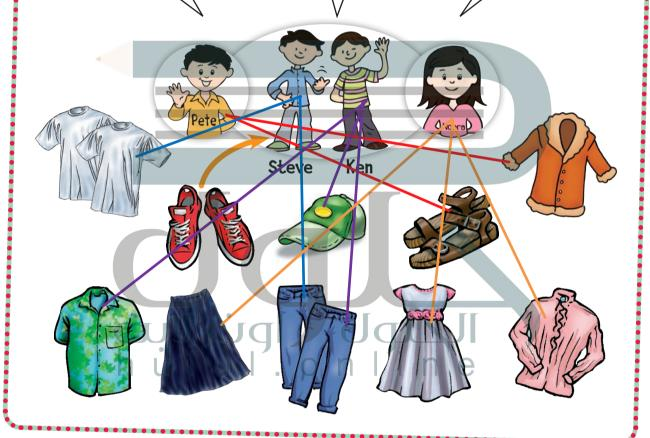
Whose clothes are these? Listen and match.

Whose ... is it/are they? ... mine/yours/his/hers/ ours/theirs/Steve's ...

They're Steve's.

Whose shoes are these?

They're his.



I Can ...

Whose dress is it?

talk about people and things using my, your, his ...

GOAL 03

· ask using "Whose...?" and answer using mine, yours, his, hers, ours, theirs, or (name)'s. GOAL 04

5

وزارة التعطيم

2022 - 1444

Ministry of Education It's mine

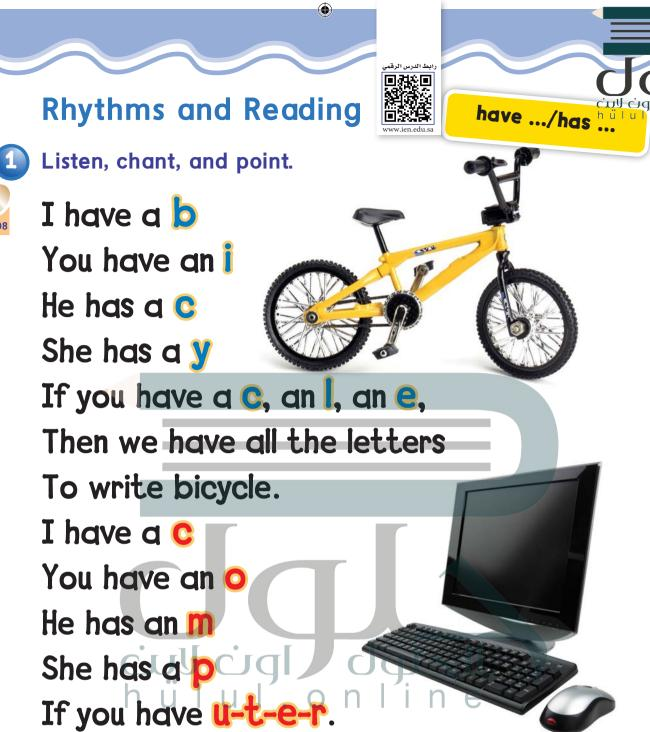
Whose trousers are theses? They are steven's and kenis

Whose coat is it?

It is pete's Whose book is it? It is my brother's Unit 1

4/4/22 6:43 PM

WC3_2022_COMBO.indb 5



Then we have all the letters To write computer.

- Point and read by yourself.
- 3. Write your own chant. Use words you know.








Letter Sharing Game

Can you write words with your partner?





- · chant the I have, You have ... chant.
- choose letters and say which words I can or
 can't write.





ميلحتالقالان Ministry of Educ**Now go to page 98** 2022 - 1444











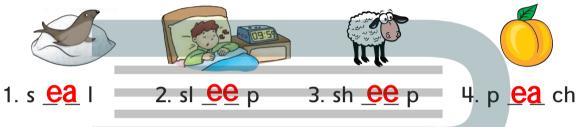




cheese

meat read r

2 Write the words. Use ea or ee.



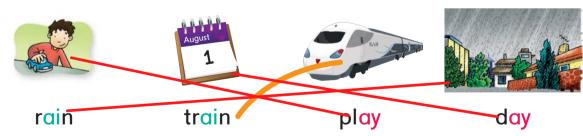
3 Listen, say, and match.





4 Listen, say, and match.





Advice Time

now me your friend and I'll tell you who you are.





CD1 13

Listen and circle the answer. Can you ask and answer with a partner?

	Noura	1 Friend's name:	2 Friend's name:
1. How old are you?	11	12	12
2. Where do you live?	Jeddah Abha	Riyadh	Riyadh
3. Do you have brothers or sisters?	2 brothers, 1 sister 1 brother, 1 sister	1 sister	1 brother, 2 sister
4. Do you have a smartphone?	Yes No	Yes	Yes
5. Do you have?	Yes	Yes	Yes
6. How do you go to school?	by school bus by taxi	by school bus	by school bus

■I Can ...

read and write words with ee, ea; meet, meat,
 i_e, ie; rice, tie and ai, ay; train, play.

sisten, choose answers, and ask my partner.



ميل حيا قرازم Ministry of Educ**Now go to page 99** 2022 - 1444




Unit 2 Sea Animals

Finding Out Time

1 Listen, point, and practice.





2 Small Talk: Ask your partner and get the real answers.



- 1. What's that? It's a Seal.
- 2. What do you think about it? I think it's **Cute**
- 3. What are those? They're **Sharks**

4: What do you think about them? I don't think they're **SCALY**



Girl 1: What's that?

Girl 2: It's a seahorse.

Girl 1: What do you think about it?

Girl 1: What do you think ab

Girl 2: don't think they re scar Girl 2: I think it's cute.


My Opinion

Can you use the pictures from Exercise 1 to say three sentences about sea animals? Example:

Girl 1: What are those?

Girl 2: They're sharks.

- 1. I think a seahorse is cute.
- 2. I think sharks are scary.
- 3. I don't think whales are fast.



I Can ...

 ask and answer four questions about sea animals.

say what I think about two sea animals.



11

وزارة التعطم ryof Edu**Now** go to page 100

Unit 2

4/4/22 6:43 PM



Grammar in Action



Listen, point, and say.



cute	cuter	the cutest
scary	scarier	the scariest
fast	faster	the fastest
big	bigger	the biggest

2

Listen, point, and chant Sea Animals.



I think ...

- a dolphin is cute.
- a seahorse is cuter than a dolphin.
- a baby seal is the cutest.



I think ...

whales are fast.

sharks are faster than whales.

dolphins are the fastest.



ميلحتا قرابُو Ministry of Education **2** 2022 - 1444




3

Three Hints Game




Can you listen to three hints and guess which sea animal it is?





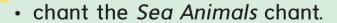


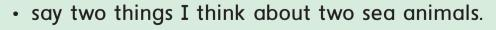






I Can ...







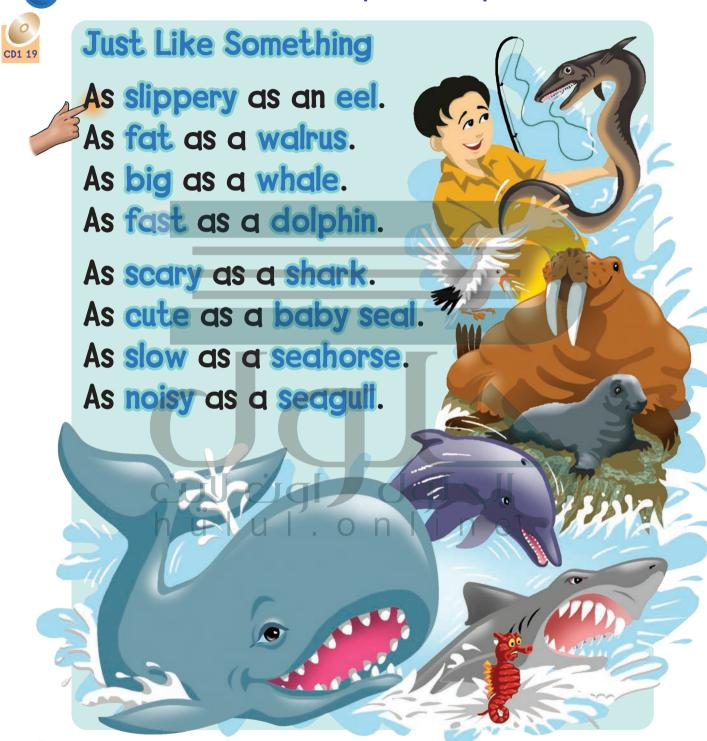
fgpprinner GOAL 12

ميلـدتا قرازم Ministry of Educ**Now go to page 101** 2022 - 1444



Rhythms and Reading

Listen, chant, and do. Then practice in pairs.



Point and read by yourself.







Reading Race



Can you read fast and match sentences and animals?

- A It is as white as snow and as strong as a lion.
- B It is as scary as a tiger and as quiet as a fish.
- C It's beautiful and as fast as the wind.
- D It is very quiet and as slow as a snail.
- E It is smaller than a cat and as gray as an elephant.



Write a sentence about an animal. Exchange sentences and guess.

I Can ...

- act out the Just Like Something chant with a partner.
- read and match sentences and animals
 by myself.



15

<u>صلحتاا</u> قرازم Ministry of Education 2022 - 1444



Phonics







goat



snow



b <u>0a</u> t



wind **OW**



yell **_OW**



c <u>0a</u> t







house



mouse



COW

how

now

COW

show

window



brown

3 Listen and say. Then read and number.



1 clown



2 snow



1

2

1

1

Advice Time

ne patient fisherman catches the best fish.



صياحتاا قراأع Ministry of Educati 2022 - 1444



4

Read and complete.



Can you read the words and write them in the correct blanks by yourself?

snake cat house cow mouse

This is Jack's house.

This is the cheese that is in Jack's (1) house

This is the (2) **mouse** that eats the cheese

that is in Jack's house.

This is the (3) <u>cat</u> that chases the mouse

that eats the cheese that is in Jack's house.

This is the (4) **snake** that scares the cat

that chases the mouse

that eats the cheese that is in Jack's house."

This is the (5) <u>COW</u> with the pointed horns

that tosses the snake that scares the cat

that chases the mouse that eats the cheese

that is in Jack's house.

S Now read and say as fast as you can!

I Can ...

- read and write words with oa, ow; goat, snow, ou, ow; house, cow.
- read and complete a rhyme by myself.



17

<mark>صیلحتاا قرازم</mark> Ministry of Education 2022 - 1444

1- What sport or activity do you like?

2- I like football

CD1 25

1- What sport do you want to

2- I want to try rock

Unit 3 Sports and Activities

1- What sport does he want to try?

Finding Out Time

2- He wants to try hang gliding

Listen, point, and practice.1- What sport does your brother like?





1. What sport or activity do you like? I like horse riding

2. What sport or activity do you want to try? I want to try **sky driving**

3. What sport does your brother like? He likes football

4: What sport does he want to try? He wants to try scuba diving

ميلحتا قرازم Ministry of Education **8** 2022 - 1444



3

Sports and Activities Memory Quiz



Can you remember what sports or activities your friends like or want to try?

1. Friend's name: Ahmad
What sports does he/she like?

He likes football

What sports does he/she want to try?

He wants to try Rock climbing

What activities does he/she like?

He/She He likes drawing

What activities does he/she want to try?

He/She He wants to try singing

2. Friend's name: Ali

What sports does he/she like?

He likes running

What sports does he/she want to try?

He wants to try <u>tennis</u>

What activities does he/she like?

He/She He likes drawing

What activities does he/she want to try?

He/She <u>He likes doing pottery</u>

I Can ...

- ask and answer two questions about sports and activities.
- remember what sports and activities two of many friends like or want to try.





19

<u>صلحتاا</u> قرازم Ministry of Education 2022 - 1444







Listen and practice.



Verb Helpers

Do you ...? Yes, I do. No, I don't.

Does he ...? Yes, he does. No, he doesn't.

Does she ...? Yes, she does. No, she doesn't.

Do we ...? Yes, you do. No, you don't.

Do they ...? Yes, they do. No, they don't.

2 Listen, say, and do.

			ball sports		
CD1 29	Play				
I play tenn	is tennis	volleyball	basketball	football	golf
I play volle		400			
I sky					
Lsnowhoar					

Individual Sport

- I ride a horse ski snowboard

I jog

- I do potte<mark>ry</mark>

I play word games





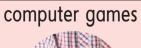


Other Activities

I play computer games Do ... / Play ...

- I do painting pottery







<u>صيل حتاا</u> قرازح Ministry of Educati**20** 2022 - 1444



3

Question and Answer Race

Can you ask six questions in one minute? Take turns.

- 1. Do you play tennis?
- 2. Does your father play golf?
- 3. Do you play computer games?

- 4. Do you play word games?
- 5. Does your brother do karate?
- 6. Does your friend play computer games?

1- Do you play football?

yes, I do

2- Does your father play tennis?

No, he doesn't

3- Do you play word board

Yes, I do

4- Do you play golf?

No, I don t

5- Does your brother do painting


No, he doesn't

6- Does your friend play word games too?

Yes, he does

✓I Can ...

- chant the Verb Helpers chant.
- ask six questions about sports and activities.



<u> جيل حتاا قرازم</u> Ministry of Education 2022 - 1444



Rhythms and Reading



Listen, point, and say.



exciting	more exciting	the most exciting
boring	more boring	the most boring
dangerous	more dangerous	the most dangerous
difficult	more difficult	the most difficult

Listen, point, and chant More and Most. Then write a new chant by yourself.



More and Most
Horse riding
is more exciting
than eyeling.
Is it?
Rock climbing
is more dangerous
than jogging.





Hang gliding is the most dangerous. What's the most exciting for you?

رارة الحكيط Ministry of Educati **22** 2022 - 1444



The Traditional Sport of Falconry



Listen and read.

Falconry is a popular sport in the Kingdom of Saudi Arabia. Many people have falcons that are trained to hunt other birds and animals.

Falcons are very strong birds. They can fly fast and dive even faster. They see very far, so they can spot animals that are kilometers away. They have very sharp talons that they use to attack and catch their prey. They are amazing to watch!



Read and say if the sentences are True or False.

Many people in Saudi Arabia like falconry.

TF

2. Falcons slow down when they dive to catch an animal.

T F

3. Falcons can see very far.

<u>T</u> <u>F</u>

4. Falcons have soft talons.

T F

I Can ...

 read and write a new More and Most chant by myself. GOAL 21

23

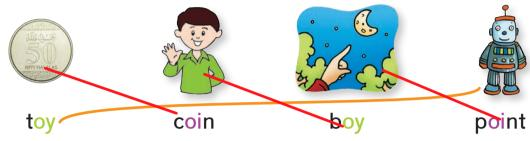
read and talk about a traditional sport.

مراحتا قرازم Ministry of Educ**Now go to page 102** 2022 - 1444









2 Listen, say, and match.

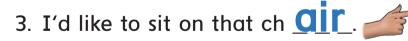




3 Write ere, ear, or air.













Advice Time

healthy mind needs a healthy body.









Listen and match the parts. Then chant.



I'd like to ... but

I'd like to play tennis

I'd like to try falconing

I'd like to try riding

I'd like to try scuba diving

I'd like to try rock climbing

I'd like to try sky diving-

I'd like to try cooking

I'd like to try painting

but there is no rock. but don't know how.

but I have no horse.

but I have no falcon.

but there is no sea.

but there is no plane.

but I have no racket.

but don't know how.



Try photography!

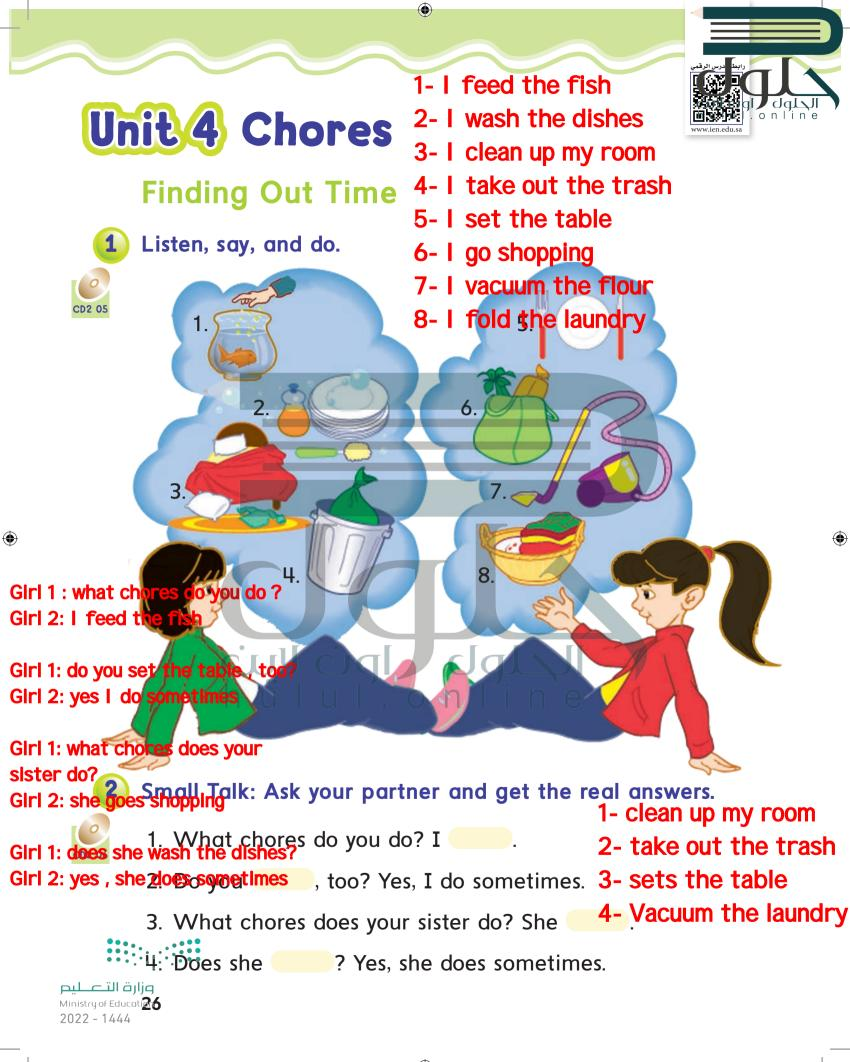
I have no camera and don't know how!

I Can ...

- read and write words with oi, oy; coin, boy, ere, ear, air; where, bear, hair.
- •match and chant the I'd like to ... but chant.



مبلحتا قالق Ministry of Educ**how go to page 103** 2022 - 1444



WC3_2022_COMBO.indb 26 4/4/22 6:44 PM



3

Check Your Chores



Can you check your answers and find out your score?

Yes (2 points) Sometimes (1 point) No (0 points)

			Always	Sometimes	Ne	ver
1.	Do you	feed the fish?	()	()	()
2.	Do you	set the table?	()	()	()
3.	Do you	wash the dishes?	()	()	()
4.	Do you	vacuum the floor?	()		()
5.	Do you	clean up your room?) ()	()	()
6.	Do you	go shopping?	()		()
7.	Do you	take out the trash?	(_)	()	()
8.	Do you	fold the laundry?	()	()	()

Total

13 or more I'm a great helper at home.

9-12 I'm a good helper at home.

5-8 I'm an average helper at home.

0–4 I'm a poor helper at home.



I Can ...

 ask a partner two questions about his or her chores.



27

say what kind of helper I am at home.

<mark>صيلحتاا ق ازم</mark> Ministry of Education 2022 - 1444







Listen and practice saying the words in pairs.



Person A

1. feed

2. set

3. wash

4. vacuum

5. clean

6. go

7. take

8. fold

Person B

feeds

sets

washes

vacuums

cleans

goes

takes

folds





Listen and chant Chores.



I wash the dishes.

You wash the dishes.

He washes the dishes.

She washes the dishes.

We wash the dishes.

You wash the dishes.

They wash the dishes.







Make Sentences

Can you draw three different color lines and make three sentences?

feed

I feeds

the fish.

He wash

the dishes.

She washes

the table.

They

set







✓I Can ...

- choose a verb and say two forms of it (example: take / takes).
- chant the Chores chant.



Dulcil alignment of Education o

Rhythms and Reading







Listen and chant with actions.

Clever Robot

The smartest ever seen.
He washes my dishes,

And keeps the house clean.

He bakes my bread,

And makes me a drink.

He sits by the fire,

And gives me a smile.



میلحتا قرازم Ministry of Educati**30** 2022 - 1444





3 What Are They Doing Now?



Write each phrase in the right place. Listen and check.

She usually vacuums and cleans up feeds the fish and goes playing games and sitting watching TV and eating

What is the good helper doing now?

She usually vacuums and clean up her room

Early in the morning or in the afternoon!

What is she doing now?

She's Watching tv and eating a snack.

Her room is clean, her chores all done!

What is the good helper doing now?

He usually Feeds the fish and goes shopping

Early in the morning or in the afternoon!

What is he doing now?

He's **Playing games and sitting** back.

The fish is full, his chores all done!

I Can ...

- read the Clever Robot chant by myself.
- complete What Are They Doing Now? and say it.



31

وزارة التعليم Ministry of Education 2022 - 1444









car





fork

teacher



- 1. He is playing with a toy c <u>a r</u>.
- 2. There is a horse on the f a r m.
- 3. He is a doct $\mathbf{O}\mathbf{\Gamma}$.
- 4. Judy has three broth <u>e</u> <u>r</u> s.
- 5. Do you have a sist <u>e</u>r?
- 6. They like to play in the p ark.
- 7. He is eating with a f Ork.
- 8. It's d <u>a r</u>k at night.



Advice Time

on't put off until tomorrow what you can do today.





Spelling Bee

Can you listen to the word and then spell it?



►I Can ...

- read and write words with ar; car, er; teacher, and or; fork.
- write and spell words with ar, er, and or by myself.



صلحتاا قرازم

Ministry of Educ**Now** go to page 105 2022 - 1444

Unit 5 Yesterday and Todav

Finding Out Time

Listen and practice saying the times.





2 Small Talk: Ask your partner and get the real answers.



- 1. What time do you get up in the morning?

 I usually get up at 6:00 o'clock
- 2. What time did you get up yesterday? Yesterday, I got up at **Six thirty**
- 3. What time do you go to bed?
 I usually go to bed at nine. thirty
- 4. What time did you go to bed yesterday?

Yesterday, I went to bed at ten o'clock

ميلحتا قرازم Ministry of Educati**34** 2022 - 1444



Can you interview your teacher and friends?



What time do I usually go to you go to bed? bed at nine thirty. What time did you go Yesterday, I went to to bed yesterday? bed at ten o'clock.

Name	Usually	Yesterday
Teacher	11 00	12:00
Friend CUI C	1919 30 gl	10:00
Friend 2	9:00	9:30

I Can ...

 tell the time from one o'clock to twelve o'clock (on the hour).

GOAL 33

• ask about bedtime using usually and yesterday.

GOAL 34

35

وزارة التعليم Ministry of Education 2022 - 1444



Grammar in Action

Listen and practice saying the words in pairs.





- 1. get up
- 2. eat lunch
- 3. come home
- 4. do my homework
- 5. take a bath
- 6. go to bed

Person B

got up
ate lunch
came home
did my homework
took a bath
went to bed





Listen, point, and chant.



	usually	yesterday	
1.	get up I usually get up at		
2.	Yesterday, I got u eat lunch I usually eat lunch	ate lunch at twelve o'clock	
	Yesterday, I eat l	unch at one o'clock	
3. (1) U	come home I usually come home		
	Yesterday, I came	to home three thir	ty
4.	do my homework I usually do my hon	did my homework ne work at five thir	ty
The state of the s	Yesterday, I did m	y home work at eigl	nt thirty
5.	take a bath I usually take a bat	took a bath h at eight o'clock	
	Yesterday I took a	bath at six o'clock	
6.	go to bed I usually go to bed	went to bed at ten o'clock	
	Yesterday, I went	to bed at nine thir	ty







What Time Is It?



Can you listen to the sentences and point to the time on the clocks?

(

7:00

7:30

3.

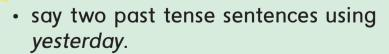


4. 9:30 5. 1:10 6. 2:20

7. 4:15 8. 5:30 9. 5:10

10. 9:25 u 11. 10:15 u 12. 11:45

✓I Can ...



ook at a clock and say what time it is.



مرادتا قبازم Ministry of Edu**Mow** go to page 106

7 Unit 5

4/4/22 6:44 PM









Listen, chant, and do.



What Time Do You Do It?

At six o'clock,

I jump out of bed

And brush my teeth.

At one o'clock,

I finish school

And ride the bus home.

At two o'clock,

I eat my lunch J

2.00

6:00

And meet my friends.

At ten o'clock,

I jump into bed

And dream a lot!





Point and read by yourself.








Action Game

CD2 21

Can you mime what you do at these times?



<u> Pيلحتاا</u> قرازم Ministry of Education 2022 - 1444

Unit 5

39

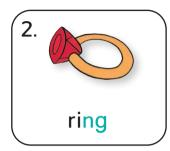


Phonics

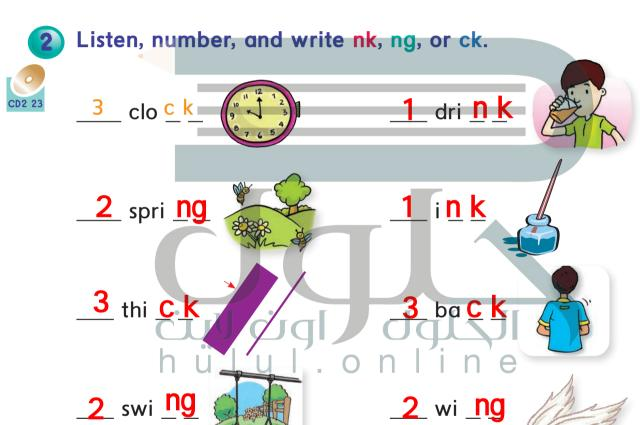












Advice Time

Early to sleep, early to rise, makes you healthy and wise.



A





Can you write the words beside the pictures?

- 1. Is this a Yes, it is.

whale ?

cheese

2. Do you like Yes, I do.

Yes, he is.

3. Is he on the

ship

4. Can you call me on the

phone

5. Do you like Yes, I do.

Okay.

chocolate ?

6. Do you see a Yes, I do.

shark

I Can ...

say, spell, and write words that end in ng;
 spring, nk; think, ck; clock.



7

write one word starting with each of the
 following, sh, ch, ph, and wh, and read them.

وزارة التعـــ

41 Unit 5

Ministry of Educ**How go to page 107** 2022 - 1444

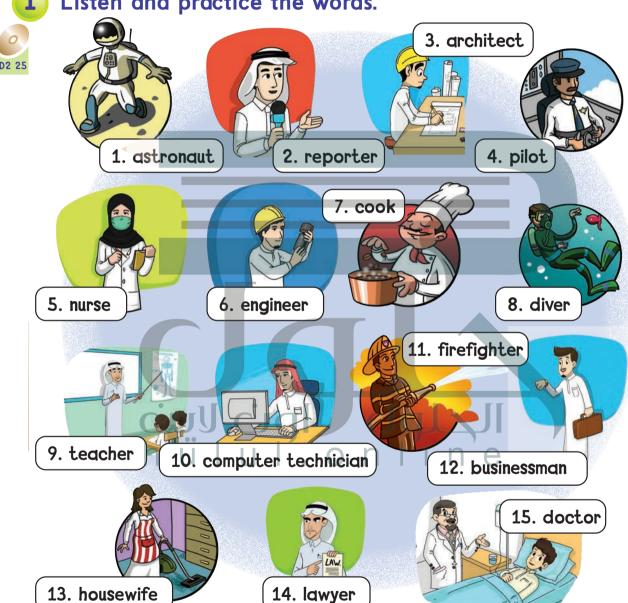


What does your dad do? He is a teacher

What does your mom do?

Finding Out Time She is a doctor

Listen and practice the words.



Small Talk: Ask your partner and get the real answers.

1. What does your dad do? He's a (an) a business man

2: What does your mom do? She's a (an) a teacher

وزارة التعطيم Ministry of Education 2 2022 - 1444

What's your dad's name? my dad's name is Ahmas What does he do? He is a pilot



Challenge Time!

Can you interview your friends?



What's your dad's name is Omar.

My dad's name is Omar.

What does he do?

He's a pilot.

Name	Dad or Mom's name	His or her job
Friend 1	Alan	architect
Friend 2	ü I jack on I	pilot
Friend 3	Adnan	engineer

✓I Can ...

- · do an interview about jobs with a partner.
- say my dad's job.



صيلحتا قرازم Ministry of Education 2022 - 1444

43

Grammar in Action

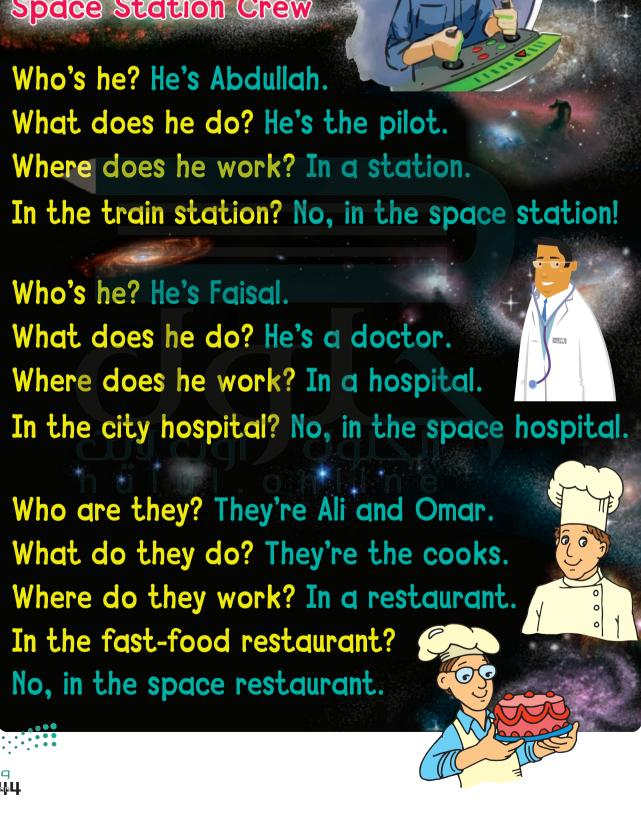


Listen and chant in pairs.



Space Station Crew







What D

What Do They Do?



1. Their jobs







2. Where they work







- 3. What they do. Number in the correct order.
 - 2 They put out fires.
 - 3 They fly planes.
 - 1 He helps sick people.

✓I Can ...

- chant the Space Station Crew chant.
- say two jobs and what they do.





مراحتا قبازم Ministry of Edu**Mow** go to page 108







when I grow up,

I want to be a designer

When I grow Op,

I want to be a baker.

When I grow wo,

I wont to be a TV reporter.

When I grow up,

I want to be a scientist

When I grow up,

I want to be a writer.

When I grow up,

I want to be a doctor!

When I grow Op,

I want to be a presenter.

When I grow O,

I want to be a teacher.



وزارة التعطيم Ministry of Education 6 2022 - 1444





Job Guessing Game

He wants to



Listen, circle the answers, and guess what Saeed be astronaut. wants to be. Ask and answer with a partner.

		Saeed	Your friend
निस	1. Where do you want to work?	in my country in different countries	I want to work in my country
	2. What do you want to do?	I want to travel and meet people. I want to live in the city and work in an office.	I want to live in the cit and work in an office
	3. Do you want to learn many languages?	Yes	yes, I'd like to speak different languages
	4. Are you planning to study?	Yes	yes, I am
	5. Do you like to travel?	Yes No in 6	yes, of course
	6. Do you like to help people?	Yes No	yes, of course

I Can ...

- point to and read the Jobs chant by myself.
- talk about what someone wants to be when he/she grows up.



<u>صلحتاا</u> قرازم Ministry of Education 2022 - 1444

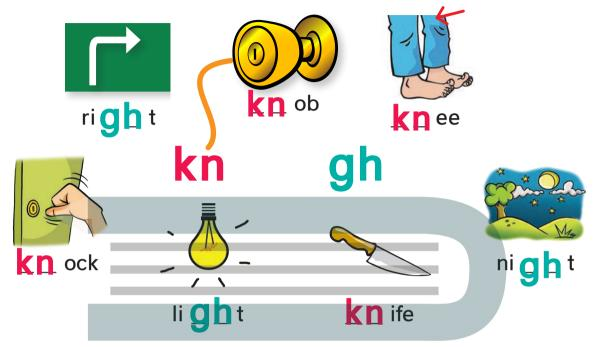


Phonics



Listen, say, and match. Then write kn or gh.





2 Listen, say, and number. Then read.



1	2	3
/z/	/s/	/ız/
J C		hellow Hellow
reads	walks	teaches

sleeps 2 eats 2 brushes 3 comes 1 washes 3 cleans 1 folds 1 goes 1 plays 1 watches 5 runs 1 catches 3







Listen and point to the numbers. Then chant.



One Thousand Stars I like to count the stars at night Ten at a time, Ten, twenty, thirty, Forty, fifty, sixty, Seventy, eighty, ninety, ONE HUNDRED! Let's count together! A hundred at a time! One hundred, two hundred Three hundred, four... Four hundred, five hundred, Six hundred, seven... Seven hundred, eight hundred, Nine hundred... ONE THOUSAND stars at night!



 spell and write words with kn; knife, gh; night and verbs ending in s or es.

count up to one thousand.



ماردتا قالم Ministry of Educ**how go to page 109** 2022 - 1444

49



Unit 7 Fun on the Weekend

Finding Out Time



1 Listen and practice. Then do it in pairs.



Regular Verbs

- 1. I cleaned my room.
- 2. You practiced on the trampoline.
- 3. He watched a DVD about sharks.
- 4. He kicked a ball for three hours.
- 5. They played computer games.
- 6. Fahad studied for six hours.
- 7. Ali cooked breakfast.
- 8. Noura stayed home.

That's boring.

That's great!

That's scary!

That's okay.

That's great!

That's fantastic!

That's great!

That's boring.







Examples:

S1: What did you do over the weekend?

S2: I kicked a ball for three hours.

S3: That's okay.

S1: What did you do over the weekend?

S2: I watched a new DVD.

S3: That's great!

S1: What did you do over the weekend?

S2: I studied for six hours.

S3: That's fantastic!







2 Ask, Listen, and Comment



- 1. That's fantastic!
- 2. That's great!
- 3. That's okay.
- 4. That's boring.
- 5. That's scary!
- Sit in a circle.Ask, answer, and make comments.

What did you do over the weekend?





I Can ...

- ask a partner about his or her weekend and get the answers.
- listen to someone's answer about what he or she
 did over the weekend and make a comment.





51

مرارت التعليم Ministry of Education 2022 - 1444







I won't go



Listen and practice.



I practiced	We practiced
You practiced	You practiced
He / She practiced	They practiced





Listen and chant Past Tense Regular Verb Chunks.

1. practiced, practiced → I practiced my English.

2. watched, watched → You watched a DVD.

3. cooked, cooked → She cooked breakfast.

4. kicked, kicked → He kicked a ball.

5. cleaned, cleaned \rightarrow They cleaned the house.

6. stayed, stayed → We stayed at home.

7. played, played → You played outside.

8. studied, studied → You studied a little.







Regular Verbs		
for ed say /t/	for ed say /d/	
practice – practiced	clean – cleaned	
watch – watched	stay – stayed	
cook - cooked	play – played	
kick - kicked	study – studied	







4 Verb Game


CD3 07

Can you write and play the Verb Game and beat a partner?

Verb Game 1 (practice)

cooked	practiced	played
watched	kicked	studied
λ	cleaned	stayed





I Can ...

- say the past form of six regular verbs.
- say two things that I did over the weekend.



GOAL 52

53

ملحتا قرازم Ministry of Education 2022 - 1444



Reading and Writing





How much flour / hülullo How many tomatoes ...? We have some / We don't have any ...

1 Listen and read. Circle the answers in the chart.

CD3 09

How much flour do we need?

2 cups of flour

How many tomatoes do we need?

4 tomatoes

WE NEED =	HOW MUCH	HOW	WE HAVE/
		MANY	WE DON'T HAVE
flour	1 cup 2 cups		YES NO
oil	½ a cup 1 cup		YES NO
cheese	1 cup 3 cups		YES NO
tomatoes		4 6	YES NO
peppers		2 3	YES NO
mushrooms	9 0017 0	10 8	YES NO

CD3 10

Why don't we make a pizza?

We have some flour, but we don't have any oil.

- Listen and circle YES or NO in the chart. Practice in pairs.
- 3 Write two sentences with *some*, *any*, and *but*.

We have some tomatoes ut we don't have any peppers

but we don't have any mushrooms have some cheese

Ministry of Educati**5,4** 2022 – 1444



Ordering in a Restaurant

Can you be a waiter or waitress and take an order from a partner?

APPETIZERS Leek soup Blue cheese SIDE DISHES APPETIZERS MAIN COURSE Spaghetti with meat sauce Seafood spaghetti DESSERTS

Examples:

S1: What would you like?

S2: I'd like leek soup, seafood spaghetti, green salad, and ice cream, please.

S1: What drink would you like?

S2: I'd like green tea, please.

S1: Sure. Just a moment.

S1: What would you like?

S2: I'd like Blue cheese, Turkey mayonnaise, French fries, and

Fruit salad, please.

S1: What drink would you like?

S2: I'd like Honey tea, please.

S1: Sure. Just a moment

SPECIAL onnaise

please.

I Can ...

 ask and answer questions with How many and How much and make sentences with some and any.
 read an English menu and order at a restaurant.

GOAL 53

GOAL 54

صلحتا قرازم Ministry of Education

2022 - 1444



Phonics

Listen, read, and practice.






nt



tent



Listen and check (✓) nd or nt. Then complete the words.



Listen and circle the words ending in nd and nt. Then chant.



There is sand all around There is sand in my hand. Golden sand in the sun!

There's a tent on the land, There's a tent on the sand. Golden sand in the sun!

Advice Time

Actions speak louder than words.



وزارة أحتا قرازم Ministry of Education 2022 - 1444





In the Shopping Mall



Can you be an information person and show a partner the right store?

BILI GOA' SUITS AND C

Examples:

S1: Can I help you?

S2: Yes, please. Where can I get mangos, grapefruit, and oranges?

S1: Right over there at Julcy Fruits.

S2: And where can I get suits and coats?

Can I he S1: Right over there at Billy Goats Suits and Coats.

S2: Thanks!

S1: You're welcome.

S1: Can I help you?

S2: Yes, please. Where can I get boots, shoes, and sandals?

S1: Right over there at Blue Cow Shoes.

S2: And where can I get snowboards and skis?

S1: Right over there at Snow Go.

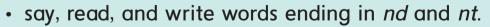
S2: Thanks!

S1: You're welcome.

Right over there ..

Yes, please. Where can I get ... suits, coats, boots, shoes, sandals, mangos, grapefruit, oranges, snowboards, and skis?

I Can ...





GOAL 56

• read English store signs in town.

مبلحتا قرازم Ministry of Edu**Now go to pages 110, 111** 2022 - 1444



Finding Out Time



1) Listen and practice. Then test a partner.

What good / bad things happened to you last year?



Irregular Verbs

Good Things

- 1. I won a table tennis game 21 to 3.
- 2. I got first place in a race.
- 3. I was team captain.
- 4. I made a rocket.
- 5. I saw a rainbow.

Bad Things

- 6. We lost a football game 8 to 0.
- 7. I caught a cold.
- 8. My dad had an operation.
- 9. I broke my leg.
- 10. We were stuck in an elevator.





















وزارة التعطيم Ministry of Education 8 2022 - 1444



2 Ask, Listen, and Comment

1. Can you ask a question?

What happened to you yesterday / last week / last month / last year?



I won a table tennis game 21 to 3.



- 1. Congratulations!
- 2. So did I.
- 3. How nice!
- 4. Sorry about that.
- 5. How scary!

Examples:

S1: What happened to you last week?

S2: I caught a cold.

S1: Sorry about that.

S1: What happened to you last week?

S2: I saw a rainbow.

S1: So did I.

S1: What happened to you last week?

S2: I was team captain.

S1: How nice!

I Can ...

- talk about a good or a bad thing that happened to me in the past.
- quickly make comments about what happened in the past.



59

مرارت التعطيم Ministry of Education 2022 - 1444



Grammar in Action





I won	We won
You won	You won
He / She won	They won

2 Listen and chant Past Tense Irregular Verb Chunks.



- 1. lost, lost \rightarrow I lost a tennis match.
- 2. won, won \rightarrow We won a football game.
- got, got → I got 200 points in a computer game.
- 4. was, was → I was sick.
- 5. made, made → I made a tree house.
- 6. saw, saw → I saw a rainbow.
- 8. had, had \rightarrow We had a cake.
- 9. broke, broke I broke my glasses.
- 10. were, were → We were happy.





Irregular Verbs		
win – won	see – saw	
lose – lost	catch – caught	
get - got	have, has – <mark>had</mark>	
am, is – was	break – broke	
make – made	are - were	





4

Verb Game



Can you write and play the Verb Game and beat a partner?

Verb Game 1 (practice)

was	had	made
got	caught	saw
lost	broke	were



Verb Game 2



I Can ...

- say the past form of six irregular verbs.
- say two sentences using past tense rregular verbs.





61

مرارة التعطيم Ministry of Education 2022 - 1444

Reading and Writing







Listen and read. Then chant.



My Brother Khaled

My brother Khaled
Went to the cupboard,
To find something to eat.
But when he got there,
The cupboard was bare,

And so he had nothing to eat.

He went to the grocer's,

To buy some fruit and milk.

But when he came back,

He was holding

an empty brown bag!

Poor Khaled!



My brother Richard
Goes to the cupboard,
To find something to eat.
But when he gets there,
The cupboard is bare,
And so he has nothing to eat.
He goes to the grocer's,
To buy some fruit and milk.
But when he comes back,
He is holding
an empty brown bag!
Poor Richard!



Practice in pairs. Then change the ver

went got was had went



gets

is

has

goes

comes

is

<u>صلحتاا</u> قرازح Ministry of Educat **62** 2022 - 1444



3

What did they cook?

Listen to the chant and circle the words. Can you say what they cooked?

We had some *meat* / chicken, but we didn't have any cheese / butter.

We had some *tomatoes* / salad, but we didn't have any *macaroni* / bread.

We had some carrots / onions, but we didn't have any potatoes / apples

We had some *rice* / *flour*, but we didn't have any *eggs* / oil.

We had some juice milk, but we didn't have any mustard ketchup.

Change the words and rewrite the chant with a partner. Exchange chants. What can you cook?

Comment on the chant. I think it's boring / interesting / funny / easy / difficult.

I Can ...

- read and write the My Brother Khaled chant in the past or present tense and add my own pictures.
- use *some* and *any* in sentences and write a new chant.



مرارة التعطيم Ministry of Education 2022 - 1444



Phonics

1

Listen, point, and practice.



f	ph	gh
frog	phone	laugh

2

Listen and circle f, ph, or gh. Then complete the words.



1. <u>f</u> riends



f ph gh



f ph gh



f ph gh







Listen and read. Then chant.



Enough!

Don't laugh!

I know it's tough!

But it's lots of fun!



4

Complete the sentences with the words.

(enough photo funny)

- 1. No, thank you. I don't want any more. It's **enough**.
- 2. It's a **funny** story. It makes me laugh.
- 3. Can I see your **photo**? You look really cool!

Advice Time

..: injoy your life and be happy.







A Fun Day



Read what Mohammed wrote about his day.

Yesterday, we went to an adventure park. Our father drove us there

He saw me / you / him / her He drove us / them

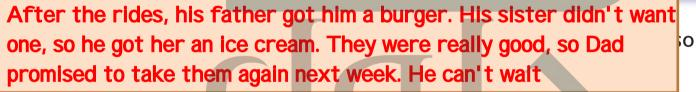


6:

Yesterday, Mohammed went to an adventure park. Their father drove them there.

Mohammed and his sister saw some friends from school and played with them. Then they went on rides with their parents.

It was great fun!





Can you rewrite about Mohammed's day?

Yesterday, Mohammed went to an adventure park. Their father drove them there.


Mohammed and his sister saw ...

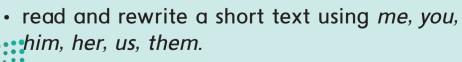
After the rides, his father got ...

Your writing is so neat.



I Can ...









وزارة التعطيم

Ministry of Edu**Now** go to pages 112, 113

2022 - 1444



Unit 9 My School is Cool!

Finding Out Time

Listen and practice.



What's the name of your school?

Littlerock Elementary School. Bedrock Elementary School.

How many students are there in your school?

About 1,000 / 500 / 100. I don't know.



Do you have school lunch at your school?

Yes, we do. Every day. / No, we don't. We bring our own. Does your school have a school bus? المشار

> Yes, it does. It has a big yellow bus. / No, it doesn't.

Do you have a 5.



What time does



It starts at 7:00 / 7:30 / 8:00 / 8:30.

Practice in pairs and change the information.







My School



Can you fill in the blanks and then talk about your school?



Hi! Let me	introduce	my	school	•
------------	-----------	----	--------	---

The name of my school is

There are about students in my school.

school lunch at our school. We

Our school a school bus.

a school uniform. We

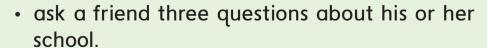
Our school starts at



Your school sounds cool!

Wow! That's a lot of students!





write about my school and talk about it.



وزارة التعليم Ministry of Education

2022 - 1444



Grammar in Action



Listen and chant Which + Present and Past Tense.



Which subject do you like most this year?
 This year I like math.

Which subject did you like most last year?Last year I liked PE.

3. Which grade are you in this year?

This year I am in the 6th grade.


4. Which grade were you in last year?

Last year I was in the 5th grade.____

5. Which city do you live in?

I live in Najran.

6. Which city did you and your parents go to last year?
Last year we went to Riyadh.





- 2 Ask a partner the questions and get the real answers.
- 1 Listen and practice. Then do it in pairs.



Ministry of Educati**68** 2022 – 1444



4 Sul

Subject Race



Can you write and play Subject Race and beat a partner?

Subject Race 1 (practice)

language	science	math
social studies	\longrightarrow	English
PE	art	history



Subject Race 2





- talk about my favorite subject this year and last year.
- say which grade I'm in this year and which grade I was in last year.



69

مرارت التعطيم Ministry of Education 2022 - 1444





Listen and read. Then chant.



Rana Had a Little Lamb

Rana had a little lamb.

Its fleece was white as snow.

Everywhere that Rana went,

The lamb was sure to go.

It followed her

to school one day,

Which was against

the rules.

It made the children

laugh and play,

To see a lamb

at school.



Rana has a little lamb.

Its fleece is white as snow.

Everywhere that Rana goes,

The lamb is sure to go.

It follows her to school one day,

Which is against the rules.

It makes the children laugh and

play,

To see a lamb at school.



had was went was followed was made

is goes is follows is makes







Listen, Match, and Present

Can you copy the rules, add pictures, and make a poster?



Our English Class Rules

Don't shout; for help when you have a problem.

Listen English in class!

Stand up when you present.

Ask speak clearly.

Don't forget too much noise when you play games.

Use to the teacher.

Don't make to do your homework.

Speak your CD when you study English.



STUCK!

Can I see your pictures? Very nice!



• read the *Rana Had a Little Lamb* chant, rewrite it in the present tense, and present it with pictures.

read, write Our English Class Rules, make
 a poster with pictures, and present it.





71

مرارت التعليم Ministry of Education 2022 - 1444













2 Listen and complete the words. Use sc, sk, or sq.















S Q ueeze



S C ary

S C an



S K irt



S q uid







- He's sk_ate_____.It's a dangerous sport.
- 3. He likes the sea.

 He's sc_ary







Advice Time

hat is learned in youth is carved in stone.



مرارة القالة 1444 - 1444





My School



Can you read and then write about your school?
Use photos or draw pictures.

I live in a small town. I have a lot of friends and we all go to the same school.

Our school is really cool!

There are about 20 classrooms, a library, a big yard, and an art workshop.

The principal's office and the teachers' lounge are on the ground floor.

There are "smart classrooms" in our school with computers, projectors, and interactive boards!

We really like using our "smart classroom."



Now write about your school.

I live in **Riyadh** (name of town)

I have lots of friends in my school. There are about 30 classrooms, a library, a big yard, and an art workshop. There are many teachers here, but my favorite teacher is Mr Mazen. He teaches us Arabic and he's great. My favorite subject is English. There are "smart classrooms" in our school with computers, projectors, and interactive boards! We really like using our "smart classroom"

I Can ...

- say, read, and write words beginning with sc, sk, and sq.
- read about someone's school and write about
 my own school.



Ministry of Edulow go to pages 114, 115



Unit 10 A Healthy Life

Finding Out Time



Listen and practice. Then test a partner.



What should you do to live a healthy life?

Good Things I Should Do

- 1. I should get up early.
- 2. I should drink a lot of water.
- 3. I should eat three meals a day.
- 4. I should brush my teeth well.
- 5. I should do some exercise.
- 6. I should go to bed early.

Bad Things I Shouldn't Do

- 7. I shouldn't eat too much junk food.
- 8. I shouldn't drink too much soda.
- 9. I shouldn't watch too much TV.
- 10. I shouldn't stay up late.
- 11. I **shouldn't play** too many computer games.
- ...12::::shouldn't skip breakfast.



puلدتاا قرازم Ministry of Educati**74** 2022 - 1444



2

Healthy Life Test



Can you say if you live a healthy life every day?

- 1. Practice the frequency markers.
- 2. Do the questionnaire. Add up the total score.
- 3. Talk to a partner about your score.

	l always do (10 points)	l usually do (8 points)	I sometimes do (5 points)	l usually don't (2 points)	I never do (O points)
1. I get up early.					
2. I eat breakfast.					
3. I go to bed early.					
4. I brush my teeth.					
5. I play with my friends.					
6. I play outside.					
7. I take a bath or shower.					
TOTALS					

50–70 points

I live a very healthy life.

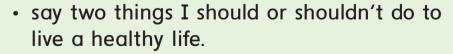
30–50 point

live a so-so healthy life

Less than 30 points

I don't think I live a healthy life





say if I live a healthy life or not.



75

<u>صلحتاا</u> قرازم Ministry of Education 2022 - 1444



Grammar in Action



Listen and chant Past Tense Questions and Answers.



Did you get up early this morning?
 Yes, I got up early this morning.
 No, I didn't get up early this morning.





Did you drink milk this morning?
 Yes, I drank milk this morning.
 No, I didn't drink milk this morning.





Did you eat breakfast this morning?
 Yes, I ate breakfast this morning.
 No, I didn't eat breakfast this morning.





4. Did you brush your teeth this morning? Yes, I brushed my teeth this morning. No, I didn't brush my teeth this morning.





2 Ask a partner the questions and get the real answers.





Regular Verbs	Irregular Verbs
play – <mark>played</mark>	get up – got up
talk - talked	eat - ate
brush - brushed	do - did
watch - watched	go to bed - went to bed
	drink – <mark>drank</mark>



4 Verb Game

Can you write and play the Verb Game and beat a partner?

Verb Game 1 (practice)

drank	ate	brushed
did	stayed	played
followed	got	went



Verb Game 2





- answer two past tense questions about what I did this morning.
- ask a partner or teacher two questions
 about what they did this morning.



مرات التعليم Ministry of Education 2022 - 1444

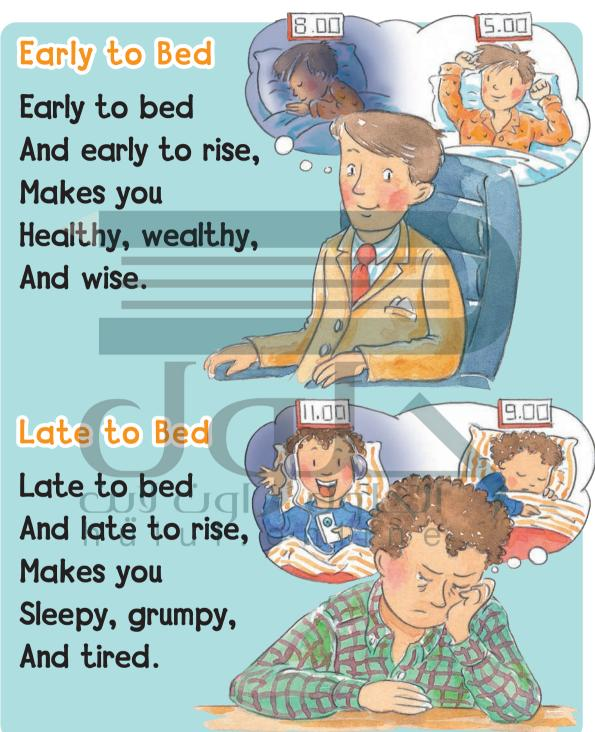












Practice in pairs. Person A says Early to Bed first, then Person B says Late to Bed. Then change.

وزارة التعطي Ministry of Educati**718** 2022 - 1444



3 What's the matter?

Can you listen, read, and match with the pictures? Mime and practice in pairs.

I have a headache.

Did you play too many co

Did you play too many computer games? Yes, I did. I know I shouldn't, but the new games were really exciting!

I have a toothache.

Do you brush your teeth every day?

Well, usually. But sometimes I forget.

I have a stomachache.

Did you have breakfast in the morning?

No, I didn't. I know I should, but I wasn't hungry.

I have an earache.
Do you clean your ears?
Well, I try. But sometimes I forget.









I Can ...

- read and practice the Early to Bed chant by myself.
- ask and answer questions about aches and give reasons.



79

<u> Pيلحتاا قرااح</u> Ministry of Education 2022 - 1444



Phonics










Listen and complete the words. Use ur or ir.









Read and then listen



Story of a Horse from a Farm A horse from a farm asked a purple bird in the park, "Do you like corn?" "Yes, I do," answered the purple bird. And chirp, chirp, she flew away.



Good health is a crown the healthy wear that only the sick can see.



وزارة التعطيم Ministry of Educat 2022 - 1444





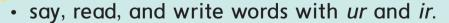
Clothing Store

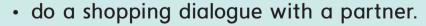


Can you be a storekeeper and do the shopping dialogue with a partner?











وزارة التعطيم Ministry of Edu**Now** go to pages 116, 117 2022 - 1444

Unit 10 81


WC3_2022_COMBO.indb 81



Unit 11 Hanging Out in Town

Finding Out Time

1 Listen and practice. Then act out in pairs.



WC3_2022_COMBO.indb 82

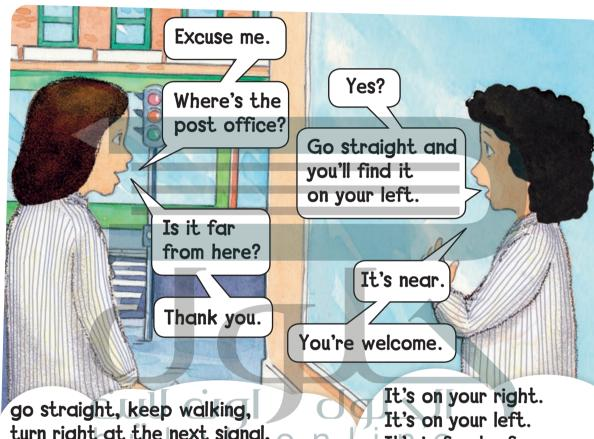
4/4/22 6:46 PM



Showing the Way



Can you give a partner directions to a place? Use the map on page 82. Start at the yellow circle.




turn right at the next signal, turn left at the next / second corner

It's infront of you. It's behind you. It's opposite the bus stop.

It's next to the school.

I Can ...

- tell a partner how to get to two places on the map.
- give someone directions in my town when ····I'm asked.



وزارة التعليم Ministry of Education 2022 - 1444





Listen and chant Going To.



I want a stapler and staples.
 I'm going to the stationery store.



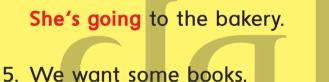
You want some candy.
 You're going to the candy store.



My brother wants a new DVD.He's going to the DVD store.



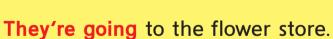
4. Mom wants some bread and cakes.
She's going to the bakery.





We're going to the bookstore.

6. Grandma and Grandpa want some flowers and pots.





Listen and practice. Then do it in pairs.



I'm going	We're going
You're going	You're going
He's / She's going	They're going

صلحتاا قرازم Ministry of Educat **84** 2022 − 1444



Shopping Game

Can you play the Shopping Game and beat a partner?

Where are you going?

bakery	stationery store	coffee shop
DVD store	bookstore	flower store
butcher shop	convenience store	supermarket



What do you want?

a stapler	some candy	a new DVD
some bread and cakes	some books	some flowers and pots
some meat	a newspaper	N Gome eggs

That's right! Well done. It's fun. Let's do it again.

I Can ...

- say six names of stores.
- say what I want and where I'm going to buy it.



وزارة التعطيم Ministry of Education 2022 - 1444

Reading and Writing







Listen and read. Then chant.



There Was a Little Green House

There was a little green house, And in the little green house, There was a little brown house. And in the little brown house, There was a little yellow house, And in the little yellow house, There was a little white house, And in the little white house, There was a little red heart. There was a little green box,



And in the little green box, There was a little brown box, And in the little brown box. There was a little yellow box, And in the little yellow box, There was a little white box. And in the little white box.

Change "house" to something else and chant in pairs.



bottle

fish

book

doll

letter













وزارة العصلات Ministry of Education 2022 - 1444



Challenge Time! ---

There are ...
There were ...



Write, Draw, and Present



Can you write your own version of the *There Was* a Little Green House chant and add pictures? Use words for rooms and things in the rooms.

A Big White House

There was a big white house,

And in the big white house,

There were two floors.

And on the first floor,

There was a living room

And next to the living room,

There was a **dining room**

And on the second floor,

There were two bedrooms,

And in the bedrooms,

There were beds, chairs, and clothes

Talk about the rooms in your house and the things in them.

I Can ...

- read and chant the There Was a Little Green House chant.
- write my own version of the There Was
 a Little Green House chant, add my own
 pictures, and present it.





<u>صلحتاا</u> قرازم Ministry of Education 2022 - 1444



Phonics



Listen, point, and practice.



u_e cube



ue barbecue



Listen and number. Then unscramble the letters and write.



00

stuesi 1: **tissue**

3: cute

TUE

deTsuya
2: Tuesday



eguh

1: huge



i. Huge



ubel

tuec

2: blue



eulg 1: glue

uqmsoe
2: mosque

Unscramble the words and write the sentences. Begin with a capital letter.

garden

have

barbecues

like

to

in

our

June

we

We like to barbecues in our garden in June

gave

of

glue

my

friend

me

(a) (

huge

bottle

My friend gave me a huge bettle of glue

Advice Time

He who shows you the right way is the same one who follows it.

مرارت التكليم Ministry of Educat **88** 2022 - 1444





Signs



No shouting

Can you read the signs?
No Parking keep













7.



10.







9





WARNING



Please Switch Off All Cell Phones

Warning! **Please** Switch Off All Cell

Phones

8.

5.



DO NOT LITTER

Please Do Not



No Eating No Drinking

No Eating

No Drinking



No Balls



say, read, and write words with u_e (clever e) and ue.

read six signs in my town in English.



وزارة التعطيم

Ministry of Edu**Now** go to pages 118, 119

2022 - 1444

89



hree / four /

nine hours.

Unit 12 My Dream Vacation

Finding Out Time



Listen and practice. Then do it in pairs.



Examples:

S1: Where are you going?

S2: I'm going to Sydney.

S1: How long does it take to get there?

S2: It takes about sixteen hours.

S1: What are you going to do there?

S2: I'm going to stay at an English camp.

S1: Where are you going?

Where

S2: I'm going to Vancouver.

you go S1: How long does it take to get there?

S2: It takes about fifteen hours.

S1: What are you going to do there?

S2: I'm going to do sightseeing.

S1: Where are you going?

S2: I'm going to Dubai.

S1: How long does it take to get there?

وزارة التعطيم Ministry of Education 2022 - 1444



2 In-Flight Ordering

Example:

S1: Good evening. What would you like to drink?

S2: Hi. I'd like some water, please.

S1: Water, or cola?

S2: Water, please.

S1: Here you go.

S2: Thank you.

S1: You're welcome.

S1: Good evening. What would you like to eat?

S2: Hi. I'd like some noodles, please.

S1: Noodles or rice?

S2: Noodles, please.

S1: Here you go.

S2: Thank you.

S1: You're welcome civil cig J dgl

S1: Good evening. What are you going to drink

after dinner?

S2: Hi. I'd like some tea, please.

S1: Tea or green tea?

S2: Green tea, please.

S1: Here you go.

S2: Thank you.

S1: You're welcome.

• • • • • • •

e an order

ou go.

Thank you.

e welcome.

uice, apple juice, water, or cola?

fish? Noodles or rice?

fee, green tea, or juice?

akes, and

endant and

GOAL 89

GOAL 90

مرارة التعطيم Ministry of Education 2022 - 1444



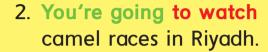
Grammar in Action

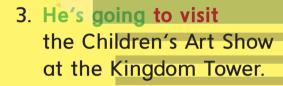


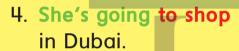
Listen and chant Going To + Verb.

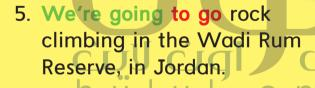


1. I'm going to visit the city of Abha in Asir.









They're going to eat traditional dishes in Lebanon.









2 Listen and practice. Then chant in pairs.



I'm going to visit	We're going to visit
You're going to visit	You're going to visit
He's / She's going to visit	They're going to visit

<u>میلحتاا</u> قرازح Ministry of Educat **9:2** 2022 - 1444



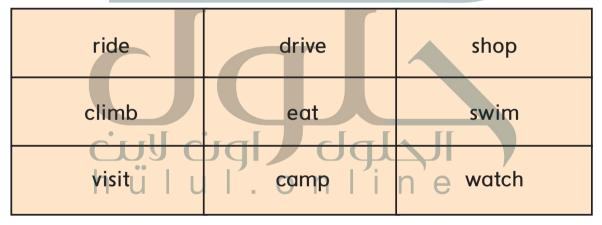
3 Travel and Do

Can you play Travel and Do and beat a partner?

Where are you going?

Najran	Lebanon	Jordan
Dubai	Jeddah	Dammam
Riyadh	Oman	Jizan

What are you going to do there?



Only two more! You've got it!

I Can ...

- chant the *Going To + Verb* chant.
- say where I want to go on my trip and
 what I want to do there.



مرات التيام الت

CD4 35



Reading and Writing



Listen and read. Then chant.



VISION المملكة العربية السعودية المراكة العربية السعودية KINGDOM OF SAUDI ARABIA

This is the Kingdom of Saudi Arabia, A great and blessed land, Where the two Holy Mosques stand. The future will be strong and bright For all the children of the land. The vision will come true And all will be good and right! With the faith of the nation. With health and education, The vision will come true For all the population! The ships will come and go, From all over the globe. Businesses big and small, The Kingdom they will call The leader of them all!

2 Match with the pictures.

1. small 2. globe 3. business 4. leader









مرارة التعطيم Ministry of Educat **94** 2022 - 1444

Read, Match, and Present

Can you read, match, and complete the chant with these phrases? Listen and check.

very sleepy very hungry very thirsty so cute

My Little Brother ...

Why did you eat all the soup?

Because I was **Very hungry**

Why did you drink all the juice?

Because I was **Very thirsty**

Why did you take my panda?

Because it's **SO CUTE**

And why did you sleep in my bed?

Because I was **Very sleepy**

You have a bed!

Yours is nicer!

Change the words and write your own chant with your partner. Comment on each other's chants.

I Can ...

- read the Vision 2030 Kingdom of Saudi Arabia chant by myself.
- write my own chant, add my own pictures, and
 present it with my opinion.



Why did you !!!? . on

Because it's so cute.

Because I was very



<u>صلحتاا</u> قرازم Ministry of Education 2022 - 1444





Phonics



Can you read these words?



1. Sounds and Letters	2. Days
beautiful, clouds, seas, enough, interesting, silently, white, shining, barbecue, laughing, photo, square, scarf, squid	Sunday, Monday, Tuesday, Wednesday, Thursday, Friday, Saturday
3. Months	4. Pronouns
January, February, March, April, May, June, July, August, September, October, November, December	I, you, he, she, it, we, they mine, yours, his, hers, ours, theirs me, you, him, her, us, them



Listen, read, and chant.



I went to the mall and bought a new shirt.

I put it on, but it was too big.

I took it back and got a smaller one.

I put it on, but it wasn't big enough.

What can I do?



Write more verses for the chant with different things.

Advice Time

There is no place like home.

مرارة التعليم Ministry of Educat التعليم

2022 - 1444

Boy: I went to the mall and bought a new jacket.

I put it on, but it was too small.

I took it back and got a bigger one.

I put it on, but it wasn't big enough.

What can I do?





Holiday Postcard



Can you pick one place you want to go and write a postcard from your trip?

Sunday, August 7th
From Honolulu

Dear Saeed,
How are you? I'm in Hawaii.
It took six hours to fly here.
I'm having a great time in Honolulu.
I'm learning to surf. It's great!

Monday, July 5th

From Rome

Dear Bandar,

How are you? I'm in I taly.

It took six hours to fly here.

I'm having a great time in Rome.

See you soon,

I'm eating pizza. It's great!

See you soon,

Eddy

I Can ...

 read different words on my own and use too or enough to say if something is the right or wrong size, price, etc. GOAL 95

Branch Control of the Co

read and write a short postcard from my trip.

ميلحتالقالان Ministry of Edu**Now go to pages 120, 121** 2022 - 1444

Words with ee, ea, ie

1 Listen, point, and say. CD5 O2















2 Look at the picture and circle the right word. Then listen and check.

1.		beech	beach	bead	bid	/
2.		pay	pine	pie	pin	
3.	0000	tease	cheese	chess	close	
4.		meat	team	mat	met	
5.		sell	less	seal	sale	
6.		ship	shape	sheep	heap	
7.		meat	meet	met	mit	
8.	(OC	patch	cheap	pitch	peach	

3 Listen, point, and say. Then say and mime. CD5 O4

Piece of Cake!

B-e-a-c-h says beach. But head says head. Sneaker says sneaker. But sweater, sweater! Treasure says treasure. And bear says bear. But steak says steak. And so does break! It's not a mistake. Piece of cake!



Words with ai, ay, and a_e





Listen, point, and say.














Look at the pictures and write *ai, ay,* or *a_e*. Then listen and check.



3 Listen, point, and say. Circle all the words with *ai* and *ay*.




It's a rainy day today.

Stay in and play!

It's a rainy Saturday.

Let's play I say!



The snails are out.

They're big and fat!

It's a rainy day today.

A rainy Saturday!

So fresh, so cool ...



مراحتا قرازم Ministry of Education 2022 - 1444

Words with ow, oa, oe

1 Listen, point, and say. CD5 O8







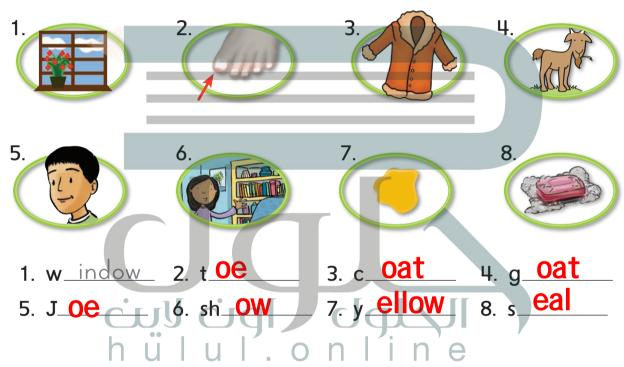








2 Look at the pictures and write the words using ow, oa, or oe. Then listen and check.



3 Listen, point, and say. Then say and mime. CD5 10

Oh, no! She can't go!



She's hugging her pillow,

She's feeling low.

She'll miss the picnic!



Oh, no! Oh, no!

She fell down and broke her toe,

Oh, no! She can't go!

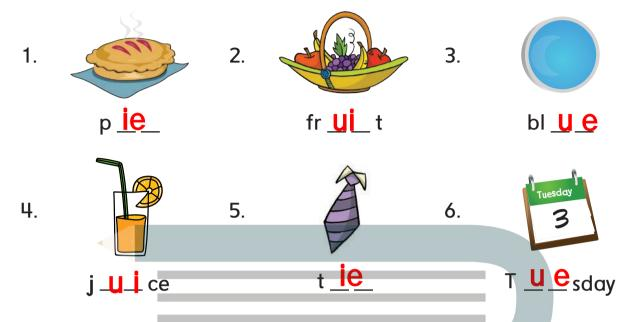


Words with ie, ue, ui






1 Write ie, ue, or ui.



2 Listen and write.



مرارة التعطيم Ministry of Education 2022 - 1444

Words with ow, ou, oi, oy

رابط برس الرقبي الكلول الوالي الوال

1 Listen, point, and say.



2 Look at the picture and circle the right word. Then listen and check.

1.	J. S. F.	paint	point	pin	pond	/
2.		lower	clover	flower	follow	
3.		mouse	moose	mouth	mount	
4.	1000	thorough	sandstorm	husband	thousand	
5.		toy (boy	yolk	boil	
6.		down	lawn	clown	clone	
7.	£ 3	loud	cloud	clone	clawed	
8.		brown	brand	row	bran	



Words with cl, cr





1 Listen and write *cl* or *cr*.



<u>**c**</u> <u>**r**ab</u>



C Cayon



6



<u>C</u>Lothes



<u>C</u> Lown



<u>cr</u>,

2 Read, listen, and chant.

If you're happy and you know it, Clap your hands (clap clap).

If you're happy and you know it,

Clap your hands (clap clap).

If you're happy and you know it,

Then your face will surely show it.

If you're happy and you know it,

Clap your hands (clap clap).

If you're sad and you know it, Cry and cry (wah wah).

If you're sad and you know it,

Cry and cry (wah wah).

If you're sad and you know it, Then your face will surely show it.

If you're sad and you know it,

Cry and cry (wah wah).

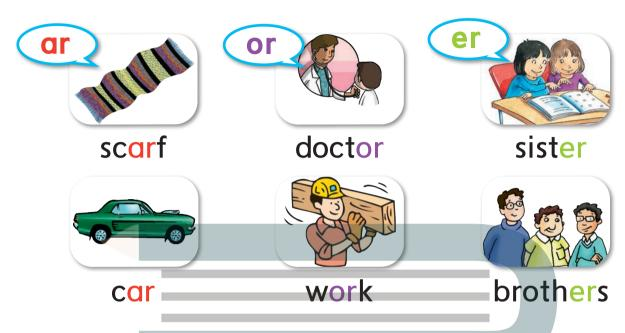
wit, wit, wit, wit.

مرارة الحطيم Ministry of Education 2022 - 1444

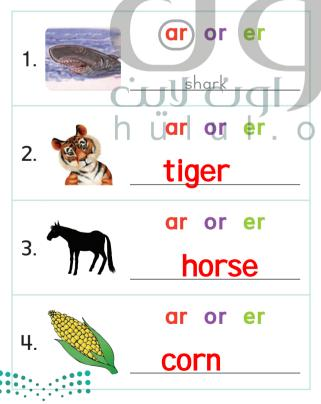


1 Listen, point, and say.





2 Look at the pictures, circle *ar, or,* or *er,* and write the words. Then listen and check your spelling.









Read and circle the correct sentence.




- A. There is a horse and a purple turtle on the farm.
- B. There is a house and a purple turtle on the farm.
- C. There is a hose and a purple turtle on the farm.



- A. The bird in the park is wearing shorts.
- B. The bird in the park is wearing a shirt.
- C. The bard in the park is wearing a shirt.



- A. "Hello!" said the horse. "Chirp, chirp," answered the bird.
- B. "Hello!" said the bird."Chirp, chirp," answered the horse.
- C. "Hello" said the hose. "Chirp, chirp," answered the purple bard.



- A. "Do you like corn?" asked the house. "Yes, I do," answered the purple bird.
- B. "Do you like corn?" asked the horse. "Yes, I do," answered the purple turtle.
- C. "Do you like corn?" asked the purple turtle. "Yes, I do," answered the horse.

مرارت التعليم Ministry of Education 2022 - 1444

WC3_2022_COMBO.indb 105 4/4/22 6:46 PM

Words with ng, ck, and g

1 Listen, point, and say.







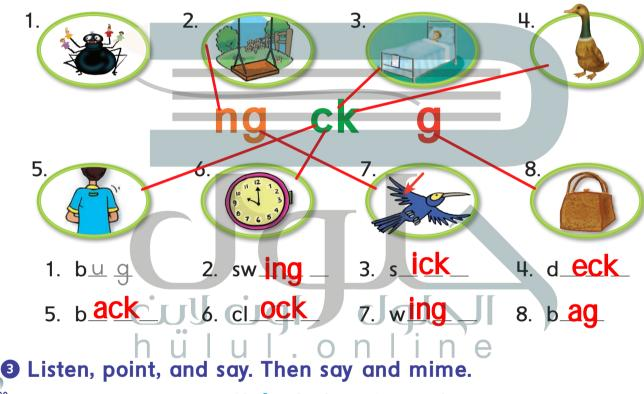








2 Listen to the sound and draw a line to the correct letter.
Then write the words.







CD5 20

He's going camping.
He's packing his backpack.
His cousins are coming.
To pick him up!
He's packing his socks.
He's taking his books.

His cousins are calling.
He's tying his shoes!
Oh! Where are his keys?
He has to unpack.
And look in the bag!
They're going camping.
He runs out and back!

ميلحتاا قرابان Ministry of Education **06** 2022 - 1444

Words with ng, ck





1 Listen and write -ng or -ck.



du_CK



thi_CK





ro<u>ck</u>



wi<u>ng</u>



ba_CK

2 Read, listen, and say.

To the Market

Monday morning is market day.

I go to the market for...

One fish, for two fish,

Three eggs, for four eggs.

Five plums, for six plums.

Seven cookies, for eight cookies.

Nine pies, for ten pies.

And bring them back home to eat.

Monday morning was market day.

I went to the market to buy food.

But I ate it all.

Now I have a tummyache!



و المحالة على المحالة المحالة

WC3_2022_COMBO.indb 107 4/4/22 6:46 PM

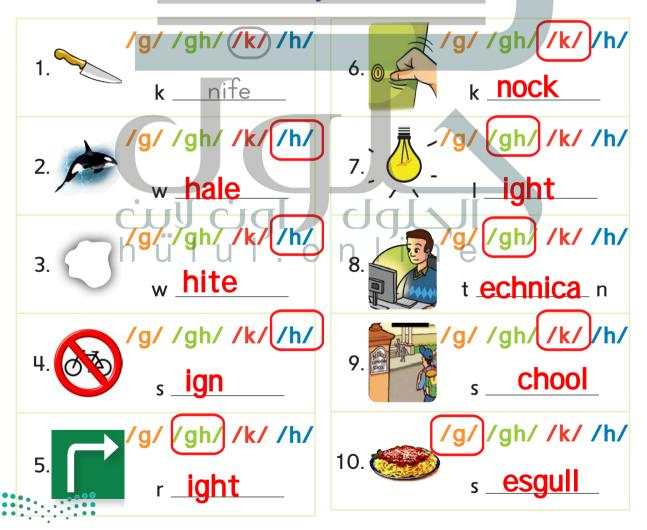
Words with silent g, gh, k, h

رابط الرس الرقبي الرقب

1 Listen, point, and say.



2 Look at the picture, write the word, and circle the silent letter. Then listen and check your answers.



ميلحتا قال Ministry of Education **8** 2022 - 1444

Words with silent letters





1 Listen and complete.

knee wrist catch future station write

Monday, August 31st

Yesterday, my basketball team had a big game. We met at the

_station_____ to go to the tournament.

When I tried to __catch____ a fly ball, I crashed into another player and fell on the ground.

I twisted my __knee___ and injured my __wrist___ It really hurt!

After the game, I went to the hospital. Luckily, I am okay now.

The doctor was very nice, so I will __write____ him a thank-you note.

I want to be a doctor or a basketball player in the __future___.

2 Number the pictures in the order of what happened.









مرارة التعطيم Ministry of Education 2022 - 1444





time



colo 2 1 Listen and say.



2 Point and say the key words. Then listen and check.



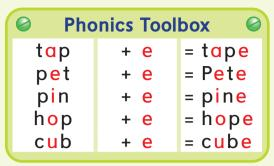


وزارة التعطيم Ministry of Education 0 2022 - 1444

bite

line


























- Practice in pairs. Say and spell the words.
- Word Race. Write as many words as you can with Long

ارة التعليم **vowels.**







Listen and say.



2 Point and say the key words. Then listen and check.









































وزارة التعطيم Ministry of Education 2 2022 - 1444







































-OW

-ue







2022 - 1444











Mord Race. Write as many words as you can with Polite Vowels.

Ministry of Education 113







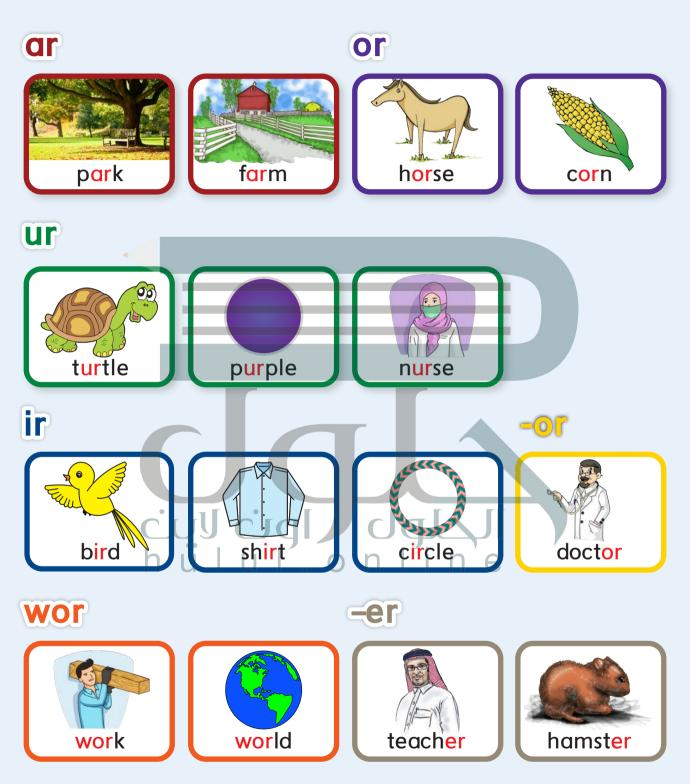
Listen and say.



2 Point and say the key words. Then listen and check.







Spelling Bee. Write and say as many words as you can with Vowel Digraphs and Murmuring Sounds. Play in class.

صلحتاا قرازم Ministry of Education 2022 - 1444

Consonant Digraphs





Listen and say.



2 Point and say the key words. Then listen and check.



































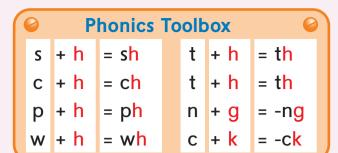






Ministry of Education 6 2022 - 1444















































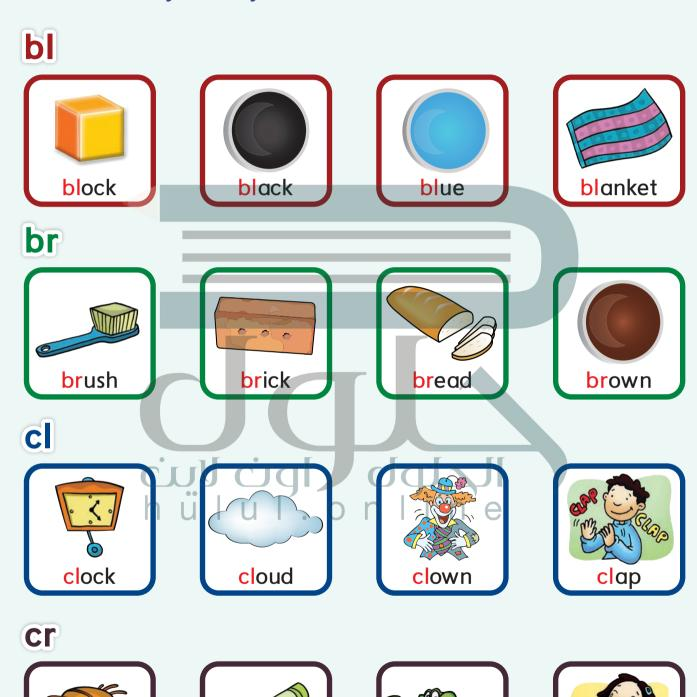




cb6 10 Listen and say.



2 Point and say the key words. Then listen and check.





crayon

crocodile



Phonics Toolbox

= cr

pl



С

+ r











灣運測







More Blends











flag





صیاحتا قرازم Ministry of Education

2022 - 1444

More Rules

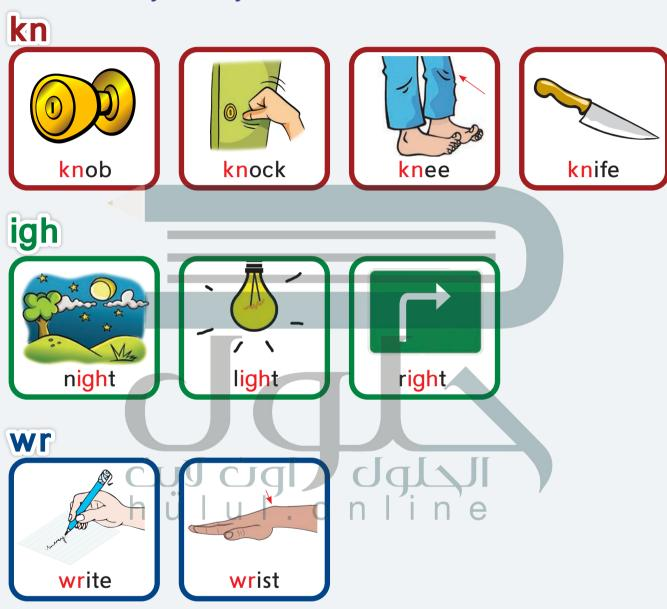




cb6 12 1 Listen and say.



2 Point and say the key words. Then listen and check.












Ministry of Education 20 2022 - 1444

-tion (ending)











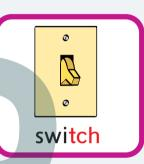
Term 3
Phonics Practic

-tch (ending)









Challenge!



knock cold on

- A. knock , knock
- B. Who's there?
- A. Lettuce.
- B. Lettuce who?
- A. Lettuce in. It's **COID** out here!





- A. _knock, knock_!
- B. Who's there?
- A. Isabel.
- B. Isabel who?
- A. Isabel necessary On a bicycle?

Ministry of Education 2022 - 1444



Picture Dictionary





architect p42



astronaut p42



bake bread p30







boat p16

bottle p86

bought (buy) p96



break (broke)



brush my teeth



businessman p42



candy p84



catch a cold p58



change p81









clean up your room p26



climb p93



clothing store p81







coin p24

come home


computer technician p42



cook p42



cooked (cook) p50



crocodile p15



day p8



do some exercise p74

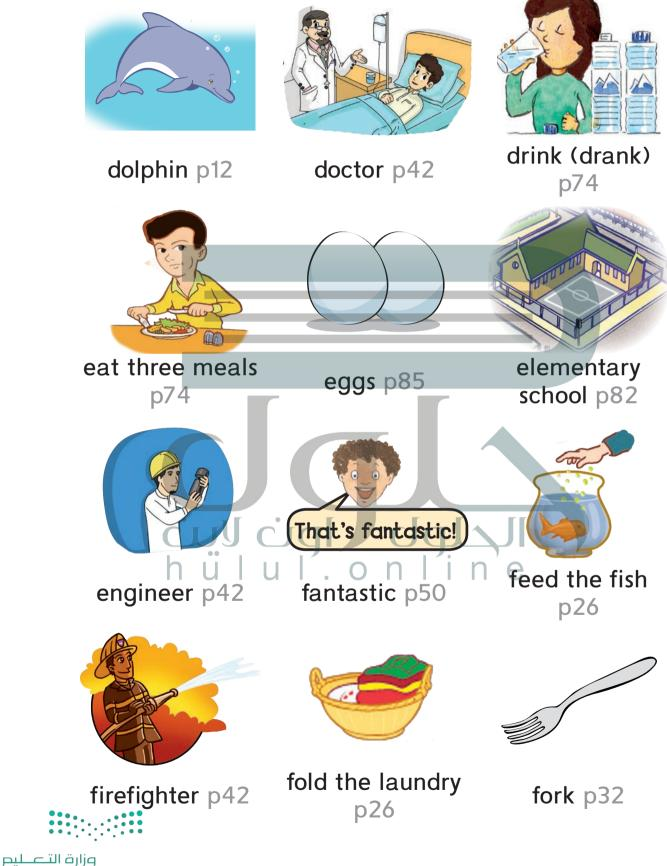


doll p86

صلحتا قرازم Ministry of Education 2022 - 1444







Ministry of Education **24** 2022 – 1444









get up p34

go shopping p26







go to bed p34



jump into bed p38

Jump out of bed p38

junk food p74







kick the ball p50

knife p48

knock p48

مرات التعليم Ministry of Education 2022 - 1444

WC3_2022_COMBO.indb 125 4/4/22 6:47 PM










knob p48

lamb p70

lawyer p42







letter p86

lose a game

make a drink





make a rocket p58

meet my friends p38

mouse p15





:nurse p42

one thousand p49

pair of trousers p5

<u>ميلــدـتاا</u> قرازح Ministry of Educati**ا 26** 2022 - 1444







pilot p42



play computer games p50



polar bear p15



post office p82



reporter p42



ride the bus home p38





scarf p72



p66



school uniform



seahorse p12



seal p12

وزارة التعطيم Ministry of Education 2022 - 1444







see a rainbow p60



set the table p26



sign p89



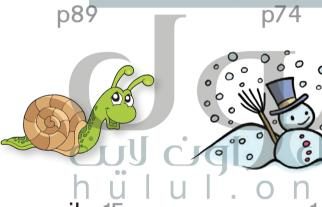
(no) skateboards



skip breakfast



sleepy p78



snail p15



snow p16



stay home p50



stay up late



stuck in an elevator p58

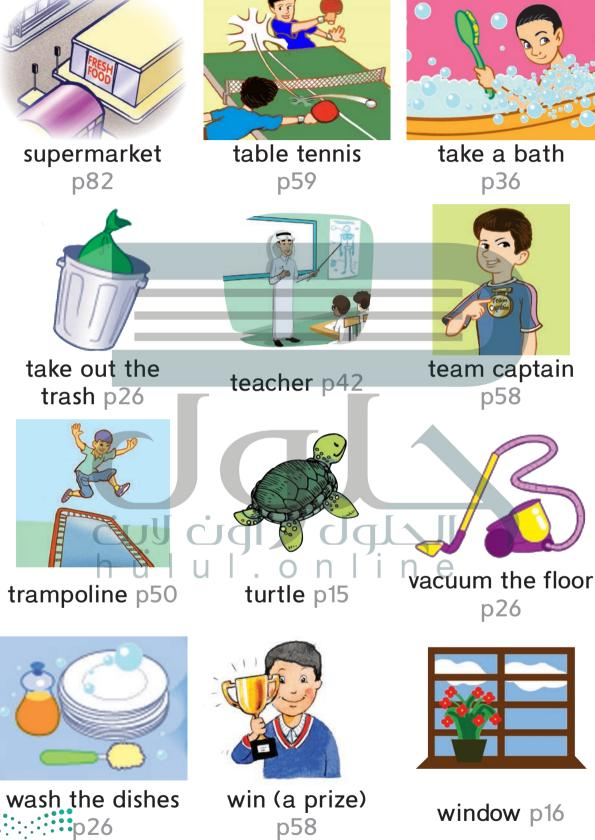


studied (study) p50

وزارة التعليم Ministry of Education 28 2022 - 1444







مرات التعليم Ministry of Education 2022 - 1444



Activities p 18, 19, 20, 21 Average p 27 Bake bread p 30 Basketball p 18, 20 Big p 10, 12, 14, 99 Bigger p 12

Bigger p 12 The biggest p 12 Boat p 16, 100 Break p 98 Broke p 100

Brother p 4, 9, 18, 21, 104

Catch p 16, 23 Chases p 17 Cheese p 8, 17, 98

Chores p 26, 27, 28, 29, 31 Clean up your room p 26, 27

Coat p 5, 24 Coin p 24, 25, 102

Computer games p 20, 21 Crab p 13

Crocodile p 15 Cute p 10, 11, 12, 14 Cuter p 12 The cutest p 12

Cycling p 22 Dangerous p 18, 22

Day p 8, 99 Dive p 23

(

Dolphins p 10, 12, 14

Dress p 5, 7
Eat p 24
Eel p 14
Exciting p 22
Falcons p 23, 25

Falconry p 23

Fast p 10, 14 Fast p 10, 11, 12, 14, 15, 23

Faster p 12, 23 The fastest p 12

Feed the fish p 26, 27 Fold the laundry p 26, 27

Football p 18, 20 Fork p 32, 33

Go shopping p 26, 27 Go to bed p 34

Great p 27

Hang gliding p 18, 22

Hat p 5, 7 Healthy p 24 Helper p 27, 31 Her p 4, 27, 31 Hers p 5

His p 4, 5, 27, 31, 106

Horse p 15, 20, 25, 32, 105 Horse riding p 18, 22

How p 2 0, 16, 25, 33

Hunt p 23

مراحتا قراب من المحلودة المحل

It's nice to meet you! p 2

Jellyfish p 13 Lion p 15

Live p 2, 3, 4, 9

Make a drink p 30

Meat p 8, 9, 98

Mine p 5 More p 22, 23 Most p 22, 23

Mouse p 15, 16, 17, 102

Noisy p 14 Octopus p 13 Ours p 5 Painting p 20 Pair p 5

Park p 32, 105 Peach p 8, 98

Pie p 8, 98 Pine p 8, 98

Play p 8, 9, 20, 21, 25, 99

Point p 24, 27 Polar bear p 15 Pottery p 20

Rock climbing p 18, 22, 25

Roller skating p 22

Sandals p 5

Scary p 10, 11, 12, 14, 15

Scarier p 12 The scariest p 12 Seagull p 14 Seahorse p 10, 12, 14

Seal p 10, 12, 14, 98

See p 23

Set the table p 26, 27 Scuba diving p 18, 25

Sheep p 8, 98

Shirt p 5, 105 Shoes p5, 24

Sisters p 4,

Sky diving p 18, 25 Slow p 10, 14, 15, 23

Smartphone p 9 Snail p 15, 99

Snow p 15, 16, 17, 100 Sports p 18, 19, 20, 23

Spot p 23 Squid p 13 Starfish p 13

Take out the trash p 26, 27 Tennis p 18, 20, 21, 25

Tennis racket p 19, 25

Theirs p 5 Tie p 8, 9, 98 Tiger p 15 Tosses p 17 Toy p 24, 32, 1

Toy p 24, 32, 102 Turtle p 15, 105 Volleyball p 18, 20 Vacuum the floor p 26, 27 Walrus p 10, 14 Wash the dishes p 26, 27, 28

Whale p 10, 11, 12, 14

Window p 16 Work p 104 Yours p 5



4/4/22 6:47 PM



After p 65, 109 Architect p 42, 108 Astronaut p 42 Ate p 36, 107 Baker p 46 Basketball p 109 Big p 51, 60, 109 Bare p 62 Blue cheese p 55 Boots p 57 Boring p 50, 51, 63 Break p 60 Breakfast p 50, 51, 52 Broke p 58, 60, 61 **Brother** p 62, 63 Brush my teeth p 38 Businessman p 42 Came p 36, 62 Catch p 48, 60, 109 Caught p 58, 60, 61 Cheese p 54, 63, 112 | City p 44, 47 Cleaned p 50, 52, 53 Come home p 36 Computer technician p 42 Congratulations! p 59 Cook p 42, 52, 63 Cooked p 50, 51, 52, 63 Countries p 47 Country p 47 Crew p 44 Cupboard p 62 Day p 65, 107, 112 Designer p 46 Diver p 42 Dish p 55 Do my homework p 36 Doctor p 42, 44, 46, 104, 109 Dream a lot p 38 **DVD** p 50, 52 Early p 40 Eat p 36, 38, 62 Eat Lunch p 36 Eggs p 63 Eight hundred p 49 Elevator p 58

Fantastic p 50, 51 Firefighter p 42 First place p 58 Five hundred p 49 Fly p 45

Four hundred p 49 Fruit salee p 55 Get p 57, 30 Get up p 34, 36

Engineer p 42 English p 52, 55, 57

Go to bed p 34, 35, 36 Goes p 48, 62 Got p 58, 60, 61, 62, 65 Got up p 34, 36 Globe p 111 Grapefruit p 57 Great p 50, 51, 65 Green teap 55 Had p 58, 60, 61, 62, 63, 109 Healthy p 40 Help people p 47 Her p 43, 51 His p 43, 51, 65 Housewife p 42 How p 59 How many p 54, 55 Jump into bed p 38 Jump out of bed p 38, 39 Kicked p 50, 52, 53 Knife p 48, 49 Knob p 48 Knock p 48 Last month p 59 Last week p 59 Last year p 59 Laugh p 64 Lawyer p 42 Leek soup p 55 Live p 47 Lose p 60 Lost p 58, 60, 61 Made p 58, 60, 61 Mangos p 57 Meat p 63, 112

Meat sauce p 55 Nine hundred p 4 Nurse p 42 Office p 47 Okay p 41, 50, 51, 109 One hundred p 49 One thousand p 49 Operation p 58 Outside p 52 Park p 65 Peach p 112 Pie p 107, 113 Pilot p 42, 43, 44 Pine p 110, 111 Play p 48, 52, 109 Points p 60

Played p 50, 52, 53, 65 Practiced p 50, 52, 53 Presenter p 46 Rainbow p 58, 60 Reads p 48 Reporter p 42, 46 Restaurant p 44, 55

Ride p 65 Ride the bus home p 38 Right p 57, Rocket p 58 Sandals p 57 Saw p 58, 60, 61, 65 Scary p 50, 51, 59 Seafood p 55 Seal p 112 See p 41, 60, 64 Seven hundred p 49

Scientist p 46 Shoes p 57 Sick p 45, 60 Side dishes p 55 Six hundred p 49 Skis p 57

Snowboards p 57 Space station p 44, 45 Sorry about that, p 59 Spaghetti p 55 Stayed p 50, 52, 53 Stuck p 58 Studied p 50, 52, 53

Suits p 57 Table tennis p 58, 59

Take a bath p 36 Teacher p 42, 46 Teaches p 48 Team captain p 58 Tennis match p 60 Three hundred p 49

Tie p 113 Toy p 114 Trampoline p 50 Travel p 47 Tree house p 60 Two hundred p 49 Walks p 48

Was p 58, 60, 61, 62, 65, 107, 109 Watched p 50, 52, 53

131

Went p 34, 35, 36, 62, 65, 107, 109

Were p 58, 60, 61, 65 Won p 58, 59, 60 Work p 44, 45, 47, 48 Writer p 46

Yesterday p 59, 65

وزارة التعليم Ministry of Education 2022 - 1444

(









After p 91 Against p 70 Apple juice p 91 Art p 69, 73, 92 Ate p 76, 77 Bakery p 84, 85 Big p 66, 73, 87, 94, 96 Beef p 91 Behind p 83 Bookstore p 84, 85 Bottle p 86, 88, 120 Bought p 96 Breakfast p 74, 75, 76, 79 **Brother p 84, 95** Brush my teeth p 74, 75, 76 Brushed p 76, 77 Bus stop p 82, 83

Butcher shop p 85 Camel races p 92 Candy p 84, 85 Candy store p 84 Cakes p 84, 85 Catch p 121 Change p 81 Cheese p 116 Children's Art Show p 92

City p 68, 92 Climb p 93 Clothing store p 81

(

Coffee shop p 85 Coin p 114

Convenience store p 82, 85 Corner p 82, 83

Day p 66, 70, 74, 75, 79 Diving p 90

Dish p 92, 116

Do some exercise p

Doctor p 115 Drank p 76, 77

Drink p 74, 76, 91, 95

DVD p 84, 85

Early p 74, 75, 76, 78, 79 Eat p 74, 75, 76, 91

Eggs p 85

Elementary school p 66, 82

English camp p 90 Excuse me. p 82, 83

Far p 82, 83

Flower store p 84, 85

Fly p 97

Followed p 70, 77 Get p 83, 90

Get up p 74, 75, 76

Go to bed p 74, 75, 76

Goes p.700 Geing p 84, 85, 90

Good evening p 91 وزارة التعليص

Ministry of Education 32 2022 - 1444

Got p 77, 96 Got up p 76 Globe p 94 Grade p 68, 69 Great p 94, 97 Green teap 91 Grumpy p 78 Had p 70, 71

Healthy p 74, 75, 78, 80

Heart p 86 His p 67, 96 Horse p 80

How p 81, 82, 83, 90, 91, 97

How many p 66 In front of p 83 Introduce p 67 Junk food p 74

Just around the corner p 82

Keep walking p 83

Knife p 120 Knob p 120 Knock p 120 Lamb p 70, 71

Language p 69 Letter p 86 Library p 73 Live p 68, 73, 74, 75

Made p 70

Meals p 74 Meat p 85

Near p 82, 83 Never p 75

Newspaper p 85 Office p 73

On your left p 83

On your right p 83 Orange juice p 72,

Outside p 75

Park p 80 PE p 68, 69

Play p 70, 71, 74, 75, 76, 79, 119

Played p 76, 77 Points p 75 Post office p 82, 83

Present p 71, 87, 95 Principal's office p 73

Projector p 73 Questionnaire p 75

Ride p 93

Right p 82, 83, 88, 94, 120

Rules p 70, 71 Scarf p 72, 81,96 School bus p 66, 67, 82 School lunch p 66, 67 School uniform p 66, 67

Science p 69 See p 70, 80, 97 See you soon p 97 Sheep p 116

Shirt p 96, 115 Shining p 96

Should p 74, 75, 79

Shower p 75 Sick p 80

Sightseeing p 90 Signal p 83 Silently p 96

Skateboards p 89

Skiing p 90 Skip breakfast p 74 Sleepy p 78, 95

Social studies p 69 Sometimes p 75, 79

Sounds cool p 67 Stapler p 84, 85

Staples p 84 Stationery store p 85

Stayed p 77 Stay up p 74 Store p 81, 82, 84, 85

Straight p 83 Subject p 68, 69

Supermarket p 82, 85 Switch off p 89

Take a bath p 75 **Teacher** p 71, 77, 115

Teachers' lounge p 73

This year p 68, 69

Tired p 78

Too much p 71, 74 Too many p 74, 79

Traditional dishes p 92 Train station p 82

Turn left p 83 Turn right p 83 Turtle p 115 Usually p 75, 79

Vision p 94, 95 Visit p 92, 93

Was p 68, 69, 70, 86, 87, 95, 96,

Watched p 76 Wealthy p 78

Went p 68, 70, 76, 77, 96

Wise p 78 World p 115

You're welcome. p 83, 91





CD 1 Audio Track List

CD	1 A	udio Track List
Track	Unit	Student Book Section
2	1	Exercise 1. Listen and practice
3	1	Exercise 2. Small Talk
4	1	Exercise 3. Where do you live?
5	1	Exercise1. Listen, point, and repeat
6	1	Exercise 2. Listen, point, and say
7	1	Exercise 4. Whose are these?
8	1	Exercise 1. Listen, chant, and point
9	1	Exercise 4. Letter Sharing Game
10	1	Exercise 1. Listen, point, and practice
11	1	Exercise 3. Listen, say, and match
12	1	Exercise 4. Listen, say, and match
13	1	Exercise 5. Listen and circle the answer
14	2	Exercise 1. Listen, point, and practice
15	2	Exercise 2. Small Talk
16	2	Exercise 1. Listen, point, and say
17	2	Exercise 2. Listen, point, and chant
18	2	Exercise 3. Three Hints Game
19	2	Exercise 1. Listen, chant, and do
20	2	Exercise 3. Reading Race
21	2	Exercise 1. Listen and practice
22	2	Exercise 2. Listen, say, and match
23	2	Exercise 3. Listen and say
24	2	Exercise 4. Read and complete
25	3	Exercise 1. Listen, point, and practice
26	3	Exercise 2. Small Talk
27	3	Exercise 3. Sports and Activities Memory Quiz
28	3	Exercise 1. Listen and practice
29	3	Exercise 2. Listen, say, and do
30	3	Exercise 3. Question and Answer Race
31	3	Exercise 1. Listen, point, and say
32	3	Exercise 2. Listen, point, and chant
33	3	Exercise 3. Listen and read

CD 2 Audio Track List

Track	Unit	Student Book Section
2	3	Exercise 1. Listen, say, and match
3	3	Exercise 2. Listen, say, and match
4	3	Exercise 3. I'd like to but
5	4	Exercise 1. Listen, say, and do
6	4	Exercise 2. Small Talk
7	4	Exercise 3. Check Your Chores
8	4	Exercise 1. Listen and practice
9	4	Exercise 2. Listen and chant
10	4	Exercise 1. Listen and chant with actions
11	4	Exercise 3. What Are They Doing Now?
12	Ц	Exercise 1. Listen, point, and say
13	ц	Exercise 3. Spelling Bee
14.	5 رات النا	Exercise 1. Listen and practice

			۱.۱.	,
Ministry (of l	Educ	atic	ЭΓ
2022 -	1,	444		

15	5	Exercise 2. Small Talk
16	5	Exercise 3. Interview your teacher and friends
17	5	Exercise 1. Listen and practice
18	5	Exercise 2. Listen, point, and chant
19	5	Exercise 3. What Time Is It?
20	5	Exercise 1. Listen, chant, and do
21	5	Exercise 3. Action Game
22	5	Exercise 1. Listen, point, and say
23	5	Exercise 2. Listen, number, and write
24	5	Exercise 3. Can you write the words
25	6	Exercise 1. Listen and practice the words
26	6	Exercise 2. Small Talk
27	6	Exercise 3. Interview your teacher and friends
28	6	Exercise 1. Listen and chant in pairs
29	6	Exercise 2. What Do They Do?
30	6	Exercise 1. Listen, chant, and do
31	6	Exercise 3. Job Action Guessing
		Game
32	6	Exercise 1. Listen, say, and match
33	6	Exercise 2. Listen, say, and number
34	6	Exercise 3. Listen and point

CD 3 Audio Track List

Track	Unit	Student Book Section
2	7	Exercise 1. Listen and practice
3	7	Exercise 2. Ask, Listen, and Comment
4	7	Exercise 1. Listen and practice
5	7	Exercise 2. Listen and chant
6	7	Exercise 3. Listen and practice
_7	_ 7	Exercise 4. Verb Game 1
8	7	Exercise 4. Verb Game 2
9	7	Exercise 1. Listen and read
10	7	Exercise 2. Listen and circle
11	7	Exercise 4. Ordering in a Restaurant
12	7	Exercise 1. Listen, read, and practice
13	7	Exercise 2. Listen and check
14	7	Exercise 3. Listen and circle the words
15	7	Exercise 4. In the Shopping Mall
16	8	Exercise 1. Listen and practice
17	8	Exercise 2. Ask, Listen, and Comment
18	8	Exercise 1. Listen and practice
19	8	Exercise 2. Listen and chant
20	8	Exercise 3. Listen and practice
21	8	Exercise 4. Verb Game 1
22	8	Exercise 4. Verb Game 2
23	8	Exercise 1. Listen and read
24	8	Exercise 2. Practice in pairs
25	8	Exercise 3. What did they cook?
26	8	Exercise 1. Listen, point, and practice
27	8	Exercise 2. Listen and circle
28	8	Exercise 3. Listen and read
29	8	Exercise 5. A Fun Day

9	Exercise 1. Listen and practice
9	Exercise 2. Practice in pairs
9	Exercise 3. My School
9	Exercise 1. Listen and chant
9	Exercise 2. Ask a partner questions
9	Exercise 3. Listen and practice
9	Exercise 4. Subject Race 1
9	Exercise 4. Subject Race 2
9	Exercise 1. Listen and read
9	Exercise 2. Practice in pairs
9	Exercise 3. Listen, Match, and Present
	9 9 9 9 9 9 9 9

CD 4 Audio Track List

	Track	Unit	Student Book Section
	2	9	Exercise 1. Listen, point, and practice
	3	9	Exercise 2. Listen and complete the words
	4	9	Exercise 4. My School
	5	10	Exercise 1. Listen and practice
	6	10	Exercise 2. Healthy Life Test
	7	10	Exercise 1. Listen and chant
	8	10	Exercise 2. Ask a partner questions
	9	10	Exercise 3. Listen and practice
	10	10	Exercise 4. Verb Game 1
	11	10	Exercise 4. Verb Game 2
	12	10	Exercise 1. Listen and read
	13	10	Exercise 3. What's the matter?
4	14	10	Exercise 1. Listen, point, and practice
	15	10	Exercise 2. Listen and complete the words
	16	10	Exercise 3. Read and then listen
	17	10	Exercise 4. Clothing Store
	18	11	Exercise 1. Listen and practice
	19	11	Exercise 2. Showing the Way
	20	11	Exercise 1. Listen and chant
	21	11	Exercise 2. Listen and practice
	22	11	Exercise 3. Shopping Game
	23	11	Exercise 3. What do you want?
	24	11	Exercise 1. Listen and read
	25	11	Exercise 2. Chant in pairs
	26	11	Exercise 3. Write, Draw, and Present
	27	11	Exercise 1. Listen, point, and practice
	28	11	Exercise 2. Listen and number
	29	11	Exercise 4. Signs
	30	12	Exercise 1. Listen and practice
	31	12	Exercise 2. In-Flight Ordering
	32	12	Exercise 1. Listen and chant
	33	12	Exercise 2. Listen and practice
	34	12	Exercise 3. Travel and Do
	35	12	Exercise 3. What are you going to do there?
	36	12	Exercise 1. Listen and read
	37	12	Exercise 3. Read, Match, and Present
	38	12	Exercise 1. Can you read these words?
	39	12	Exercise 2. Listen, read, and chant
	40	12	Exercise 3. Holiday Postcard
			122



on and und training trues of a live

CD 5 Audio Track List

Track	Unit	Phonics Practice Section
2	1	Exercise 1. Listen, point, and say
3	1	Exercise 2. Look at the picture
4	1	Exercise 3. Listen, point, and say
5	1	Exercise 1. Listen, point, and say
6	1	Exercise 2. Look at the pictures
7	1	Exercise 3. Listen, point, and say
8	2	Exercise 1. Listen, point, and say
9	2	Exercise 2. Look at the pictures
10	2	Exercise 3. Listen, point, and say
11	2	Exercise 2. Listen and write
12	3	Exercise 1. Listen, point, and say
13	3	Exercise 2. Look at the picture
14	3	Exercise 1. Listen and write
15	3	Exercise 2. Read, listen, and chant
16	4	Exercise 1. Listen, point, and say
17	4	Exercise 2. Look at the pictures
18	5	Exercise 1. Listen, point, and say
19	5	Exercise 2. Listen to the sound
20	5	Exercise 3. Listen, point, and say
21	5	Exercise 1. Listen and write
22	5	Exercise 2. Read, listen, and say
23	6	Exercise 1. Listen, point and say
24	6	Exercise 2. Look at the picture
25	6	Exercise 1. Listen and complete

CD 6 Audio Track List

Track	Unit	Phonics Practice Section
2	7	Exercise 1. Listen and say
3	7	Exercise 2. Point and say the key words
4	8	Exercise 1. Listen and say
5	8	Exercise 2. Point and say the key words
6	9	Exercise 1. Listen and say
7	9	Exercise 2. Point and say the key words
8	10	Exercise 1. Listen and say
9	10	Exercise 2. Point and say the key words
10	11	Exercise 1. Listen and say
11	11	Exercise 2. Point and say the key words
12	12	Exercise 1. Listen and say
13	12	Exercise 2. Point and say the key words
14	12	Exercise 3. Listen and complete

CD 7 Audio Track List

Track	Unit	Workbook Section
2	1	Exercise 1. Listen and practice
3	1	Exercise 1. Listen and practice
4	1	Exercise 1. Listen and circle the right answer
5	1	Exercise 1. Listen and practice
6	1	Exerciseten and chant

مراحتا قرازم Ministry of Educati**ن 434** 2022 - 1444

7	- 1	Evereise 1 Write these words
7	1	Exercise 1. Write these words
8	1	Exercise 1. Listen, unscramble, and write
9	1	Exercise 1. Listen and read
10	2	Exercise 1. Listen and fill in the blanks
11	2	Exercise 1. Listen and point to the words
12	2	Exercise 1. Listen and practice the chant
13	2	Exercise 1. Listen and write
14	2	Exercise 1. Listen and chant
15	2	Exercise 1. Look at the chant
16	2	Exercise 1. Listen and number
17	2	Exercise 1. Listen and read
18	3	Exercise 1. Listen and practice
19	3	Exercise 2. Listen and practice
20	3	Exercise 1. Listen and practice
21	3	Exercise 1. Listen and practice
22	3	Exercise 1. Read and chant
23	3	Exercise 1. Read
24	3	Exercise 1. Listen and practice
25	3	Exercise 1. Copy and chant
26	4	Exercise 1. Listen and practice
27	4	Exercise 1. Listen and write
28	4	Exercise 1. Listen and practice
29	4	Exercise 1. Listen and practice
30	4	Exercise 1. Listen, practice, and do
31	4	Exercise 1. Look at the poem
32	4	Exercise 2. Listen and say the
32	-	spelling
33	4	Exercise 1. Listen and write
34	5	Exercise 2. Listen to the story
35	5	Exercise 1. Listen and practice
36	5	Exercise 2. Listen and chant
37	5	Exercise 1. Listen to the time
38	5	Exercise 1. Listen and practice
39	5	Exercise 2. Look at the chant
40	5	Exercise 1. Listen and spell the
•		words
41	5	Exercise 1. Listen and practice
42	6	Exercise 1. Listen and practice
43	6	Exercise 1. Listen and practice
ЧЧ	6	Exercise 1. Listen to the questions
45	6	Exercise 1. Listen and practice
46	6	Exercise 1. Read the chant
47	6	Exercise 1. Listen and practice
48	6	Exercise 2. Listen and check the right box
49	6	Exercise 2. Listen and circle the numbers

CD 8 Audio Track List

Track	Unit	Workbook Section
2	7	Exercise 1. Fill in the missing words
3	7	Exercise 1. Listen and practice
4	7	Exercise 1. Listen and practice
5	7	Exercise 1. Listen and write
6	7	Exercise 1. Listen and fill in the missing words
7	7	Exercise 1. Listen and practice

9 7 Exercise 1. Listen and practice 10 8 Exercise 1. Listen and match 11 8 Exercise 1. Listen and practice 12 8 Exercise 1. Listen and fill in the cha 13 8 Exercise 1. Listen and draw lines 14 8 Exercise 1. Listen and draw lines 15 8 Exercise 1. Listen and practice the opinions 16 8 Exercise 1. Listen and practice the missing words 17 8 Exercise 1. Listen and complete the missing words 18 9 Exercise 1. Listen and practice 19 9 Exercise 2. Listen and write 20 9 Exercise 1. Listen and fill in the missing words 21 9 Exercise 1. Listen and fill in the missing words 21 9 Exercise 1. Fill in the missing words 22 9 Exercise 1. Listen and circle the words you hear 23 9 Exercise 1. Listen and circle the words you hear 24 9 Exercise 2. Answer the questions 25 9 Exercise 2. Listen and match with the pictures 26 10 Exercise 3. Listen and then write 28 10 Exercise 1. Listen and check the correct box 29 10 Exercise 2. Listen and fill in the missing words 31 10 Exercise 1. Listen and match 32 10 Exercise 2. Listen and fill in the missing words 34 11 Exercise 1. Listen and match 35 11 Exercise 1. Listen and fill in the missing words 36 11 Exercise 1. Listen and fill in the missing words 37 11 Exercise 1. Listen and fill in the missing words 38 11 Exercise 1. Listen and fill in the missing words 38 11 Exercise 1. Listen and fill in the missing words 38 11 Exercise 1. Listen and fill in the missing words 38 11 Exercise 1. Listen and fill in the missing words				OU
9 7 Exercise 1. Listen and practice 10 8 Exercise 1. Listen and match 11 8 Exercise 1. Listen and practice 12 8 Exercise 1. Listen and fill in the cha 13 8 Exercise 1. Listen and draw lines 14 8 Exercise 1. Listen and practice the opinions 15 8 Exercise 1. Listen and practice the opinions 16 8 Exercise 1. Listen and complete the missing words 17 8 Exercise 1. Listen and complete the missing words 18 9 Exercise 1. Listen and practice 19 9 Exercise 2. Listen and write 20 9 Exercise 1. Listen and fill in the mis ing words 21 9 Exercise 1. Fill in the missing words 22 9 Exercise 1. Fill in the missing words 23 9 Exercise 1. Write 24 9 Exercise 1. Listen and circle the words you hear 25 9 Exercise 2. Answer the questions 26 10 Exercise 3. Listen and match with the pictures 27 10 Exercise 3. Listen and then write 28 10 Exercise 1. Listen and check the correct box 29 10 Exercise 1. Listen and fill in the mis ing words 31 10 Exercise 1. Listen and fill in the mis ing words 31 10 Exercise 1. Listen and match 32 10 Exercise 1. Listen and match 33 10 Exercise 1. Listen and fill in the mis ing words 34 11 Exercise 1. Listen and fill in the mis ing words 35 11 Exercise 1. Listen and fill in the mis ing words 36 11 Exercise 1. Listen and fill in the mis ing words 37 11 Exercise 1. Listen and fill in the mis ing words 38 11 Exercise 1. Listen and fill in the mis ing words 39 11 Exercise 1. Listen and fill in the mis ing words 30 11 Exercise 1. Listen and fill in the mis ing words 31 12 Exercise 1. Listen and fill in the mis ing words 32 13 Exercise 1. Listen and fill in the mis ing words 34 11 Exercise 1. Listen and fill in the mis ing words 35 11 Exercise 1. Listen and fill in the mis ing words 36 11 Exercise 1. Listen and fill in the mis ing words 37 11 Exercise 1. Listen and practice 38 12 Exercise 1. Listen and practice	8		7	xercise 1. Listen and in the prices
11 8 Exercise 1. Listen and practice 12 8 Exercise 1. Listen and fill in the cha 13 8 Exercise 1. Listen and draw lines 14 8 Exercise 1. Listen and practice the opinions 15 8 Exercise 1. Listen and practice the opinions 16 8 Exercise 1. Listen, match, and practice 17 8 Exercise 1. Listen and complete the missing words 18 9 Exercise 1. Listen and practice 19 9 Exercise 2. Listen and write 20 9 Exercise 1. Listen and fill in the missing words 21 9 Exercise 1. Fill in the missing words 22 9 Exercise 1. Fill in the missing words 23 9 Exercise 1. Write 24 9 Exercise 1. Listen and circle the words you hear 25 9 Exercise 2. Answer the questions 26 10 Exercise 3. Listen and match with the pictures 27 10 Exercise 3. Listen and fill in the missing words 28 10 Exercise 1. Listen and fill in the missing words 29 10 Exercise 1. Listen and fill in the missing words 31 10 Exercise 1. Listen and fill in the missing words 31 10 Exercise 1. Listen and fill in the missing words 31 10 Exercise 1. Listen and match 32 10 Exercise 1. Listen and fill in the missing words 33 11 Exercise 1. Listen and fill in the missing words 34 11 Exercise 1. Listen and fill in the missing words 35 11 Exercise 1. Listen and fill in the missing words 36 11 Exercise 1. Listen and fill in the missing words 37 11 Exercise 1. Listen and fill in the missing words 38 11 Exercise 1. Listen and fill in the missing words 38 11 Exercise 1. Listen and practice 39 11 Exercise 1. Listen and practice 40 11 Exercise 1. Listen and practice 41 11 Exercise 1. Listen and practice	9	ise 1. Listen	7	
12 8 Exercise 1. Listen and fill in the characteristic services 1. Listen and draw lines 14 8 Exercise 1. Listen and practice the opinions 15 8 Exercise 1. Listen and practice the opinions 16 8 Exercise 1. Listen and complete the missing words 17 8 Exercise 1. Listen and practice 18 9 Exercise 1. Listen and practice 19 9 Exercise 2. Listen and write 20 9 Exercise 1. Listen and fill in the missing words 21 9 Exercise 1. Fill in the missing words 22 9 Exercise 1. Fill in the missing words 23 9 Exercise 1. Write 24 9 Exercise 1. Listen and circle the words you hear 25 9 Exercise 2. Answer the questions 26 10 Exercise 3. Listen and match with the pictures 27 10 Exercise 3. Listen and fill in the missing words 28 10 Exercise 1. Listen and fill in the missing words 29 10 Exercise 2. Listen and fill in the missing words 31 10 Exercise 1. Listen and fill in the missing words 31 10 Exercise 1. Listen and match 32 10 Exercise 1. Listen and fill in the missing words 31 11 Exercise 1. Listen and fill in the missing words 32 11 Exercise 1. Listen and fill in the missing words 33 11 Exercise 1. Listen and fill in the missing words 34 11 Exercise 1. Listen and fill in the missing words 35 11 Exercise 1. Listen and fill in the missing words 36 11 Exercise 1. Listen and fill in the missing words 37 11 Exercise 1. Listen and fill in the missing words 38 11 Exercise 1. Listen and fill in the missing words 39 11 Exercise 1. Listen and fill in the missing words 40 11 Exercise 1. Listen and fill in the missing words 40 12 Exercise 1. Listen and practice 41 12 Exercise 1. Listen and practice	10	ise 1. Listen	8	xercise 1. Listen and match
13 8 Exercise 1. Listen and draw lines 14 8 Exercise 1. Fill in the missing words 15 8 Exercise 1. Listen and practice the opinions 16 8 Exercise 1. Listen, match, and practice 17 8 Exercise 1. Listen and complete the missing words 18 9 Exercise 1. Listen and practice 19 9 Exercise 2. Listen and write 20 9 Exercise 1. Fill in the missing words 21 9 Exercise 1. Fill in the missing words 22 9 Exercise 1. Write 24 9 Exercise 1. Listen and circle the words you hear 25 9 Exercise 2. Answer the questions 26 10 Exercise 3. Listen and match with the pictures 27 10 Exercise 3. Listen and then write 28 10 Exercise 1. Listen and fill in the missing words 30 10 Exercise 2. Listen and fill in the missing words 31 10 Exercise 2. Listen and fill in the missing words 31 10 Exercise 1. Listen and match 32 10 Exercise 1. Listen and match 33 10 Exercise 1. Listen and fill in the missing words 34 11 Exercise 1. Listen and fill in the missing words 35 11 Exercise 1. Listen and fill in the missing words 36 11 Exercise 1. Listen and fill in the missing words 37 11 Exercise 1. Listen and fill in the missing words 38 11 Exercise 1. Listen and fill in the missing words 39 11 Exercise 1. Listen and fill in the missing words 40 11 Exercise 1. Listen and fill in the missing words 40 11 Exercise 1. Listen and fill in the missing words 41 Exercise 1. Listen and fill in the missing words 42 12 Exercise 1. Listen and practice 43 12 Exercise 1. Listen and practice	11	ise 1. Listen	8	xercise 1. Listen and practice
14 8 Exercise 1. Fill in the missing words 15 8 Exercise 1. Listen and practice the opinions 16 8 Exercise 1. Listen, match, and practice 17 8 Exercise 1. Listen and complete the missing words 18 9 Exercise 1. Listen and practice 19 9 Exercise 2. Listen and fill in the missing words 21 9 Exercise 1. Fill in the missing words 22 9 Exercise 1. Fill in the missing words 23 9 Exercise 1. Listen and circle the words you hear 24 9 Exercise 1. Listen and circle the words you hear 25 9 Exercise 2. Answer the questions 26 10 Exercise 3. Listen and match with the pictures 27 10 Exercise 3. Listen and fill in the missing words 28 10 Exercise 1. Listen and fill in the characteristic forms and sing words 29 10 Exercise 1. Listen and fill in the missing words 31 10 Exercise 1. Listen and match 32 10 Exercise 1. Listen and match 33 10 Exercise 1. Listen and fill in the missing words 34 11 Exercise 1. Listen and fill in the missing words 35 11 Exercise 1. Listen and fill in the missing words 36 11 Exercise 1. Listen and fill in the missing words 37 11 Exercise 1. Listen and fill in the missing words 38 11 Exercise 1. Listen and fill in the missing words 39 11 Exercise 1. Listen and fill in the missing words 40 11 Exercise 1. Listen and fill in the missing words 40 11 Exercise 1. Listen and fill in the missing words 41 Exercise 1. Listen and fill in the missing words 42 Exercise 1. Listen and practice 43 12 Exercise 1. Listen and match	12	ise 1. Listen	8	xercise 1. Listen and fill in the chart
15 8 Exercise 1. Listen and practice the opinions 16 8 Exercise 1. Listen, match, and practice 17 8 Exercise 1. Listen and complete the missing words 18 9 Exercise 1. Listen and practice 19 9 Exercise 2. Listen and write 20 9 Exercise 1. Listen and fill in the missing words 21 9 Exercise 1. Fill in the missing words 22 9 Exercise 1. Fill in the missing words 23 9 Exercise 1. Write 24 9 Exercise 1. Listen and circle the words you hear 25 9 Exercise 1. Listen and match with the pictures 26 10 Exercise 2. Answer the questions 27 10 Exercise 3. Listen and then write 28 10 Exercise 1. Listen and check the correct box 29 10 Exercise 2. Listen and fill in the missing words 31 10 Exercise 1. Listen and match 32 10 Exercise 1. Listen and match 33 10 Exercise 1. Listen and fill in the missing words 34 11 Exercise 1. Listen and fill in the missing words 35 11 Exercise 1. Listen and fill in the missing words 36 11 Exercise 1. Listen and fill in the missing words 37 11 Exercise 1. Listen and fill in the missing words 38 11 Exercise 1. Listen and fill in the missing words 39 11 Exercise 1. Listen and fill in the missing words 30 11 Exercise 1. Listen and fill in the missing words 31 11 Exercise 1. Listen and fill in the missing words 32 12 Exercise 1. Listen and practice 33 14 Exercise 1. Listen and practice 34 15 Exercise 1. Listen and match 36 16 Exercise 1. Listen and match 37 17 Exercise 1. Listen and practice 38 18 Exercise 1. Listen and practice 39 19 Exercise 1. Listen and match 40 11 Exercise 1. Listen and match	13	ise 1. Listen	8	xercise 1. Listen and draw lines
opinions 16 8 Exercise 1. Listen, match, and practice 17 8 Exercise 1. Listen and complete the missing words 18 9 Exercise 1. Listen and practice 19 9 Exercise 2. Listen and fill in the mising words 21 9 Exercise 1. Fill in the missing words 22 9 Exercise 1. Fill in the missing words 23 9 Exercise 1. Write 24 9 Exercise 1. Listen and circle the words you hear 25 9 Exercise 1. Listen and match with the pictures 26 10 Exercise 2. Answer the questions 27 10 Exercise 3. Listen and match with the pictures 27 10 Exercise 1. Listen and check the correct box 29 10 Exercise 2. Listen and fill in the mising words 31 10 Exercise 1. Listen and match 32 10 Exercise 1. Listen and match 33 10 Exercise 1. Listen and match 34 11 Exercise 1. Listen and fill in the mising words 35 11 Exercise 1. Listen and fill in the mising words 36 11 Exercise 1. Listen and fill in the mising words 37 11 Exercise 1. Listen and fill in the mising words 38 11 Exercise 1. Listen and fill in the mising words 39 11 Exercise 1. Listen and fill in the mising words 30 11 Exercise 1. Listen and fill in the mising words 31 11 Exercise 1. Listen and match 32 12 Exercise 1. Listen and fill in the mising words 33 14 Exercise 1. Listen and fill in the mising words 34 15 Exercise 1. Listen and fill in the mising words 35 16 Exercise 1. Listen and fill in the mising words 36 17 Exercise 1. Listen and fill in the mising words 37 11 Exercise 1. Listen and fill in the mising words 38 11 Exercise 1. Listen and fill in the mising words	14	ise 1. Fill in	8	xercise 1. Fill in the missing words
practice 17 8 Exercise 1. Listen and complete the missing words 18 9 Exercise 1. Listen and practice 19 9 Exercise 2. Listen and write 20 9 Exercise 1. Listen and fill in the mising words 21 9 Exercise 1. Fill in the missing words 22 9 Exercise 1. Fill in the missing words 23 9 Exercise 1. Write 24 9 Exercise 1. Listen and circle the words you hear 25 9 Exercise 2. Answer the questions 26 10 Exercise 3. Listen and match with the pictures 27 10 Exercise 3. Listen and then write 28 10 Exercise 1. Listen and check the correct box 29 10 Exercise 2. Listen and fill in the mising words 31 10 Exercise 1. Listen and match 32 10 Exercise 1. Listen and match 33 10 Exercise 2. Listen and fill in the mising words 34 11 Exercise 1. Listen and fill in the mising words 35 11 Exercise 1. Listen and fill in the mising words 36 11 Exercise 1. Listen and match 37 11 Exercise 1. Listen and fill in the mising words 38 11 Exercise 1. Listen and fill in the mising words 40 11 Exercise 1. Listen and fill in the mising words 40 11 Exercise 1. Listen and fill in the mising words 40 11 Exercise 1. Listen and fill in the mising words 40 11 Exercise 1. Listen and match 41 Exercise 1. Listen and match 42 Exercise 1. Listen and match 43 Exercise 1. Listen and fill in the mising words 44 Exercise 1. Listen and fill in the mising words 45 Exercise 1. Listen and fill in the mising words 46 Exercise 1. Listen and fill in the mising words 47 Exercise 1. Listen and fill in the mising words	15		8	
missing words 18 9 Exercise 1. Listen and practice 19 9 Exercise 2. Listen and write 20 9 Exercise 1. Listen and fill in the missing words 21 9 Exercise 1. Fill in the missing words 22 9 Exercise 1. Fill in the missing words 23 9 Exercise 1. Write 24 9 Exercise 1. Listen and circle the words you hear 25 9 Exercise 2. Answer the questions 26 10 Exercise 1. Listen and match with the pictures 27 10 Exercise 3. Listen and then write 28 10 Exercise 1. Listen and fill in the characteristic forms and the sercise 1. Listen and fill in the missing words 31 10 Exercise 1. Listen and match 32 10 Exercise 1. Listen and match 33 10 Exercise 2. Listen and fill in the missing words 34 11 Exercise 1. Listen and fill in the missing words 35 11 Exercise 1. Listen and fill in the missing words 36 11 Exercise 1. Listen and fill in the missing words 37 11 Exercise 1. Listen and fill in the missing words 38 11 Exercise 1. Listen and fill in the missing words 39 11 Exercise 1. Listen and fill in the missing words 40 11 Exercise 1. Listen and fill in the missing words 40 11 Exercise 1. Listen and fill in the missing words 41 Exercise 1. Listen and fill in the missing words 42 Exercise 1. Listen and practice 43 12 Exercise 1. Listen and match	16		8	
19 9 Exercise 2. Listen and write 20 9 Exercise 1. Listen and fill in the mising words 21 9 Exercise 1. Fill in the missing words 22 9 Exercise 1. Fill in the missing words 23 9 Exercise 1. Write 24 9 Exercise 1. Listen and circle the words you hear 25 9 Exercise 2. Answer the questions 26 10 Exercise 3. Listen and match with the pictures 27 10 Exercise 3. Listen and then write 28 10 Exercise 1. Listen and check the correct box 29 10 Exercise 2. Listen and fill in the champing words 31 10 Exercise 1. Listen and match 32 10 Exercise 1. Listen and match 33 10 Exercise 1. Listen and fill in the mising words 34 11 Exercise 2. Listen and fill in the mising words 35 11 Exercise 1. Listen and fill in the mising words 36 11 Exercise 1. Listen and fill in the mising words 37 11 Exercise 1. Listen and match 38 11 Exercise 1. Listen and fill in the mising words 38 11 Exercise 1. Listen and fill in the mising words 40 11 Exercise 1. Listen and fill in the mising words 40 11 Exercise 1. Listen and fill in the mising words 41 Exercise 1. Listen and fill in the mising words 42 Exercise 1. Listen and match 43 Exercise 1. Listen and fill in the mising words 44 Exercise 1. Listen and fill in the mising words 45 Exercise 1. Listen and practice 46 Exercise 1. Listen and match 47 Exercise 1. Listen and match 48 Exercise 1. Listen and match 49 Exercise 1. Listen and practice	17		8	
20 9 Exercise 1. Listen and fill in the mising words 21 9 Exercise 1. Fill in the missing words 22 9 Exercise 1. Fill in the missing words 23 9 Exercise 1. Write 24 9 Exercise 1. Listen and circle the words you hear 25 9 Exercise 2. Answer the questions 26 10 Exercise 1. Listen and match with the pictures 27 10 Exercise 3. Listen and then write 28 10 Exercise 1. Listen and check the correct box 29 10 Exercise 2. Listen and fill in the change words 31 10 Exercise 1. Listen and match 32 10 Exercise 1. Listen and match 33 10 Exercise 1. Listen and fill in the mising words 34 11 Exercise 2. Listen and fill in the mising words 35 11 Exercise 1. Listen and fill in the mising words 36 11 Exercise 1. Listen and fill in the mising words 37 11 Exercise 1. Listen and fill in the mising words 38 11 Exercise 1. Listen and match 39 11 Exercise 1. Listen and fill in the mising words 40 11 Exercise 1. Listen and fill in the mising words 40 11 Exercise 1. Listen and fill in the mising words 41 Exercise 1. Listen and match 42 Exercise 1. Listen and match 43 Exercise 1. Listen and match 44 Exercise 1. Listen and match 45 Exercise 1. Listen and match 46 Exercise 1. Listen and match 47 Exercise 1. Listen and match 48 Exercise 1. Listen and match 49 Exercise 1. Listen and match	18	ise 1. Listen	9	xercise 1. Listen and practice
ing words 21 9 Exercise 1. Fill in the missing words 22 9 Exercise 1. Fill in the missing words 23 9 Exercise 1. Write 24 9 Exercise 1. Listen and circle the words you hear 25 9 Exercise 2. Answer the questions 26 10 Exercise 1. Listen and match with the pictures 27 10 Exercise 3. Listen and then write 28 10 Exercise 1. Listen and check the correct box 29 10 Exercise 2. Listen and fill in the change words 31 10 Exercise 1. Listen and fill in the missing words 31 10 Exercise 1. Listen and match 32 10 Exercise 1. Listen and match 33 10 Exercise 2. Listen and fill in the missing words 34 11 Exercise 1. Listen and fill in the missing words 35 11 Exercise 1. Listen and draw 36 11 Exercise 1. Listen and match 37 11 Exercise 1. Listen and match 38 11 Exercise 1. Listen and fill in the missing words 39 11 Exercise 1. Listen and fill in the missing words 40 11 Exercise 1. Listen and fill in the missing words 40 11 Exercise 1. Listen and fill in the missing words 41 Exercise 1. Listen and fill in the missing words 42 Exercise 1. Listen and match 43 Exercise 1. Listen and fill in the missing letters 44 11 Exercise 1. Listen and match 45 Exercise 1. Listen and match 46 Exercise 1. Listen and match 47 Exercise 1. Listen and match 48 Exercise 1. Listen and match	19	ise 2. Listen	9	xercise 2. Listen and write
22 9 Exercise 1. Fill in the missing words 23 9 Exercise 1. Write 24 9 Exercise 1. Listen and circle the words you hear 25 9 Exercise 2. Answer the questions 26 10 Exercise 3. Listen and match with the pictures 27 10 Exercise 3. Listen and then write 28 10 Exercise 1. Listen and check the correct box 29 10 Exercise 2. Listen and fill in the chain of the pictures 30 10 Exercise 1. Listen and fill in the missing words 31 10 Exercise 1. Listen and match 32 10 Exercise 1. Listen and match 33 10 Exercise 2. Listen and fill in the missing words 34 11 Exercise 2. Listen and fill in the missing words 35 11 Exercise 1. Listen and draw 36 11 Exercise 1. Listen and match 37 11 Exercise 1. Listen and match 38 11 Exercise 1. Listen and fill in the missing words 40 11 Exercise 1. Listen and fill in the missing words 40 11 Exercise 1. Listen and fill in the missing words 41 Exercise 1. Listen and fill in the missing words 42 Exercise 1. Listen and match 43 Exercise 1. Listen and match 44 Exercise 1. Listen and match 45 Exercise 1. Listen and match 46 Exercise 1. Listen and match 47 Exercise 1. Listen and match 48 Exercise 1. Listen and match 49 Exercise 1. Listen and match	20		9	xercise 1. Listen and fill in the miss- ng words
23 9 Exercise 1. Write 24 9 Exercise 1. Listen and circle the words you hear 25 9 Exercise 2. Answer the questions 26 10 Exercise 3. Listen and match with the pictures 27 10 Exercise 3. Listen and then write 28 10 Exercise 1. Listen and check the correct box 29 10 Exercise 2. Listen and fill in the change of the correct box 30 10 Exercise 1. Listen and match 31 10 Exercise 1. Listen and match 32 10 Exercise 1. Listen and match 33 10 Exercise 2. Listen and fill in the missing words 34 11 Exercise 2. Listen and fill in the missing words 35 11 Exercise 1. Listen and draw 36 11 Exercise 1. Listen and match 37 11 Exercise 1. Listen and fill in the missing words 38 11 Exercise 1. Listen and fill in the missing words 40 11 Exercise 1. Listen and fill in the missing words 40 11 Exercise 1. Listen and fill in the missing words 41 Exercise 1. Listen and fill in the missing words 42 Exercise 1. Listen and match 43 Exercise 1. Listen and match 44 Exercise 1. Listen and match 45 Exercise 1. Listen and match 46 Exercise 1. Listen and match 47 Exercise 1. Listen and match 48 Exercise 1. Listen and match	21	ise 1. Fill in	9	xercise 1. Fill in the missing words
24 9 Exercise 1. Listen and circle the words you hear 25 9 Exercise 2. Answer the questions 26 10 Exercise 1. Listen and match with the pictures 27 10 Exercise 3. Listen and then write 28 10 Exercise 1. Listen and check the correct box 29 10 Exercise 2. Listen and fill in the chain of the pictures 30 10 Exercise 1. Listen and fill in the missing words 31 10 Exercise 1. Listen and match 32 10 Exercise 2. Listen and match 33 10 Exercise 2. Listen and fill in the missing words 34 11 Exercise 2. Listen and fill in the missing words 35 11 Exercise 1. Listen and draw 36 11 Exercise 1. Listen and match 37 11 Exercise 1. Listen and match 38 11 Exercise 1. Listen and fill in the missing words 38 11 Exercise 1. Listen and fill in the missing words 40 11 Exercise 1. Listen and fill in the missing words 40 11 Exercise 1. Listen and fill in the missing words 41 Exercise 1. Listen and match 42 Exercise 1. Listen and match 43 12 Exercise 1. Listen and practice	22	ise 1. Fill in	9	xercise 1. Fill in the missing words
words you hear 25 9 Exercise 2. Answer the questions 26 10 Exercise 1. Listen and match with the pictures 27 10 Exercise 3. Listen and then write 28 10 Exercise 1. Listen and check the correct box 29 10 Exercise 2. Listen and fill in the change words 31 10 Exercise 1. Listen and match 32 10 Exercise 1. Listen and match 33 10 Exercise 1. Listen and match 34 11 Exercise 2. Listen and fill in the missing words 34 11 Exercise 1. Listen and fill in the missing words 35 11 Exercise 1. Listen and fill in the missing words 36 11 Exercise 1. Listen and draw 36 11 Exercise 1. Listen and match 37 11 Exercise 1. Listen and match 38 11 Exercise 1. Listen and fill in the missing words 40 11 Exercise 1. Listen and fill in the missing words 40 11 Exercise 1. Listen and fill in the missing words 41 Exercise 1. Listen and match 42 Exercise 1. Listen and match 43 12 Exercise 1. Listen and practice	23	ise 1. Write	9	xercise 1. Write
26 10 Exercise 1. Listen and match with the pictures 27 10 Exercise 3. Listen and then write 28 10 Exercise 1. Listen and check the correct box 29 10 Exercise 2. Listen and fill in the change of the correct box 30 10 Exercise 1. Listen and fill in the missing words 31 10 Exercise 1. Listen and match 32 10 Exercise 1. Listen and match 33 10 Exercise 2. Listen and fill in the missing words 34 11 Exercise 1. Listen and fill in the missing words 35 11 Exercise 1. Listen and draw 36 11 Exercise 1. Listen and match 37 11 Exercise 1. Listen and match 38 11 Exercise 1. Listen and fill in the missing words 38 11 Exercise 1. Listen and fill in the missing words 40 11 Exercise 1. Listen and fill in the missing words 41 Exercise 1. Listen and fill in the missing words 42 Exercise 1. Listen and match 43 Exercise 1. Listen and match 44 Exercise 1. Listen and match	24		9	
the pictures 27 10 Exercise 3. Listen and then write 28 10 Exercise 1. Listen and check the correct box 29 10 Exercise 2. Listen and fill in the character of the correct box 30 10 Exercise 1. Listen and fill in the missing words 31 10 Exercise 1. Listen and match 32 10 Exercise 1. Listen and match 33 10 Exercise 2. Listen and fill in the missing words 34 11 Exercise 2. Listen and fill in the missing words 35 11 Exercise 1. Listen and draw 36 11 Exercise 1. Listen and match 37 11 Exercise 1. Listen and fill in the missing words 38 11 Exercise 1. Listen and fill in the missing words 40 11 Exercise 1. Listen and fill in the missing words 40 11 Exercise 1. Listen and fill in the missing letters 41 11 Exercise 1. Listen and match 42 12 Exercise 1. Listen and practice 43 12 Exercise 1. Listen and practice	25	ise 2. Answe	9	xercise 2. Answer the questions
28 10 Exercise 1. Listen and check the correct box 29 10 Exercise 2. Listen and fill in the character of the correct box 30 10 Exercise 1. Listen and fill in the missing words 31 10 Exercise 1. Listen and match 32 10 Exercise 1. Listen and match 33 10 Exercise 2. Listen and fill in the missing words 34 11 Exercise 1. Listen and fill in the missing words 35 11 Exercise 1. Listen and draw 36 11 Exercise 1. Listen and match 37 11 Exercise 1. Listen and fill in the missing words 38 11 Exercise 1. Listen and practice 39 11 Exercise 2. Listen and fill in the missing words 40 11 Exercise 1. Listen and fill in the missing letters 41 11 Exercise 1. Listen and match 42 Exercise 1. Listen and match 43 12 Exercise 1. Listen and practice	26		10	
correct box 29 10 Exercise 2. Listen and fill in the char and sing words 31 10 Exercise 1. Listen and match 32 10 Exercise 1. Listen and match 33 10 Exercise 2. Listen and match 34 11 Exercise 2. Listen and fill in the mising words 35 11 Exercise 1. Listen and fill in the mising words 36 11 Exercise 1. Listen and draw 36 11 Exercise 1. Listen and match 37 11 Exercise 1. Listen and match 38 11 Exercise 1. Listen and fill in the mising words 38 11 Exercise 1. Listen and practice 39 11 Exercise 2. Listen and fill in the mising words 40 11 Exercise 1. Listen and fill in the mising letters 41 11 Exercise 1. Listen and match 42 12 Exercise 1. Listen and practice 43 12 Exercise 1. Listen and practice	27	ise 3. Listen	10	xercise 3. Listen and then write
30 10 Exercise 1. Listen and fill in the mising words 31 10 Exercise 1. Listen and match 32 10 Exercise 1. Listen and match 33 10 Exercise 2. Listen and fill in the mising words 34 11 Exercise 1. Listen and fill in the mising words 35 11 Exercise 1. Listen and draw 36 11 Exercise 1. Listen and match 37 11 Exercise 1. Listen and match 38 11 Exercise 1. Listen and fill in the mising words 38 11 Exercise 1. Listen and practice 39 11 Exercise 2. Listen and fill in the mising words 40 11 Exercise 1. Listen and fill in the mising letters 41 11 Exercise 1. Listen and match 42 12 Exercise 1. Listen and practice 43 12 Exercise 1. Listen and practice	28		10	
ing words 31 10 Exercise 1. Listen and match 32 10 Exercise 1. Listen and match 33 10 Exercise 2. Listen and fill in the mis ing words 34 11 Exercise 1. Listen and fill in the mis ing words 35 11 Exercise 1. Listen and draw 36 11 Exercise 1. Listen and match 37 11 Exercise 1. Listen and match 38 11 Exercise 1. Listen and practice 39 11 Exercise 1. Listen and fill in the mis ing words 40 11 Exercise 2. Listen and fill in the mis ing words 40 11 Exercise 1. Listen and fill in the mis ing letters 41 11 Exercise 1. Listen and match 42 12 Exercise 1. Listen and practice 43 12 Exercise 1. Listen and practice	29	ise 2. Listen	10	xercise 2. Listen and fill in the chart
32 10 Exercise 1. Listen and match 33 10 Exercise 2. Listen and fill in the mis ing words 34 11 Exercise 1. Listen and fill in the mis ing words 35 11 Exercise 1. Listen and draw 36 11 Exercise 1. Listen and match 37 11 Exercise 1. Listen and fill in the mis ing words 38 11 Exercise 1. Listen and practice 39 11 Exercise 1. Listen and fill in the mis ing words 40 11 Exercise 2. Listen and fill in the mis ing letters 41 11 Exercise 1. Listen and match 42 12 Exercise 1. Listen and practice 43 12 Exercise 1. Listen and practice	30		10	xercise 1. Listen and fill in the miss- ng words
33 10 Exercise 2. Listen and fill in the mis ing words 34 11 Exercise 1. Listen and fill in the mis ing words 35 11 Exercise 1. Listen and draw 36 11 Exercise 1. Listen and match 37 11 Exercise 1. Listen and fill in the mis ing words 38 11 Exercise 1. Listen and practice 39 11 Exercise 2. Listen and fill in the mis ing words 40 11 Exercise 1. Listen and fill in the mis ing letters 41 11 Exercise 1. Listen and match 42 12 Exercise 1. Listen and practice 43 12 Exercise 1. Listen and practice	31	ise 1. Listen	10	xercise 1. Listen and match
ing words 34 11 Exercise 1. Listen and fill in the mising words 35 11 Exercise 1. Listen and draw 36 11 Exercise 1. Listen and match 37 11 Exercise 1. Listen and fill in the mising words 38 11 Exercise 1. Listen and practice 39 11 Exercise 2. Listen and fill in the mising words 40 11 Exercise 1. Listen and fill in the mising letters 41 11 Exercise 1. Listen and match 42 12 Exercise 1. Listen and practice 43 12 Exercise 1. Listen and practice	32	ise 1. Listen	10	xercise 1. Listen and match
ing words 35 11 Exercise 1. Listen and draw 36 11 Exercise 1. Listen and match 37 11 Exercise 1. Listen and fill in the mis ing words 38 11 Exercise 1. Listen and practice 39 11 Exercise 2. Listen and fill in the mis ing words 40 11 Exercise 1. Listen and fill in the mis ing letters 41 11 Exercise 1. Listen and match 42 12 Exercise 1. Listen and practice 43 12 Exercise 1. Listen and practice	33		10	xercise 2. Listen and fill in the miss- ng words
36 11 Exercise 1. Listen and match 37 11 Exercise 1. Listen and fill in the mis ing words 38 11 Exercise 1. Listen and practice 39 11 Exercise 2. Listen and fill in the mis ing words 40 11 Exercise 1. Listen and fill in the mis ing letters 41 11 Exercise 1. Listen and match 42 12 Exercise 1. Listen and practice 43 12 Exercise 1. Listen and practice	34		11	xercise 1. Listen and fill in the miss- ng words
37 11 Exercise 1. Listen and fill in the mis ing words 38 11 Exercise 1. Listen and practice 39 11 Exercise 2. Listen and fill in the mis ing words 40 11 Exercise 1. Listen and fill in the mis ing letters 41 11 Exercise 1. Listen and match 42 12 Exercise 1. Listen and practice 43 12 Exercise 1. Listen and practice	35	ise 1. Listen	11	xercise 1. Listen and draw
ing words 38	36	ise 1. Listen	11	xercise 1. Listen and match
39 11 Exercise 2. Listen and fill in the mis ing words 40 11 Exercise 1. Listen and fill in the mis ing letters 41 11 Exercise 1. Listen and match 42 12 Exercise 1. Listen and practice 43 12 Exercise 1. Listen and practice			11	xercise 1. Listen and fill in the miss- ng words
ing words 40 11 Exercise 1. Listen and fill in the mis ing letters 41 11 Exercise 1. Listen and match 42 12 Exercise 1. Listen and practice 43 12 Exercise 1. Listen and practice			11	
ing letters 41 11 Exercise 1. Listen and match 42 12 Exercise 1. Listen and practice 43 12 Exercise 1. Listen and practice	39	1	11	
42 12 Exercise 1. Listen and practice 43 12 Exercise 1. Listen and practice	40		11	xercise 1. Listen and fill in the miss- ng letters
43 12 Exercise 1. Listen and practice	41		11	
	42		12	
44 12 Exercise 1. Listen and match with	-			
the pictures	44	ictures	12	he pictures
45 12 Exercise 1. Listen and draw lines				
46 12 Exercise 1. Listen and fill in the mis ing words	46		12	xercise 1. Listen and fill in the miss- ng words
47 12 Exercise 1. Answer the questions	47	ise 1. Answe	12	xercise 1. Answer the questions
48 12 Exercise 1. Listen, find, and circle	48		12	
49 12 Exercise 1. Listen and read	49	ise 1. Listen	12	xercise 1. Listen and read



7/6 في نهاية العام سيكون الطلاب قادرين على:

الحد الأدنى		By the end of the year students will be able to:	لرمز	
×		Recognise and produce the consonant sound for <i>ph</i> as in " pho to", gh as in "lau gh ".		
×		Recognise and differentiate between the sounds of the <i>s</i> or <i>es</i> endings of third person singular Present Simple, as in "walks", as in "reads" and as in "teaches".	2/7/	
×	•	Recognise and produce long vowels: ea as in "teacher", ee as in "tree", i_e as in "rice", ie as in "pie", ay as in "play", ai as in "train".	3/7/	
×		Recognise and produce some English digraphs: <i>oa</i> as in "goat" and <i>ow</i> as in "yellow", <i>ou</i> as in "mouth" and <i>ow</i> as in "brown", <i>ow</i> as in "window" and <i>ow</i> as in "town", <i>ere</i> as in "where", <i>air</i> as in "hair" and <i>ear</i> as in "wear".	4/7/	
×		Recognise and produce some English digraphs: <i>oi</i> as in "oil" and <i>oy</i> as in "toy".	5/7/	
×		Recognise and produce long vowels and the schwa sound as in "car", as in forty", as in "brother".	6/7/	
×	-	Recognise and produce long vowels: <i>u</i> as in "huge" and <i>ue</i> as in "barbecue", <i>ur</i> as in "purse" and <i>ir</i> as in "bird". Recognise and produce consonant endings: <i>nk</i> as in "bank", <i>ng</i> as in "spring", <i>ck</i> as in "clock", <i>nd</i> as in "sand", <i>nt</i> as in "tent".	7/7/ 8/7/	
		Recognise and produce the consonant blends: sk as in "skate", sq as in "square" and sc as in "scarf".	9/7/	
×	-	Recognise the silent gh as in "night" and the silent k as in "knee".	10/7	
×	Speaking	Ask questions using What, Who, Where, Why, Whose. Identify countable and uncountable nouns (some - any) and ask and answer about quantity using <i>How much</i> and <i>How many</i> .	11/7 12/7	
×	and Spea	Identify and talk about family and friends using the verb to be (Affirmative, Negative, Questions, Short Answers), the verb to have and possessive adjectives, can/can't	13/7	
×	ing 8	Tell the time (o' clock, half past, a quarter to, a quarter past).	14/7	
×	Listening	Talk about everyday activities using the Present Simple (Affirmative – Questions – Short answers – Negative) and adverbs of frequency (always, sometimes, never).	15/7	
×		Talk about occupations.	16/7	
×		Talk about activities happening at the moment of speaking using the Present Progressive (Affirmative – Negative – Questions – Short answers).	17/	
×		Talk about sports and household chores.	18/	
×	ļ	Describe location (on, in, under, next to, between, opposite, in front of, behind).	19/	
×	-	Talk about possession using possessive pronouns (mine, yours, his, hers), Whose and the Possessive Case ('s).	20/	
×	ŀ	Talk about different items in a house using There is / There are.	21/	
×	ŀ	Identify and talk about food. Order at a restaurant using I'd like.	23/	
	ŀ	Give directions.	24/	
×	ŀ	Talk about rules using the imperative.	25/	
	ŀ	Use subject and object personal pronouns (I, you, he, etc. / me, you, him, etc.).	26/	
×	ľ	Identify places in a town using the Past Simple of the verb to be.	27/	
×		Talk about the different times of the day (in the afternoon, in the evening).	28/	
		Use prepositions of time (in, on, before, at, after).	29/	
×		Talk about the past and describe past experiences using the Past Simple of the verb to be and There was / There were / There wasn't / There weren't.	30/	
	_	Talk about past activities and events (Past Simple of regular and irregular verbs).	31/	
	-	Make comparisons, e.g. people, animals, using the comparative and superlative form. Talk about future plans using <i>going to</i> .	32/	
		Use conjunctions (because, and, but).	34/	
		Use intensifiers (so, very).	35/	
×		Follow a simple text while listening to the audio recording.	36/	
		Understand the main idea and/or basic information in short monologues or dialogues.	37/	
×		Read and count cardinal numbers to1000.	38/	
×		Read and comprehend simple sentences and simple texts.	39/	
×	ding	Read simple illustrated stories.	40/	
×	Reading	Recognise basic rules of punctuation.	41/	
		Understand the main idea and specific information in short simple texts.	42/	
		Associate verbal with visual information.	43/	
×		Apply basic rules of punctuation (e.g. use capital letters, full stops, question marks, exclamation marks).	44/	
×	br.	Write short simple words/phrases to complete a paragraph.	45/	
×	Writing	Write simple sentences to convey personal information. Write short answers to simple questions	46/	
×	≥	Write short answers to simple questions. Use the definite and indefinite article (a/an/the)	47/	
• 🕶 💆		Use the definite and indefinite article (a/an/the). Link ideas with and, then.	48/	



<mark>كيل حتاا قاازم</mark> Ministry of Education 2022 - 1444

WC3_2022_COMBO.indb 135 4/4/22 6:47 PM





We Can! Workbook 3

We Can! Copyright © 2009 by McGraw-Hill Education

Adaptation Copyright © 2023 by McGraw-Hill Education (UK) Limited

Published by arrangement with McGraw Hill LLC

ALL RIGHTS RESERVED. NO PART OF THIS BOOK MAY BE REPRODUCED OR TRANSMITTED IN ANY FORM OR BY ANY MEANS, ELECTRONIC OR MECHANICAL, INCLUDING PHOTOCOPYING, RECORDING OR BY INFORMATION STORAGE AND RETRIEVAL SYSTEMS, WITHOUT PERMISSION IN WRITING FROM MCGRAW HILL.

ISBN: 9781398928206

Series consultant: Mayumi Tabuchi

Project manager: Judy MacDonald. Development editor: Steve Longworth, Editor: Anne Tseng

Production manager: Alfonso Reyes, **Designers:** Peter Shaw and Kate Vandestadt

© 2023. Exclusive rights by McGraw-Hill Education (UK) Limited for manufacture and export. This book cannot be re-exported from the country to which it is sold by McGraw-Hill Education (UK) Limited.

Photo Credits

WB: 141 (tr) @Ali Alawartani/Shutterstock; 143 (tr) @Ken Karp/McGraw-Hill Education, (cr) @Tetra Images/Alamy Stock Photo; 145 (2) @Tatweer Co. for Educational Services; **147** (1)©Eric Isselee/Shutterstock, (2)©Andrea Izzotti/Shutterstock, (3)©Eric Isselee/Shutterstock, (4)©Monika Wieland Shields/Shutterstock, (5)©U.S. Fish & Wildlife Service/Joel Garlich-Miller, (6)©Andrea Izzotti/Shutterstock, (7)©Corbis/Alamy Stock Photo, (8)©Pixtal/age fotostock; 150 (1)©lan Cartwright/Getty Images, (2)©Comstock/Getty Images, (3)©Kevin Schafer/Alamy Stock Photo, (4)© Rafael Ben-Ari/Alamy Stock Photo, (5)©Rich Carey/Shutterstock, (6)©Richard Carey/Alamy Stock Photo; 155 (t)©NotarYES/Shutterstock, (c)© Image Source, all rights reserved.; 156 (t)©FStop Images GmbH/Shutterstock, (2)@Mikael Damkier/Shutterstock, (3)©Purestock/SuperStock, (4)©Pirita/ Shutterstock, (5)©Salienko Evgenii/Shutterstock, (6)©DreamPictures/Jensen Walker/Blend Images LLC, (7)©Joggie Botma/Alamy Stock Photo, (8)©sergemi/Shutterstock, (9)©svetlanasf/123RF, (10)©Ververidis Vasilis/Shutterstock; 158 (2)©Tatweer Co. for Educational Services 159 (1) clindex Stock Imagery/Alamy, (2) clconotec/Glow Images, (3) cestherpoon/123RF, (4) Lew Robertson/Flame/Corbis/Getty Images; 161 (tl)@McGraw-Hill Education; 163 (tr)@Pixel-Shot/Shutterstock, (cr)@timquo/Shutterstock, 178 (br)@Corbis/Alamy Stock Photo, (l)@LAMB/Alamy Stock Photo, (2)@Talvi/Shutterstock, (3)@Jupiterimages/Media Bakery, (4)@jamesteohart/Shutterstock, (6)@Winston Link/Alamy Stock Photo, (7) Science Photo Library/Alamy Stock Photo, (8) Marco Food/Shutterstock, (9) Photo Alto sas/Alamy Stock Photo, (10) Pixtal/age fotostock, (11)©Brain light/Alamy, (12)©NAN/Alamy Stock Photo; 182 (1)©Fotoinfot/Shutterstock, (2)©Image Source/Jon Feingersh Photo, (3)©Tatweer Co. for Educational Services, (4) ©Con Tanasiuk/Getty Images, (5) ©Carlos Santa Maria/carlosphotos/123RF; 184 (1) ©Ebtikar/Shutterstock, (2) ©Tatweer Co. for Educational Services, (3)©Ahmad Insan/Shutterstock, (4)©Tatweer Co. for Educational Services; 190 (I-r, t-b)©Tatweer Co. for Educational Services, (2) Master (305/Shutterstock, (3) Ken Karp/McGraw-Hill Education, (5) Hi Brow Arabia/Alamy Stock Photo, (6) Romrodphoto/Shutterstock, (7) Kuznetsov Alexey/Shutterstock, (8) Krsmanovic/Shutterstock, (1-r, 1-b) De Visu/Shutterstock, (2) Crystal Eye Studio/Shutterstock, (3)©prykhodov/123RF, (4)©wandee007/123RF, (5)©Sergey Novikov/Shutterstock, (6)©William Berry/Shutterstock; **199** (t-b)©Kutlayev Dmitry/Shutterstock, (2)©Jon Schulte/Shutterstock, (3)©Zhax/Shutterstock, (4)©Thitiwat.Day/Shutterstock; **201** (1)©Tatweer Co. for Educational Services, (2)©Kletr/Shutterstock, (4)©Zurljeta/Shutterstock; **202** (cr)©lan Cramman/Shutterstock; **209** (l-r)©Chalintra.B/Shutterstock; **209** terstock, (2)@Mega Pixel/Shutterstock, (3)@Jukov studio/Shutterstock, (4)@Alex Kh/Shutterstock, (5)@Maffi/Shutterstock; 216 (1)@BestPhoto-Plus/Shutterstock, (2)@maxim ibragimov/Shutterstock, (3)@Val.iza/Shutterstock, (4)@Africa Studio/Shutterstock, (2)@maxim ibragimov/Shutterstock, (3)@blue-sea.cz/Shutterstock, (4)@bestfotostudio/123RF, (5)@lulia Syrotina/Shutterstock; 21 (1-r, c). t-b)©sommai damrongpanich/Shutterstock, (2)©LightField Studios/Shutterstock, (3)©VIVIAN NG/Shutterstock, (4)©George Rudy/Shutterstock, (5)©Calin Stan/Shutterstock, (6)©Bildagentur Zoonar GmbH/Shutterstock; 222 (r)©Ivonne Wierink/Shutterstock; 225 (I-r, t-b)©Daniel_Santos/ Shutterstock, (2)@stuar/Shutterstock, (3)@Volodymyr Burdiak/Shutterstock, (4)@Sofiaworld/Shutterstock, (5)@Aha-Soft/Shutterstock, (6)@Eric Isselee/Shutterstock, (7)@Laborant/Shutterstock, (8)@Amith Nag/Shutterstock; **226** (Add placement by hand)@NCortinhal/Shutterstock, (1)©veronchick_84/Shutterstock, (2)©Standard Studio/Shutterstock, (3)©VECTORWORKS_ENTERPRISE/Shutterstock, (4)©Arcady/Shutterstock, (5)©Top Vector Studio/Shutterstock, (6)©Walther S/Shutterstock, (7)©Designer things/Shutterstock, (8)©AveNa/Shutterstock, (9)©Paul Brennan/ Shutterstock, (10)©astudio/Shutterstock, (11)©Patricia Marroquin/Shutterstock, (12)©Scott Latham/Shutterstock, (13)©Kavee Vivii/Shutterstock, (14)©Rob Wilson/Shutterstock, (15)©Ken Wolter/Shutterstock; 227 (t-b)©TEA OOR/Shutterstock, (2)©Tero Hakala/Shutterstock, (3)©Artur Didyk/ Shutterstock; **229** (1)©Tunde Gaspar/Shutterstock, (2)©MikeDotta/Shutterstock, (3)©alsanger abdullah H/Shutterstock, (4)©Nesrudheen Matathoor/Shutterstock, (5)@Zhukov Oleg/Shutterstock, (6)@geogif/Shutterstock; 231 (cr)@Digital Archive Japan/Alamy Stock Photo; 234 (tr)@Crystal Eye Studio/Shutterstock.



<u> நட்டப் way</u> Jyamheducation.com

Ministry of Education 2022 – 1444